Shrem Financial Private Limited



(Investment Manager to Shrem InvIT)

May 08, 2023

The Listing Department,

National Stock Exchange of India Limited

Exchange Plaza, C-1, Block G,

Bandra Kurla Complex, Bandra (E),

Mumbai – 400 051

Ref: Scrip Name: SHREMINVIT

Sub: Outcome of the Audit Committee Meeting, INRBC Committee Meeting, Stakeholders Committee and Board Meeting of Shrem Financial Private Limited in the capacity of as Investment Manager of Shrem InvIT.

Dear Sir/Madam,

With reference to our intimation letter dated May 06, 2023, regarding the Audit Committee Meeting, INRBC Committee Meeting, Stakeholders Relationship Committee Meeting and Board Meeting of Shrem Financial Private Limited in the capacity of as Investment Manager of Shrem InvIT.

This is to inform you that the Audit Committee Meeting, INRBC Committee Meeting, Stakeholders Relationship Committee Meeting and Board Meeting of Shrem Financial Private Limited in the capacity of as Investment Manager of Shrem InvIT held today i.e. May 08,2023, wherein the Board *inter-alia* reviewed and considered other operational matters and approved the following price sensitive matters:

- 1. Standalone and consolidated Financial Results of Shrem InvIT for the Quarter ended March 31, 2023.
- 2. Audited standalone and consolidated Financial Statements of Shrem InvIT for the financial year ended March 31, 2023, along with the Auditor Report and Annual Report.
- 3. Declared 7th Distribution, aggregate of Rs. 2.700 per Unit. The distribution consists of Rs. 1.1194 per Unit as Dividend, Rs.0.2493 per Unit as Interest and Rs. 1.3313 per Unit as Return of Capital, subject to applicable taxes, if any.

Please note that May 13, 2023 has been fixed as the Record date for the purpose of Payment of this Distribution and it will be paid to the Unitholders as per InvIT Regulation, 2014 on or before May 27, 2023.

- 4. Annual Financial Statements for financial year ended March 31, 2023, of the Shrem Financial Private Limited and recommend to Shareholders for adoption in their ensuing Annual General Meeting.
- 5. Enhancement of borrowing limits of Shrem InvIT to raise debt through term loans, non-convertible debentures and/or any other mode as may be permitted under the InvIT Regulations and any other relevant applicable law.

Ph: +91 22 42285500/55 Email: infrateam@shrem.in/complianceteam@shrem.in Website: www.shreminvit.com

Shrem Financial Private Limited



(Investment Manager to Shrem InvIT)

- 6. To explore the possibilities to raise the fund by way of issuance of Non-Convertible Debt Securities or Debentures of Shrem InvIT, up to INR 1000 Crores (Rupees One Thousand Crores Only).
- 7. Considered postal ballot notice to obtain the approval of unitholders by way of resolution for special business.
- 8. Alteration of main object clause of Memorandum of Association of the Company.
- 9. Take on record elevation of Mr. S.L Kothari from Compliance Officer to Director-Finance, Risk & Compliance (designate) of the Shrem InvIT.
- 10. Appointment of Ms. Ilaa J Udeshi as Company Secretary of Shrem Financial Private Limited (Investment Manager to Shrem InvIT) and Compliance officer of Shrem InvIT.
- 11. Constitution of Risk Management Committee, pursuant to SEBI circular no. SEBI/LAD-NRO/GN/2023/122 dated February 14, 2023.
- 12. Valuation Report for the financial year ended March 31, 2023, as prepared by Mr. S. Sundararaman, Independent Registered Valuer, having IBBI registration number IBBI/RV/06/2018/10238. The Valuation Report is attached herewith.

Pursuant to Regulation 10 of SEBI (InvIT) Regulations, 2014, as amended from time to time read with circulars and guidelines issued thereunder, the NAV of Shrem InvIT as on March 31, 2023 based on the Valuation Report issued by registered valuer is as follows:-

Valuation Approach	Book Value	Fair Value
	(INR Million)	(INR Million)
Total Assets	1,11,201	1,20,128
Total Liablilities	60,984	61,162
Net Assets	50,216	58,965
Nos of units (Million)	556	556
NAV Per Units (INR)	90.30	106.03

The Audit Committee Meeting concluded at 01:35 p.m.

The Investment Nomination, Remuneration & Borrowing Committee Meeting concluded at 01:51 p.m.

The Stakeholders Relationship Committee Meeting concluded at 01:57 p.m.

The Board Meeting was concluded at 02:25 p.m.

Please note that the trading window for dealing in units of the InvIT is already closed as per our intimation dated March 31, 2023, and will remain closed till 48 hours after the dissemination of financial results for the quarter ended and financial year ended March 31, 2023 to the Stock Exchange.



Shrem Financial Private Limited

(Investment Manager to Shrem InvIT)

You are requested to take the same on record and oblige.

Thanking you

Yours faithfully, For Shrem Financial Private Limited (Investment Manager to Shrem InvIT)

Nikhil Pareek Director DIN: 07083015

Ph: +91 22 42285500/55 **Email:** <u>infrateam@shrem.in/complianceteam@shrem.in</u> Website: www.shreminvit.com



2nd Floor, Kapur House, Paranjape B Scheme Road No.1, Vile Parle (E), Mumbai 400057 T: 91 22 2663 3500 www.mmchitale.com

Independent Auditor's Report on quarterly and year to date audited Standalone Financial result of the Trust Pursuant to the Regulation 23 of the SEBI (Infrastructure Investment Trusts) Regulations, 2014, as amended

To

The Board of Directors of Shrem Financial Private Limited (Investment Manager of Shrem InvIT)

Report on the audit of standalone financial results

Opinion

We have audited the accompanying statement of standalone financial results of Shrem InvIT ("InvIT"), consisting of the statement of profit and loss and other comprehensive income, explanatory notes thereto and the additional disclosures as required in paragraph 6 of Annexure A to the SEBI Circular No. CIR/IMD/DF/127/2016 dated 29 November 2016 ("SEBI Circular") for the quarter and year ended March 31, 2023 (the statement of profit and loss and other comprehensive income, explanatory notes and additional disclosures together referred to as "the Statement") attached herewith, being submitted by the InvIT pursuant to the requirements of regulation 23 of the Securities and Exchange Board of India (Infrastructure Investment Trusts) Regulations, 2014 as amended ("SEBI Regulations"), read with the SEBI Circular.

In our opinion and to the best of our information and according to the explanations given to us.

- (a) the aforesaid standalone financial results give the information required by the Securities and Exchange Board of India (Infrastructure Investment Trusts) Regulations, 2014 as amended from time to time including any guidelines and circulars issued thereunder (together referred to as the "SEBI InvIT Regulations") in the manner so required.
- (b) give a true and fair view in conformity with the applicable Indian Accounting Standards as defined in rule 2(1)(a) of the Companies (Indian Accounting Standards) Rules, 2015, as amended ("Ind AS") and other accounting principles generally accepted in India, to the extent not inconsistent with SEBI InvIT Regulations, its loss and other comprehensive income, for the quarter ended 31 March 2023 and its profit and other comprehensive income for the year ended 31 March 2023.

Basis of opinion

We conducted our audit in accordance with the Standards on Auditing (SAs), issued by Institute of chartered Accountants of India. Our responsibilities under those Standards are further described in the 'Auditor's Responsibilities for the Audit of the standalone Financial Results' section of our report. We are independent of the InvIT in accordance with the 'Code of Ethics' issued by the Institute of Chartered Accountants of India together with the ethical requirements that are relevant to our audit of the standalone financial results under the provisions of the InvIT Regulations and we have fulfilled our other ethical responsibilities in accordance these requirements and the Code of Ethics. We believe that the audit evidence we have obtained is sufficient and appropriate to provide a basis for our audit opinion.

In



Management's responsibility for standalone financial results

The Statement has been prepared on the basis of the standalone annual financial statements. Management of Shrem Financial Private Limited ('Investment Manager') is responsible for the preparation and presentation of the standalone financial results that gives a true and fair view of the net profit and other comprehensive income and other financial information of the InvIT in accordance with the requirements of SEBI (Infrastructure Investment Trusts) Regulations, 2014, as amended from time to time ("the InvIT Regulations"); Indian Accounting Standards as defined in Rule 2(1)(a) of the Companies (Indian Accounting Standards) Rules, 2015 (as amended), and other accounting principles generally accepted in India, to the extent not inconsistent with InvIT regulations. This responsibility includes the design, implementation and maintenance of adequate internal financial controls for ensuring the accuracy and completeness of the accounting records, relevant to the preparation and presentation of the Statement that give a true and fair view and are free from material misstatement, whether due to fraud or error.

In preparing the Statement, the Management is responsible for assessing the InvIT's ability to continue as a going concern, disclosing, as applicable, matters related to going concern and using the going concern basis of accounting unless the management either intends to liquidate the InvIT or to cease operations, or has no realistic alternative but to do so.

The Investment Manager is also responsible for overseeing the InvIT's financial reporting process.

Auditor's responsibility for audit of the standalone financial Results

Our objectives are to obtain reasonable assurance about whether the Statement as a whole are free from material misstatement, whether due to fraud or error, and to issue an auditor's report that includes our opinion. Reasonable assurance is a high level of assurance but is not a guarantee that an audit conducted in accordance with Standards on Auditing will always detect a material misstatement when it exists. Misstatements can arise from fraud or error and are considered material if, individually or in the aggregate, they could reasonably be expected to influence the economic decisions of users taken on the basis of the Statement.

As part of an audit in accordance with Standards on Auditing, we exercise professional judgment and maintain professional skepticism throughout the audit. We also:

- Identify and assess the risks of material misstatement of the standalone financial results, whether due to fraud or error, design and perform audit procedures responsive to those risks, and obtain audit evidence that is sufficient and appropriate to provide a basis for our opinion. The risk of not detecting a material misstatement resulting from fraud is higher than for one resulting from error, as fraud may involve collusion, forgery, intentional omissions, misrepresentations or the override of internal control.
- Obtain an understanding of internal control relevant to the audit in order to design audit
 procedures that are appropriate in the circumstances, but not for the purpose of expressing
 an opinion on the effectiveness of the InvIT's internal controls.
- Evaluate the appropriateness of accounting policies used and the reasonableness of accounting estimates and related disclosures made by the Management of the Investment Manager



- Conclude on the appropriateness of the Management's use of the going concern basis of accounting and, based on the audit evidence obtained, whether a material uncertainty exists related to events or conditions that may cast significant doubt on the InvIT's ability to continue as a going concern. If we conclude that a material uncertainty exists, we are required to draw attention in our auditor's report to the related disclosures in the standalone financial results or, if such disclosures are inadequate, to modify our opinion. Our conclusions are based on the audit evidence obtained up to the date of our auditor's report. However, future events or conditions may cause the InvIT to cease to continue as a going concern.
- Evaluate the overall presentation, structure and content of the Statement, including the
 disclosures, and whether the Statement represent the underlying transactions and events in a
 manner that achieves fair presentation.
- Obtain sufficient appropriate audit evidence regarding the Standalone Financial Results of the InvIT and to express and opinion on the Standalone Financial Results.

We communicate with those charged with governance regarding, among other matters, the planned scope and timing of the audit and significant audit findings, including any significant deficiencies in internal control that we identify during our audit.

We also provide those charged with governance with a statement that we have complied with relevant ethical requirements regarding independence, and to communicate with them all relationships and other matters that may reasonably be thought to bear on our independence, and where applicable, related safeguards

Other matter

The Statement includes the standalone financial results for the quarter ended March 31,2023 being the balancing figures between the audited figures in respect of the full financial year ended March 31, 2023 and the published unaudited year-to-date figures up to December 31, 2022, being the date of the end of the 3rd quarter of the current financial year, which were subject to limited review as required under Regulation 23 of the SEBI (Infrastructure Investment Trusts) Regulations, 2014 as amended from time to time read with SEBI Circular No. CIRIIMDIDF/127/2016 dated November 29, 2016.

For Mukund M. Chitale & Co Chartered Accountants Firm Reg. No. 106655W

(S.M. Chitale) Partner

M. No. 111383

UDIN: 23111383BGTWGC3231

Place: Mumbai Date: May 8, 2023

SHREM INVIT

SEBI Registration Number IN /InvIT/20-21/ 0017 STATEMENT OF STANDALONE PROFIT AND LOSS FOR THE QUARTER AND YEAR ENDED 31ST MARCH, 2023

	Particulars	Quarter ended 31st	Quarter ended 31st	Quarter ended 31st	year ended 31st	(Rs.in Lakhs) Year ended
	T di ticulais	March, 2023	December 2022	March, 2022	March, 2023	31st March, 2022
1)	Income	Unaudited Refer (Note 4)	Unaudited	Unaudited Refer (Note 4)	Audited	Audited
,	Revenue from Operations Other income	20,803.99 1,474.69	14,544.73	14,239.57	57,668.33	33,597.23
	Total Income (I)	22,278.68	2,519.06	919.07	6,290.31	5,924.98
II)	Expenses	22,270.00	17,063.79	15,158.64	63,958.64	39,522.21
	Investment Manager Fees Finance costs Impairment in value of investments	359.75 8,797.95	313.15 7,652.85	307.12 5,679.80	1,247.90 27,619.10	627.33 12,652.87
	Other expenses	18,434.35	2,281.74		32,701.65	
	Total expenses (II)	625.50	48.36	60.50	1,373.06	2,683.82
III)	Profit/(loss)before exceptional items and tax (I-II)	28,217.55	10,296.10	6,047.42	62,941.71	15,964.02
(IV)	Exceptional items	(5,938.87)	6,767.69	9,111.22	1,016.93	23,558.19
(V)	Profit / (loss) before tax (l) - (ll)	(5,938.87)	6,767.69	9,111.22	1,016.93	23,558.19
(VI)	Tax expenses (a) Current tax (b) Deferred tax (credit)/charge				-	23,336.19
VII)	Profit /Loss for the year / period after tax (V - VI)	(5,938.87)	6,767.69	9,111.22	1,016.93	22 550 40
/III) IX)	Profit/(loss) from discontinued operations Tax expenses of discontinued operations			5,11112	-	23,558.19
(X)	Profit/(loss) from discontinued operations (after tax) (VIII-IX)				•	
XI)	Profit/(loss) for the year XI= (VII+X)	(5,938.87)	6,767.69	9,111.22	404000	
(XII)	Other Comprehensive Income A (i) Items that will not be reclassified to profit or loss (ii) Income tax relating to items that will not be reclassified to	-	-	9,111.22	1,016.93	23,558.19
	profit or loss	-	8	-	13	
	B (i) Items that will be reclassified to profit or loss (ii) Income tax relating to items that will be reclassified to profit or loss	.0	*	+		4)
XIII)	Total Comprehensive Income (XI + XII)	(5,938.87)	6,767.69	9,111.22	1.016.00	
(IV)	Earnings per unit (Issue Price per Unit is Rs. 100)#	,,,,,,,,,,,,,,,,,,,,,,,,,,,,,,,,,,,,,,,	5,7 57.05	3,111.22	1,016.93	23,558.19
	(1) Basic (in Rs) (2) Diluted (in Rs) # Earning per unit for the interim period is not annualized.	(1.33) (1.33)	1.65 1.65	2.33 2.33	0.23 0.23	6.03 6.03



SHREM INVIT

SEBI Registration Number IN /InvIT/20-21/0017

Notes to Standalone Financial information for the quarter and year ended 31st March, 2023

- The above audited Standalone Financial Information for the quarter and year ended 31st March, 2023 has been reviewed and approved by the audit committee and Board of Directors of Shrem Financial Pvt Ltd (Investment Manager of Shrem InvIT) at its meeting held on 8th May 2023.
- 2. The statutory auditors of the InvIT have carried out the audit of the Standalone financial information.
- 3. The Audited Standalone Financial Information comprises of Standalone Statement of profit and loss, explanatory notes thereto and the additional disclosures as required in paragraph 6 of Annexure A to the SEBI Circular no. CIR/IMD/DF/127/2016 dated 29th November 2016 ('SEBI Circular') for the quarter and year ended 31st March, 2023 being submitted by the Business Trust pursuant to the requirements of Regulation 23 of the SEBI (Infrastructure Investment Trusts) Regulations 2014, as amended from time to time read with SEBI circular.
- 4. The Figures for the last quarter of current year and previous year are the balancing figures between audited figure in respect of full financial year and published year to date figures upto the end of the third quarter of the current and previous financial year which were subject to limited review by the statutory auditor.
- 5. The Board of Directors of the Investment Manager have declared Seventh distribution of Rs. 2.7000 per unit which comprises of Rs. 1.3313 per unit as Return of Capital and Rs. 0.2493 per unit as Interest and Rs. 1.1194 per unit as Dividend in its meeting held on 08th May, 2023.
- 6. Shrem Infraventure Private Limited along with other Two Holding companies being the wholly owned subsidiaries of the Shrem InvIT had applied to the Hon'ble NCLT in the month of March 2022, a Scheme of Capital reduction. As per the Scheme, the shareholding layer of the Intermediary Holding companies was to be removed and the investments in SPVs held by these Intermediary Holding Companies was to be distributed to Shrem InvIT in consideration of the reduction in share capital and the Scheme shall be effective from the date on which certified copy of the order of the NCLT is filed with Registrar of companies (ROC).

The Company has received an approval from NCLT - for Shrem Roadways Private Limited on 14th July 2022 and Shrem Tollways Private Limited on 21st July 2022.

During the quarter ended March 31, 2023, an approval from NCLT has been received for the scheme of capital reduction for Shrem Infraventure Private Limited on 03rd March, 2023 and Order of NCLT is filed with ROC on 21st March 2023.



Revised shareholding of Shrem InvIT into SPV is as under:-

Direct Investment by InvIT in SPVs:-

- 1) Jalpa Devi Tollways Limited
- 2) Suryavanshi Infrastructure Private Limited (MPRDC)
- 3) DBL Bankhlafata Dogawa Tollways Limited (MPRDC)
- 4) DBL Jaora Sailana Tollways Limited (MPRDC)
- 5) DBL Nadiad Modasa Tollways Limited (GRDCL)*
- 6) DBL Mundargi Harapanahalli Tollways Limited (KRDCL)*
- 7) DBL Hassan Periyapatna Tollways Limited (KRDCL)*
- 8) DBL Hirekerur Ranibennur Tollways Limited (KRDCL)*
- 9) DBL Ashoknagar Vidisha Tollways Limited (MPRDC)
- 10) DBL Silwani Sultanganj Tollways Limited (MPRDC)
- 11) DBL Sitamau Suwasara Tollways Limited (MPRDC)
- 12) DBL Hata Dargawon Tollways Limited (MPRDC)
- 13) DBL Patan Rehli Tollways Limited (MPRDC)
- 14) DBL Mundi Sanawad Tollways Limited (MPRDC)
- 15) DBL Uchera Nagod Tollways Limited (MPRDC)
- 16) DBL Betul Sarni Tollways Limited (MPRDC)
- 17) DBL Tikamgarh Nowgaon Tollways Limited (MPRDC)
- 18) DBL Sardarpur Badnawar Tollways Limited (MPRDC)
- 19) DBL Lucknow Sultanpur Highways Limited (NHAI)
- 20) DBL Kalmath Zaraph Highways Limited (MoRTH)
- 21) DBL Mahagaon Yavatmal Highways Private Limited (NHAI)
- 22) DBL Yavatmal Wardha Highways Private Limited (NHAI)
- 23) DBL Wardha Butibori Highways Private Limited (NHAI)
- 24) DBL Tuljapur Ausa Highways Limited (NHAI)

Note: * Shrem InvIT's equity stake in aforesaid four entities marked with (*) is restricted to 74% in compliance with respective Concession Agreements, however 100% economic interest vests with and ensures to the benefit of the Trust.

7. Shrem InvIT has entered into a Term Sheet with Dilip Buildcon Limited (DBL) and DBL Infra Assets Limited (DIAL) to acquire 10 road assets (of which 8 road assets has been acquired by Shrem InvIT till 31st March,2023) owned by DBL and DIAL for a proposed consideration of Rs.2,34,900 Lakhs. As per the Term Sheet the definitive agreements was executed on 3rd March, 2022 subject to necessary approvals from the lenders and the Authorities and the proposed consideration may undergo change based on outcome of final due diligence and other aspects in that regard.

During the quarter ended 31st December, 2022, The Trust acquired 4 SPV companies, as stated below for total consideration of Rs. 30,498.65 Lakhs (as at 31st October 2022). As at 31st October, 2022, the goodwill / gain from bargain purchase has been computed considering the equity value of the Project SPVs as at the acquisition date. 2,55,48,886 units at the price of Rs. 101.31/- per unit have been issued. The details of the same is as below:

Name of SPV	Date of Acquisition	% of Holding
DBL Anandapuram Anakapalli Highways Private Limited (NHAI)	31st October 2022	100%
DBL Bellary Byrapura Highways Private Limited (NHAI)	31 st October 2022	100%
DBL Gorhar Khairatunda Highways Private Limited (NHAI)	31st October 2022	100%
DBL Sangli Borgaon Highways Private Limited (NHAI)	31st October 2022	100%

During the quarter ended 31st March 2023, the Trust has acquired 4 SPV's for total consideration of Rs. 83,106.65 Lakhs for which, 7,93,75,980 units of shrem InvIT at price of Rs. 104.70 per unit have been issued. Details of SPV's are as below:

Name of SPV	Date of Acquisition	% of Acquisition
DBL Byrapura Challakere Highways Private Limited (NHAI)	31st March 2023	100%
DBL Rewa Sidhi Highways Private Limited (NHAI)	31st March 2023	49%
DBL Bangalore Nidagatta Highways Private Limited (NHAI)	31st March 2023	49%
DBL Chandikhole Bhadrak Highways Private Limited (NHAI)	24 th February 2023	49%

- 8. The trust has reviewed the future discounted cash flows of the intangible assets (Toll Collection Rights) and financial assets of the subsidiaries, the recoverable amount is higher than the carrying amount of the assets in the Financial Statements except for the Ten project assets and accordingly impairment in value of investments of Rs.15,123.95 Lakhs and Rs.3,127.74 Lakhs has been recognised in the statement of profit and loss for the year ended and quarter ended March 31, 2023 respectively. An amount of Rs.15,306.61 lakhs and Rs.17577.70 lakhs arising on account of diminution in value of investments at the time of transfer of SPVs from Holding company to Shrem Invit (as suitably explained in Note 6 above) is also recognised in the statement of profit and loss for the and quarter ended and year ended March 31, 2023 respectively.
- 9. Investors can view the results of the Trust on the Trust's website www.shreminvit.com or on National Stock Exchange (www.nseindia.com)



SHREM INVIT

SEBI Registration Number IN /InvIT/20-21/ 0017

Additional Disclosures as Required by Paragraph 6 of Annexure A to the Sebi Circular No. CIR/IMD/DF/127/2016

9. Statement of Contingent liabilities and Commitments

Rs.in Lakh

Particulars	As at 31st March 2023 (Audited)	As at December 31, 2022 (Unaudited)	As at 31st March 2022 (Audited)
Commitments	Refer Note 7 of Financial information	Refer Note 6 of Financial	NIL
Contingent Liabilities	NIL	NIL	NIL

10. Statement of earning per unit

Particulars	Quarter ended 31st March, 2023	Quarter ended 31st December 2022	Quarter ended 31st March, 2022	year ended 31st March, 2023	Year ended 31st March, 2022
	Unaudited Refer (Note 4)	Unaudited	Unaudited Refer (Note 4)	Audited	Audited
Profit / (loss) for the period/year (Amount in Rs Lakhs) Weighted Average number of units outstanding for computation of basic and diluted	(5,938.87)	6,767.69	9,111.22	1,016.93	23,558.19
earning per unit (no in Lakhs)	4,462.63	4,096.43	3,904.70	4,462.63	3,904.70
Earnings per unit (basic and diluted) (Rs.per unit)#	(1.33)	1.65	2.33	0.23	6.03

Earning per unit for the interim period is not annualized.

11. Related Parties Transactions

A. List of related parties of Shrem Invit

Reporting Enterprise Shrem Invit



List of related parties as on 31st March 2023

I) List of related parties as per the requirements of Ind AS 24 - "Related Party Disclosures" and as per Regulation 2(1)(zv) of the SEBI InvIT Regulations

Related parties where control exists

Subsidiary Companies

Shrem Tollways Private Limited

Shrem Infraventure Private Limited

Shrem Roadways Private Limited

Survavanshi Infrastructure Private Limited

DBL Nadiad Modasa Tollways Limited

DBL Jaora-Sailana Tollways Limited

DBL Bankhlafata-Dogawa Tollways Limited

DBL Mundarqi Harapanahalli Tollways Limited

DBL Hssasn- Periyapatna Tollways Limited

DBL Hirekerur Ranibennur Tollways Limited

DBL Sardarpur Badnawar Tollways Limited

DBL Silwani - Sultangani Tollways Limited

DBL Mundisanawad Tollways Limited

DBL Sitamau- Suwasara Tollways Limited

DBL Uchera-Nagod Tollways Limited

DBL Ashoknagar-Vidisha Tollways Limited DBL Betul-Sarni Tollways Limited

DBL Tikamgarh- Nowgaon Tollways Limited

DBL Hatadargawon Tollways Limited

DBL Patanrehli Tollways Limited

Jalpadevi Tollways Limited

DBL Anandapuram Anakapalli Highways Private Limited (From 31st October 2022)

DBL Gorhar Khairatunda Highways Private Limited (From 31st October 2022)

DBL Sangli Borgaon Highways Limited (From 31st October 2022)

DBL Bellary Byrapura Highways Private Limited (From 31st October 2022)

DBL Luknow Sultanpur Highways Limited

DBL Kalmath Zarap Highways Limited

DBL Yavatmal Wardha Highways Private Limited

DBL Mahagaon Yavatmal Highways Private Limited

DBL Wardha Butibori Highways Private Limited

DBL Tuljapur Ausa Highways Limited

DBL Byrapura Challakere Highways Pvt Ltd (From 31st March 2023)

Associate Companies

DBL Chandikhole Bhadrak Highways Ltd (From 24th February 2023)

DBL Bangalore Nidagatta Highways Pvt Ltd (From 31st March 2023)

DBL Rewa Sidhi Highways Pvt Ltd (From 31st March 2023)

11

A) Parties to the InvIT

Shrem Infra Structure Private Limited (Sponsor)

Shrem Financial Private Limited (Investment Manager)

Axis Trustee Services Limited (Trustee)

Shrem Road Projects Private Limited (Project Manager)



B) Director of the parties to the trust specified in category II (A) above

(i) Shrem Infra Structure Private Limited (Sponsor) Nitan Chhatwal Smita Nitan Chhatwal Krishani Nitan Chhatwal Shyam Sunder Malani

(ii) Shrem Financial Private Limited (Investment Manager) Nitan Chhatwal Smita Nitan Chhatwal

Nikhil Pareek

(iii)Shrem Road Projects Pvt. Ltd. (Project Manager) Piyush Sheetalchand Jain Vineet taparia

(iv) Axis Trustee Services Limited (Trustee) Rajesh Kumar Dahiya (Director) Ganesh Sankaran (Director) Deepa Rath (MD & CEO)

- C) Promoters of the parties to the trust specified in category II (A) above
- (i) Shrem Infra Structure Private Limited (Sponsor) Chhatwal Group Trust Shrem Impex Pvt Ltd
- (ii) Shrem Financial Private Limited (Investment Manager) Chhatwal Group Trust Nitan Chhatwal Hitesh Chhatwal

(iii)Shrem Road Projects Pvt. Ltd. (Project Manager) Chhatwal Group Trust Nitan Chhatwal Hitesh Chhatwal

- d) Entity having significant Influence Shrem Investment Private Limited R S Infra Advisors and Consultant LLP
- e) Directors and KMP having significant influence over entity
 Shrem Enterprises Private Limited (formerly known as Shrem Offshore Wind Private Limited)



(b) Transactions with the related parties:

							Rs.in Lakhs)
Sr No	Transactions	Name of Related Parties	Quarter ended 31st March, 2023	Quarter ended 31st December 2022	Quarter ended 31st March, 2022	year ended 31st March, 2023	Year ended 31st March, 2022
			Unaudited Refer (Note 4)	Unaudited	Unaudited Refer (Note 4)	Audited	Audited
30	Income Interest income on Loan and advance	Subsidiary					
	dovance	Shrem Roadways Private Limited	-	-	0.19	0.00	0.5
		Shrem Tollway Private Limited	4		0.20		0.5
		Shrem Infraventure Private Limited	(* · /·	-	0.04	2.5	0.1
		DBL Ashoknagar Vidisha Tollways Limited	2,33	6.90	0.10	11.45	0.1
		DBL Uchera Nagod Tollways Limited	7 4		0.11	0.34	0.1
		DBL Sitamau Suwasara Tollways Limited	-			0.18	
		Jalpa Devi Tollways Limited	ě .		129.32	94.46	317.3
		DBL Betul Sarni Tollways Limited	96.70	94.01	66.09	329.57	157.8
		DBL Hata Dargawon Tollways Limited	12.26	11.89	20.78	53.12	38.8
		DBL Silwani Sultangani Tollways Limited	0.88	0.04	6.28	4.45	8.7
		DBL Mundi Sanawad Tollways Limited	13.26	17.30	23.68	71.93	57.
		DBL Sardarpur Badnawar Tollways Limited	75.93	77.05	71.08	305.31	152.
		DBL Nadiad Modasa Tollways Limited	0.32	0.13	2.10	6.77	4.
		DBL Patan Rehli Tollways Limited	35.18	36.23	95.18	201.11	202.
		DBL Tikamgarh Nowgaon Tollways Limited	20,02	1.71	0.24	3.98	2.
		DBL Bankhlafata Dogawa Tollways Limited	2.55	0.10	19.20	6.87	38.
		DBL Jaora Sailana Tollways Limited	1.35	4.01	4.67	16.78	7.
		DBL Mundarqi Harapanahalli Tollways Limited	0.47	0.30	30.90	23.32	47
		DBL Hassan Periyapatna Tollways Limited	2.90	2.60	56.13	31.70	71
		DBL Hirekerur Ranibennur Tollways Limited	40.77	42.29	74,37	173.47	117
		DBL Anandapuram Anakapalli Highways Private Limited	119.30	21.20	94.5	140.49	1
		DBL Sangli Borgaon Highways Limited	30.96	5.75		36.72	
		DBL Bellary Byrapura Highways Private Limited	30.50	0.01		0.01	
		DBL Gorhar Khairatunda Highways Private Limited		0.00	20	0.00	
		DBL Mahagaon Yavatmal Highways Private Limited	0.41	2.77	0.14	3.17	6
			17.01	5.28	0.11	25.57	63.
		DBL Lucknow Sultanpur Highways Limited	14.88	24.23	144.41	223.71	300
		DBL Kalmath Zaraph Highways Limited	14.00	24.20	46.19	0.42	106.
		DBL Yavatmal Wardha Highways Private Limited	0.48		12.58	11.55	30.
		DBL Tuljapur Ausa Highways Limited	0.53	4.51	0.04	5.04	21.
		DBL Wardha Butibori Highways Private Limited	0,55	4.51	0.04	5.51	
		Associate	0.00	E Serie	4-0	0.00	
		DBL Bangalore Nidagatta Highways Pvt Ltd			-	109.80	
		DBL Chandikhole Bhadrak Highways Ltd DBL Rewa Sidhi Highways Private Limited	109.80			0.00	
		and the second of the second o	578.25	358.31	804.14	1,891.30	1,754.



Sr No	Transactions	Name of Related Parties	Quarter ended 31st March, 2023	Quarter ended 31st December 2022	Quarter ended 31st March, 2022	year ended 31st March, 2023	Year ended 31st March, 2022
- 03			Unaudited Refer (Note 4)	Unaudited	Unaudited Refer (Note 4)	Audited	Audited
	Interest Income on OCD	Subsidiary					
		Shrem Roadways Private Limited		-	0.53		1.24
		Shrem Infraventure Private Limited		7-	0.28		0.71
		Shrem Tollway Private Limited	*	-	0.19	-	0.48
	Interest Income on NCDs	Subsidiary					1.070
		Shrem Roadways Private Limited			*	*	0.11
		Shrem Infraventure Private Limited	_e		171		0.07
		Shrem Tollway Private Limited	4				0.0
		DBL Ashoknagar Vidisha Tollways Limited	75.45	79.64	94.01	328.63	243.80
		Jalpa Devi Tollways Limited	1,444.32	1,529.96	1,471.40	6,168.63	3,269.6
		DBL Betul Sarni Tollways Limited	384.34	405.55	394.38	1,625.53	860.30
		DBL Hata Dargawon Tollways Limited	154.39	156.12	153.27	639.65	334.75
		DBL Silwani Sultanganj Tollways Limited	42.06	42.46	79.00	210.36	175.2
		DBL Sitamau Suwasara Tollways Limited	22.28	22.32	53.51	113.26	116.0
		DBL Mundi Sanawad Tollways Limited	95.19	107.44	120.68	441.33	266.0
		DBL Uchera Nagod Tollways Limited	35.13	35.42	43.56	158.86	107.5
		DBL Sardarpur Badnawar Tollways Limited	52.65	65.08	65.51	251.98	143.2
		DBL Patan Rehli Tollways Limited	373,53	369.20	349.58	1,509.86	781.2
		DBL Tikamgarh Nowgaon Tollways Limited	101.83	122.71	145.46	503.68	376.2
		DBL Nadiad Modasa Tollways Limited	52.64	68.35	71.65	259.16	197.9
		DBL Bankhlafata Dogawa Tollways Limited	89.37	88.23	108.60	400.57	240.5
		DBL Jaora Sailana Tollways Limited	73.78	85.17	105,26	356.18	238.4
		DBL Mundargi Harapanahalli Tollways Limited	52.96	53.80	64.74	229.14	145.8
		DBL Hassan Periyapatna Tollways Limited	129,59	130.42	171.35	627.52	418.8
		DBL Hirekerur Ranibennur Tollways Limited	70.49	71.90	92.74	340.55	225.6
		DBL Anandapuram Anakapalli Highways Private Limited	2,466,24	1,595.38	100	4,061.62	
		DBL Sangli Borgaon Highways Limited	1,528.47	934.69	(2)	2,463.16	
		DBL Bellary Byrapura Highways Private Limited	1,263.09	838.61		2,101.70	
		DBL Gorhar Khairatunda Highways Private Limited	1,106.64	706.69	25.50	1,813.32	1000
		DBL Lucknow Sultanpur Highways Limited	1,902.85	2,004.52	2,001.79	8,053.16	4,287.2
		DBL Kalmath Zaraph Highways Limited	710.19	707.51	700.95	2,869.05	1,562.8
		DBL Yavatmal Wardha Highways Private Limited	433.69	437.15	486.62	1,880.53	1,078.8
		DBL Tuljapur Ausa Highways Limited	350.84	456.34	468.95	1,764.91	1,041.4
		DBL Wardha Butibori Highways Private Limited	332,93	460.51	568.82	1,790.35	1,275.0
		DBL Byrapura Challakere Highways Pvt Ltd	7.51		- V	7.51	1000 a
		DBL Mahagaon Yavatmal Highways Private Limited	580.15	685.20	741.71	2,682.93	1,762.5
		Associate					
		DBL Chandikhole Bhadrak Highways Ltd	158.00		6	158.00	-
		DBL Rewa Sidhi Highways Private Limited	48.24		1)	48.24	-
		DBL Bangalore Nidagatta Highways Pvt Ltd	91.89	*	7	91.89	



Sr No	Transactions	Name of Related Parties	Quarter ended 31st March, 2023	Quarter ended 31st December 2022	Quarter ended 31st March, 2022	year ended 31st March, 2023	Year ended 31st March, 2022
2, 365	0.000		Unaudited Refer (Note 4)	Unaudited	Unaudited Refer (Note 4)	Audited	Audited
		Subsidiary					
	Interest Income on Bonds	DBL Hassan Perlyapatna Tollways Limited				-	0.9
	mile and miles me and an arrive	DBL Sardarpur Badnawar Tollways Limited					0.28
		DBL Sitamau Suwasara Tollways Limited					0.28
		DBL Nadiad Modasa Tollways Limited	, Ę		-	*	0.5
		DBL Mundargi Harapanahalli Tollways Limited		120			0.28
		DBL Uchera Nagod Tollways Limited			-		0.28
		DBL Silwani Sultanganj Tollways Limited	1.5	W 25			0.28
		DBL Hata Dargawon Tollways Limited	12	4		1.6	0.28
		DBL Betul Sarni Tollways Limited		1.5	2.1		0.9
		DBL Wardha Butibori Highways Private Limited	-		16		1.2
		DBL Kalmath Zaraph Highways Limited		120		1,6	0.9
		DBL Yavatmal Wardha Highways Private Limited	9	9	-	- 4	0.9
		DBL Mahagaon Yavatmal Highways Private Limited		4.0		9	1.6
		DBL Tuljapur Ausa Highways Limited		2/	- +		0.6
		935 (340) (370)		×.			9.4
	Dividend received	Subsidiary			Carros.		365075
		Shrem Infraventure Private Limited	-		171.00	/ <u>*</u> .	4,521.0
		Shrem Roadways Private Ltd	1 5	9.3	4,709.88		8,169.2
		Suryavanshi Infrastructure Private Limited	100.00	176.06		493.06	
		DBL Nadiad Modasa Tollways Limited	800.00			1,817.82	
		DBL Hassan Periyapatna Tollways Limited	390.00	1,000.00		2,040.00	
		DBL Uchera Nagod Tollways Limited		250.00	5	708.00	
		DBL Silwani Sultanganj Tollways Limited		5,50		156.19	-
		DBL Mundargi Harapanahalli Tollways Limited	675,00	250.00	3-1	1,681.65	
		DBL Sitamau Suwasara Tollways Limited	70.00			109.05	
		DBL Hirekerur Ranibennur Tollways Limited	660.00	*	*	1,270.00	4
		DBL Yavatmal Wardha Highways Private Limited	3,300.00			3,300.00	
		DBL Jaora Sailana Tollways Limited	1.	250.00	•	250.00	
			5,995.00	1,926,06	4.880.88	11,825.76	12,690.2



ir No	Transactions	Name of Related Parties	Quarter ended 31st March, 2023	Quarter ended 31st December 2022	Quarter ended 31st March, 2022	year ended 31st March, 2023	Year ended 31st March, 2022
110	, and a second		Unaudited Refer (Note 4)	Unaudited	Unaudited Refer (Note 4)	Audited	Audited
	Other Support Services	Subsidiary					
	other support services	DBL Tuliapur Ausa Highways Limited	22.57	20.11	19.72	82.91	311.8
		DBL Wardha Butibori Highways Private Limited	28.90	25.75	34.16	106.14	540.0
		DBL Yavatmal Wardha Highways Private Limited	27.41	24.42	24.97	100.68	394.7
		DBL Mahagaon Yavatmal Highways Private Limited	30.36	27.05	29.15	111.52	460.9
		DBL Kalmath Zaraph Highways Limited	30.29	26.99	38.74	111.27	612.5
		DBL Lucknow Sultanpur Highways Limited	45.91	40.91	44.64	168.63	705.6
		DBL Ashoknagar Vidisha Tollways Limited	2,23	1.99	1.93	8.18	30.9
		DBL Patan Rehli Tollways Limited	10.13	9.02	8.79	37.20	138.9
		DBL Sardarpur Badnawar Tollways Limited	1.59	1.42	1.37	5,86	21.
		DBL Silwani Sultanganj Tollways Limited	4.26	3.80	3.57	15.65	56.
		DBL Sitamau Suwasara Tollways Limited	2.45	2.18	1.96	8.99	31.
		Survavanshi Infrastructure Private Limited	2.03	1.81	1.24	7.46	19.
		DBL Tikamgarh Nowgaon Tollways Limited	4.89	4.35	3.99	17.95	63.
		DBL Uchera Nagod Tollways Limited	4.62	4.12	3.96	16.97	62
		DBL Mundi Sanawad Tollways Limited	4.04	3.60	3.38	14.86	53.
		DBL Mundargi Harapanahalli Tollways Limited	9.29	8.28	8.86	34.13	140.
		DBL Jaora Sailana Tollways Limited	4.88	4.34	4.49	17.91	70.
		Jalpa Devi Tollways Limited	41.50	36.97	32.05	152.42	506
		DBL Hata Dargawon Tollways Limited	3.88	3,45	3.25	14.24	51.
		DBL Bankhlafata Dogawa Tollways Limited	3.72	3.31	3.45	13.65	54.
		DBL Betul Sarni Tollways Limited	9.05	8.06	7.36	33.23	116.
		DBL Nadiad Modasa Tollways Limited	5.56	4.96	5.30	20.44	83.
		DBL Hassan Periyapatna Tollways Limited	13.01	11.59	11.76	47.79	185.
		DBL Hirekerur Ranibennur Tollways Limited	10.10	9.00	9.04	37.11	142.
		DBL Anandapuram Anakapalli Highways Private Limited	9.85	283.14	27.7	293.00	
		DBL Sangli Borgaon Highways Limited	12.97	372.64		385.61	
		DBL Sangii Borgaon Highways Cimited DBL Bellary Byrapura Highways Private Limited	9.63	276.84		286.48	2
		DBL Gorhar Khairatunda Highways Private Limited	4.61	162.99		167.61	
		DBL Gornar Knairatunoa Highways Private Limited	359.75	1,383,12	307.13	2,317.87	4,855.
2.	was trained	Elizabeth Mineral					
2	Expenses	Investment Manager	359.75	313.15	307.12	1,247.90	627.
	Investment manager fees	Shrem Financials Private Limited	359.75	313,15	307.12	1,247.90	627.
		Continue Mounts					
	AU 6	Investment Manager Shrem Financials Private Limited			100	- 2	2,591.
	Other Support services	Shrem Financials Private Limited					2,591.



No	Transactions	Name of Related Parties	Quarter ended 31st March, 2023	Quarter ended 31st December 2022	Quarter ended 31st March, 2022	year ended 31st March, 2023	Year ended 31st March, 2022					
								Unaudited Refer (Note 4)	Unaudited	Unaudited Refer (Note 4)	Audited	Audited
3	Issue of Unit Capital	Sponsor					2,45,524.03					
		Shrem Infrastucture Private Limited		-			31,235.03					
		Shrem Investments Private Limited	-	-			26,300.96					
		Chhatwal Group Trust	197				26,160.30					
		RS Infra Advisors and Consultants LLP	17		-	-	624.84					
		Nitan Chhatwal				3.3	624.84					
		Hitesh Chhatwal		-		-	024.01					
		Directors and KMP having significant Influence over entity										
		Shrem Enterprises Private Limited (formerly known as Shrem	10000000	21 727 41		83,723.73						
		Offshore Wind Private Limited)	22,198.32	61,525.41		83,723.73	3,30,470.00					
			22,198.32	61,525.41	12	83,723.73	3,30,470.00					
X.		Subsidiary										
-	Loan Given to related parties	Substitutif										
		DBL Betul Sarni Tollways Limited	180.00	810.00	165.00	1,606.00	3,509.00					
		DBL Ashoknagar Vidisha Tollways Limited	180.00	168.00	33.00	268.00	33.00					
			91.00	65.00	80.00	295.00	1,330.00					
		DBL Bankhlafata Dogawa Tollways Limited	91.00	90.00	1,260.00	163.00	2,129.00					
		DBL Hassan Periyapatna Tollways Limited		47.00	1,200.00	115.00	675.00					
		DBL Hata Dargawon Tollways Limited		166.00	1,335.00	432.00	2,610.00					
		DBL Hirekerur Ranibennur Tollways Limited	135.00	27.00	409.00	367.00	539.00					
		DBL Jaora Sailana Tollways Limited		15.00	519.00	382.00	1,079.00					
		DBL Mundargi Harapanahalli Tollways Limited		15.00	60.00	114.00	1,235.00					
		DBL Mundi Sanawad Tollways Limited	-		140.00	236.00	563.00					
		DBL Nadiad Modasa Tollways Limited		82,00	173.00	295.00	3,548.00					
		DBL Patan Rehli Tollways Limited	58.00		40.00	119.00	2,407.00					
		DBL Sardarpur Badnawar Tollways Limited	41.00	2.50	80.00	147.00	280.00					
		DBL Silwani Sultanganj Tollways Limited	55.00	28.00			220.00					
		DBL Tikamgarh Nowgaon Tollways Limited		(5)	80.00	152.00	40.00					
		DBL Uchera Nagod Tollways Limited		-	40.00	20.00	40.00					
		DBL Sitamau Suwasara Tollways Limited		31		28,00						
		Jalpa Devi Tollways Limited	9	-	50.00	3.	5,750.00					
		Suryavanshi Infrastructure Private Limited		7	148.00		148.00					
		Shrem Infraventure Private Limited	***	.51		3.5.63	35,891.16 10,640.00					
		Shrem Roadways Private Limited		7		12.00	the second secon					
		Shrem Tollway Private Limited	40550	- croche			18,189.70					
		DBL Anandapuram Anakapalli Highways Private Limited	315.00	3,500.57	3	3,815.57						
		DBL Sangli Borgaon Highways Limited	7.0	950.00		950.00						
		DBL Bellary Byrapura Highways Private Limited	*5.	0.77	-	0.77	9					
		DBL Gorhar Khairatunda highways Private Limited		0.66		0.66	20274					
		DBL Kalmath Zaraph Highways Limited	85.00	5.00	200.00	1,435.00	9,105.23					
		DBL Lucknow Sultanpur Highways Limited	385.00	460.00	20.4	1,019.00	19,302,19					
		DBL Tuljapur Ausa Highways Limited	150.00		55.00	242.00	835.00					
		DBL Wardha Butibori Highways Private Limited	165.00	233.00		398.00	5,471.00					
		DBL Yavatmal Wardha Highways Private Limited		4.15	115.00	15.00	3,056.00					
		DBL Mahagaon Yavatmal Highways Private Limited	125.00	148.00	55.00	273.00	668.40					



Sr No	Transactions	Name of Related Parties	Quarter ended 31st March, 2023	Quarter ended 31st December 2022	Quarter ended 31st March, 2022	year ended 31st March, 2023	Year ended 31st March, 2022
31 110	managenons	3000 41300000 1 1 1 1 1 1 1 1 1 1 1 1 1 1 1 1	Unaudited Refer (Note 4)	Unaudited	Unaudited Refer (Note 4)	Audited	Audited
		Associate				8,550.00	
		DBL Chandikhole Bhadrak Highways Ltd	8,550.00	-	-	0.66	
		DBL Bangalore Nidagatta Highways Pvt Ltd	0.66		7	0.33	10.0
		DBL Rewa Sidhi Highways Pvt Ltd	0.33		-	0.33	
		Investment Manager			252.24		5,959.3
		Shrem Financials Private Limited	- 40.005.00	6,796.00		21,430.99	1,35,213.0
			10,335.99	6,796,00	5,209,25	21,450.55	1,55,215.0
5	Repayment Loan from Related parties	Subsidiary					
	- Carrier	DBL Ashoknagar Vidisha Tollways Limited	198.00			301.00	
		DBL Betul Sarni Tollways Limited	160.00	140.00	432.20	715.00	1,132.2
		DBL Bankhlafata Dogawa Tollways Limited			100.00	769.00	700.0
		DBL Hassan Periyapatna Tollways Limited	90.00	2-1	1,819.00	473.00	1,819.0
		DBL Jaora Sailana Tollways Limited	22.00	204.00		604.00	164.0
		DBL Hata Dargawon Tollways Limited	145.00	8.00	300.00	253.00	300.0
		DBL Hirekerur Ranibennur Tollways Limited	4	300.00	1,610.00	300.07	1,610.0
		DBL Sitamau Suwasara Tollways Limited	9	*		28.00	
		DBL Mundargi Harapanahalli Tollways Limited	15.00		1,079.00	382.00	1,079.0
		DBL Mundi Sanawad Tollways Limited	92.00	195.00		549.00	502,0
		DBL Patan Rehli Tollways Limited	50.00	40.00		2,228.00	599.3
		DBL Nadiad Modasa Tollways Limited	82.00		423.00	376.00	423.0
		DBL Sardarpur Badnawar Tollways Limited	18.00	9.00		117,00	241.
		DBL Silwani Sultangani Tollways Limited	10.00	1 (40)	256.00	98,08	256.
		DBL Tikamgarh Nowgaon Tollways Limited	15	82.00		214.00	158.
		DBL Uchera Nagod Tollways Limited	-		20,00	20.00	20.
		Jalpa Devi Tollways Limited	+	-	1,165.00	3,364.30	2,385.
		Suryavanshi Infrastructure Private Limited		-	148.00		148.0
		Shrem Infraventure Private Limited		~	3,884.80		35,891.
		Shrem Roadways Private Ltd	7		10,240.00	12.00	10,640.
		Shrem Tollway Private Limited	•		12,285.70	4	18,189.
		DBL Anandapuram Anakapalli Highways Private Limited		0.57		0.57	
		DBL Sangli Borgaon Highways Limited			36:1	-	
		DBL Bellary Byrapura Highways Private Limited		0.77		0.77	
		DBL Gorhar Khairatunda highways Private Limited		0.66		0.66	916
		DBL Kalmath Zaraph Highways Limited	818.03	JY.)	3,887.00	3,102.23	7,438,
		DBL Lucknow Sultanpur Highways Limited	20.00	81.00		194.00	19,302.
		DBL Mahagaon Yavatmal Highways Private Limited	20.00	148.00		168.00	668.
		DBL Tuljapur Ausa Highways Limited	20.00	7 H.	450.00	495.89	451.
		DBL Wardha Butibori Highways Private Limited	10.00	233.00		243.00	5,471,
		DBL Yavatmal Wardha Highways Private Limited	÷	2	3,055.08	15.00	3,056.
		Investment Manager					
		Shrem Financials Private Limited		- ×	672.06	- A	5,639.8
		Shrelli Financiais Frivate Limited	1,770.03	1,442.00		15,023.57	1,18,284.6

Sr No	Transactions	Name of Related Parties	Quarter ended 31st March, 2023	Quarter ended 31st December 2022	Quarter ended 31st March, 2022	year ended 31st March, 2023 Audited	Year ended 31st March, 2022
51 110			Unaudited Refer (Note 4)	Unaudited	Unaudited Refer (Note 4)		Audited
6	Investment Made In Equity *	Subsidiary			1222100		4 22 226 0
	investment Made in Equity	Shrem Infraventure Private Limited	*		18,984.80		1,33,336.8 88,793.0
		Shrem Roadways Private Limited		· ·	38,365.00	-	
		Shrem Tollway Private Limited			23,985.70		1,32,475.7
		DBL Ashoknagar-Vidisha Tollways Ltd		2	7	1,897.00	-
		DBL Bankhlafata-Dogawa Tollways Ltd				3,758.00	7
		DBL Hassan Periyapatna Tollways Ltd	-		2	9,057.00	
		DBL Hata Dargawon Tollways Limited	9	-		2,237.00	-
		DBL Hirekerur Ranibennur Tollways Ltd	U+	-		5,466.00	7
		DBL Jaora Sailana Tollways Ltd		•		6,186.00	
		DBL Mundargi Harapanahalli Tollways Ltd	-	-	*	6,113.00	
		DBL Mundi Sanawad Tollways Ltd	-	B		2,142.00	7
		DBL Nadiad Modasa Tollways Ltd				8,711.00	
		DBL Patan Rehli Tollways Ltd	1-	2.		9,414.00	
		DBL Silwani Sultangani Tollways Ltd			2	4,623.00	9
		DBL Sitamau Suwasara Tollways Ltd	2			2,186.00	
		DBL Tikamgarh Nowgaon Tollways Ltd.	12			5,108.00	
		DBL Uchera Nagod Tollways Ltd		-	327	7,446.00	
		DBL Kalmath Zarap Highways Limited	10,336.00	1.	4.1	10,336.00	
		DBL Yavatmal Wardha Highways Private Limited	19,110.00	0		19,110.00	1 9
		DBL Mahagaon Yavatmal Highways Private Limited	21,594.00		2.1	21,594.00	
			20,704.00		5 1	20,704.00	1.0
		DBL Wardha Butibori Highways Private Limited	30,069.00	3.1	- 2	30,069.00	
		DBL Luknow Sultanpur Highways Limited	16,206.00		1	16,206.00	
		DBL Tuljapur Ausa Highways Limited	16,206.00		2	1,37,709.00	
		Jalpa Devi Tollways Limited				4,151.00	
		DBL Betul Sarni Tollways Limited				1,000.00	
		DBL Sardarpur Badnawar Tollways Limited		1.5	Ō	1,680.00	1 1
		Suryavanshi Infrastructure Private Limited	-				
		DBL Anandapuram Anakapalli Highways Private Limited		11,465.90		11,465.90	
		DBL Sangli Borgaon Highways Limited	-	9,049.16		9,049.16	
		DBL Bellary Byrapura Highways Private Limited	7	5,466.25		5,466.25	
		DBL Gorhar Khairatunda Highways Private Limited		4,517.34		4,517.34	
		DBL Byrapura Challakere Highways Pvt Ltd	9,072.44		Ž.	9,072.44	
		Associate	257040			2 450 22	
		DBL Chandikhole Bhadrak Highways Ltd	2,450.00	1.0	15"	2,450.00	
		DBL Bangalore Nidagatta Highways Pvt Ltd	8,149.68		12	8,149.68	
		DBL Rewa Sidhi Highways Pvt Ltd	5,527.20		3	5,527.20	And Spinish
			1,43,218.31	30,498.65	81,335.49	3,92,600.96	3,54,605.



Sr No	Transactions	Name of Related Parties	Quarter ended 31st March, 2023	Quarter ended 31st December 2022	Quarter ended 31st March, 2022	year ended 31st March, 2023 Audited	Year ended 31st March, 2022 Audited
	1741193515115		Unaudited Refer (Note 4)	Unaudited	Unaudited Refer (Note 4)		
		7					
7		and a second second				88,788.68	
	Reduction in Equity *	Shrem Roadways Private Limited	1,33,325.61	21	2	1,33,325.61	2
	W. A. W. C.	Shrem Infraventure Private Limited	1,55,525.61	1	- D	1,32,366.41	
		Shrem Tollway Private Limited	1,33,325.61		*	3,54,480.70	
			1,00,020.01				
	Investment Made In NCD's	Section 2					
	40.250.400 years at 3,000 S	Subsidiary		4.50			4,410.0
		DBL Ashoknagar-Vidisha Tollways Ltd	-	1.5	- 0		4,220.0
		DBL Bankhlafata-Dogawa Tollways Ltd		1.3			15,060.0
		DBL Betul Sarni Tollways Ltd		10.1	2	1.	8,141.
		DBL Hassan Periyapatna Tollways Ltd DBL Hata Dargawon Tollways Limited		1121	2.	19	5,110.
		DBL Hata Dargawon Tollways Limited DBL Hirekerur Ranibennur Tollways Ltd					4,460.
		DBL Jaora Sailana Tollways Ltd		112			5,370.
		DBL Mundargi Harapanahalli Tollways Ltd	13		2		2,805.0
		DBL Mundi Sanawad Tollways Ltd		1,5		4.	4,160.
		DBL Nadiad Modasa Tollways Ltd	- 3	12			4,100.
		DBL Patan Rehli Tollways Ltd		11.	9	4.4	11,850.
		DBL Sardarpur Badnawar Tollways Ltd	2	1.4			2,280.
		DBL Silwani Sultanganj Tollways Ltd	-	ii Can			3,100.
		DBL Sitamau Suwasara Tollways Ltd		4,2	4		1,890.
		DBL Tikamgarh Nowgaon Tollways Ltd		-	,	1.0	6,520.
		DBL Uchera Nagod Tollways Ltd		14-1	3		3,790
		Jalpa Devi Tollways Limited	-				54,720.
		DBL Anandapuram Anakapalli Highways Private Limited	100	82,717.00		82,717.00	1.1
		DBL Sangli Borgaon Highways Limited		49,221.00		49,221.00	
		DBL Bellary Byrapura Highways Private Limited	23	41,237.00	A	41,237.00	
		DBL Gorhar Khairatunda Highways Private Limited	-	35,931.00		35,931.00	- S
		DBL Tuljapur Ausa Highways Ltd		-	-	•	22,575.
		DBL Wardha Butibori Highways Pvt Ltd	1.50	-	¥		23,035.
		DBL Yavatmal Wardha Highways Pvt Ltd	- 5	ė.			26,584.
		DBL Kalmath Zarap Highways Ltd		*	-	-	26,250.
		DBL Lucknow Sultanpur Highways Ltd	-	•	P-1	-	75,576.
		DBL Mahagaon Yavatmal Highways Pvt Ltd	3	100			36,196
		DBL Byrapura Challakere Highways Pvt Ltd	20,589.53	7	3	20,589.53	
		Associate	62,349.00	· · · · ·	5	62,349.00	
		DBL Chandikhole Bhadrak Highways Ltd	99,455.00			99,455.00	
		DBL Bangalore Nidagatta Highways Pvt Ltd DBL Rewa Sidhi Highways Pvt Ltd	45,147.00			45,147.00	



No	Transactions	Name of Related Parties	Quarter ended 31st March, 2023	Quarter ended 31st December 2022	Quarter ended 31st March, 2022	year ended 31st March, 2023	Year ended 31st March, 2022
	Tra/sactions		Unaudited Refer (Note 4)	Unaudited	Unaudited Refer (Note 4)	Audited	Audited
_	-	Subsidiary				1.2	17,200.00
9	Investment in Optionally covertible	Shrem Infraventure Private Limited		- 3		2	28,300.00
	Debenture	Shrem Roadways Private Limited					11,700.00
	Co Mileson	Shrem Tollway Private Limited	2,27,540.52	2,09,106.00		4,36,646.52	4,09,402.00
0	Redemption of Investment in NCD	le le					
,	Redemption of investment in Acc	Subsidiary					
		DBL Ashoknagar Vidisha Tollways Limited	93.00		1,240.00	468.00	1,840.00
		DBL Hassan Periyapatna Tollways Limited	500.00	1.05	7	1,950.00	3,037.0
		DBL Hirekerur Ranibennur Tollways Limited	555.00	2	0.20	1,265.00	1,736.00
		DBL Mundargi Harapanahalli Tollways Limited	350.00		255.50	539.50	1,108.50
		DBL Patan Rehli Tollways Limited	7 - 0		480.00	259.00	1,241.0
		DBL Tikamgarh Nowgaon Tollways Limited	-	760.00	1,470,00	1,360.00	2,288.0
		DBL Bankhlafata Dogawa Tollways Limited	-			849.00	900.0
		DBL Betul Sarni Tollways Limited		837.00		1,537.00	850.0 525.0
		DBL Hata Dargawon Tollways Limited	200.00	- C-17	50.00	450.00	2,150.0
		DBL Jaora Sailana Tollways Limited		530.00	1222	1,160.00	475.0
		DBL Mundi Sanawad Tollways Limited	1. voC.v	515.00		975.00	2,170.0
		DBL Nadiad Modasa Tollways Limited	475.00		1,270.00	475.00	2,170.0
		DBL Sardarpur Badnawar Tollways Limited		275.00		500.00	1,320.0
		DBL Silwani Sultanganj Tollways Limited	-	100	670.00 252.50	580.00 710.50	542.5
		DBL Sitamau Suwasara Tollways Limited	-		130.00	260.00	2,530.0
		DBL Uchera Nagod Tollways Limited	120.00	1 005 00	*100700	4,346.00	9,579.0
		Jalpa Devi Tollways Limited	2,108.00	1,885.00		8,040.00	3,575.0
		DBL Anandapuram Anakapalli Highways Private Limited		8,040.00		2,920.00	G
		DBL Sangli Borgaon Highways Limited	275000	2,920.00 593.00		3,343.00	
		DBL Bellary Byrapura Highways Private Limited	2,750.00	2,230.00		2,230.00	
		DBL Gorhar Khairatunda Highways Private Limited	620.00	2,400.00		4,720.00	7,099.0
		DBL Tuljapur Ausa Highways Limited	620,00	4,001.00		8,274.00	9,802.0
		DBL Lucknow Sultanpur Highways Limited	1,900.00	4,001.00	1,7,00,00	3,537.00	3,253.0
		DBL Kalmath Zaraph Highways Limited	1,500.00	2,500.00	3,440.00	6,083.00	12,166.0
		DBL Mahagaon Yavatmal Highways Private Limited		3,860.00		7,706.00	4,967.0
		DBL Wardha Butibori Highways Private Limited DBL Yavatmal Wardha Highways Private Limited	- 6	97.00	The state of the s	2,597.00	10,745.0
		Associate				a done.	
		DBL Chandikhole Bhadrak Highways Ltd	5,200.00			5,200.00	
	Redemption In Optionally	Subsidiary			17,200.00		17,200.0
	covertible Debenture	Shrem Infraventure Private Limited			28,300.00		28,300.0
	covertible pencliture	Shrem Roadways Private Limited Shrem Tollway Private Limited		Ţ.	11,700.00		11,700.0
		Jillen Tonway Frivate Limited	14,751.00	31,443.00	69,889.00	72,334.00	1,37,799.0



Sr No	Transactions	Name of Related Parties	Quarter ended 31st March, 2023	Quarter ended 31st December 2022	Quarter ended 31st March, 2022	year ended 31st March, 2023	Year ended 31st March, 2022
SF NO	Transactions	Halle St Holace 1 street	Unaudited Refer (Note 4)	Unaudited	Unaudited Refer (Note 4)	Audited	Audited
12	Sale of Bonds	Subsidiary					700 50
	7.95% Bank of Baroda Perpetual	DBL Kalmath Zaraph Highways Limited	-		51		300.60 300.60
	Bonds	DBL Yavatmal Wardha Highways Private Limited	**		*1		200.4
		DBL Tuljapur Ausa Highways Limited	*	1.0	•	10	400.8
		DBL Wardha Butibori Highways Private Limited			30	(3)	300.6
		DBL Betul Sarni Tollways Limited		(,4,)	~		100.2
		DBL Hata Dargawon Tollways Limited		18	~		100.2
		DBL Silwani Sultanganj Tollways Limited	9.7	-	<u>5'</u>		100.2
		DBL Sitamau Suwasara Tollways Limited		1.2	20		100.2
		DBL Uchera Nagod Tollways Limited			70		100.2
		DBL Sardarpur Badnawar Tollways Limited					200.4
		DBL Nadiad Modasa Tollways Limited			-		100.2
		DBL Mundargi Harapanahalli Tollways Limited					2,304.6
							2,304.0
	8.05% Canara Bank Perpetual	Subsidiary					Colonial Colonia Colonial Colonial Colonial Colo
	Bonds	DBL Hassan Periyapatna Tollways Limited	-	4			300.3
		DBL Mahagaon Yavatmal Highways Private Limited		ž.	14		300.3
			•	1.00	-		600.6
13	Return of Unit Capital	Sponsor					
13	neturn of onit capital	Shrem Infrasturcture Pvt Ltd	6,263.44	4,220.56	3,815.74	24,284.90	8,669.1
		Directors and KMP having significant influence over entity					
		Shrem Enterprises Private Limited (formerly known as Shrem Offshore Wind Private Limited)	1,561.97			1,561.97	
		Nitan Chhatwal	16.07	10.74	9.71	61.93	22.0
		Smita Nitan Chhatwal	5.14	3.44		19.83	7.0
		Shrem Investment Private Limited	803.36	536.93		3,096.02	1,102.8
		Nitan Chhatwal (on behalf of CGT)	702.18	469.30		2,706.07	928.6
		Hitesh Chhatwal	16.07	10.74		61.93	22,0
		R S Infra Advisors and Consultant LLP	672.84	449.70		2,593.01	923.6
		N 5 Inita Auvisors and Consultant LLF	10,041.08	5,701.41		34,385.67	11,675.9



Sr No	Transactions	Name of Related Parties	Quarter ended 31st March, 2023	Quarter ended 31st December 2022	Quarter ended 31st March, 2022	year ended 31st March, 2023	Year ended 31st March, 2022
31 110	Hailactions		Unaudited Refer (Note 4)	Unaudited	Unaudited Refer (Note 4)	Audited	Audited
14	Dividend Paid to unitholders	Sponsor					
		Shrem Infrasturcture Pvt Ltd	983.84	2,455.24	3,069.05	3,439.08	7,979.53
		Directors and KMP having significant influence over entity					
		Shrem Enterprises Private Limited (formerly known as Shrem Offshore Wind Private Limited)	245.35		A.	245.35	•
		Nitan Chhatwal	2.52	6.25	7.81	8.77	20.31
		Smita Nitan Chhatwal	0.81	2.00	2.50	2.81	6.50
		Shrem Investment Private Limited	126.19	312.35	390.44	438.54	1,015.14
		Nitan Chhatwal (on behalf of CGT)	110.30	273.01	328.76	383.31	854.78
		Hitesh Chhatwal	2.52	6.25	7.81	8.77	20.31
		R S Infra Advisors and Consultant LLP	105.69	261.60	327.00	367.29	850.21
		TO THE TAIL OF THE CONTROL OF THE CO	1,577.22	3,316.70	4,133.38	4,893.92	10,746.79
15	Interest to unit holders	Sponsor					0.000.00
1.5	microst to diffe holders	Shrem Infrasturcture Pvt Ltd	1,032.54	1,917.54	1,586.09	6,222.92	1,688.22
		<u>Directors and KMP having significant Influence over entity</u> Shrem Enterprises Private Limited (formerly known as Shrem	257.49		(6)	257,49	-
		Nitan Chhatwal	2.65	4.88	4.04	15.86	4.30
		Smita Nitan Chhatwal	0.85	1.56		5.07	1.37
		Shrem Investment Private Limited	132.44	243.95		792.74	214.77
		Nitan Chhatwal (on behalf of CGT)	115.76	213.22		692.90	180.84
		Hitesh Chhatwal	2.65	4.88	4.04	15.86	4.30
		R S Infra Advisors and Consultant LLP	110.92	204.31	169.00	663.95	179.88
		n o mila rovissio and constitutive and	1,655.30	2,590.34	2,136.13	8,666.79	2,273.67
16	Advance Taken from SPV	Subsidiary				2000	
8.7	A 194 540 540 1400 01 01 01 01 01 01 01 01 01 01 01 01 0	DBL Uchera-Nagod Tollways Limited	650.00	•		650.00	-
		Shrem Roadways Private Limited	650.00			650.00	
		Particular and Arthresis (1)	1,300.00	4	· ·	1,300.00	



(c) Balances due from/to the related parties:

Sr No	Narration	Name of Related Parties	As at 31st March, 2023	As at 31st December 2022	As at 31st March, 2022
0, 110			Audited	Unaudited	Audited
1	Investments *	In Equity	200,000		4 02 220 20
		Shrem Infraventure Private Limited	11.19	1,33,336.80	1,33,336.80
		Shrem Roadways Private Limited	4.32	4.32	88,793.00
		Shrem Tollway Private Limited	109.28	109.28	1,32,475.70
		DBL Ashoknagar Vidisha Tollways Limited	1,897.00	1,897.00	
		DBL Bankhlafata Dogawa Tollways Limited	3,758.00	3,758.00	1.4
		DBL Hassan Periyapatna Tollways Limited	9,057.00	9,057.00	
		DBL Hata Dargawon Tollways Limited	2,237.00	2,237.00	15
		DBL Hirekerur Ranibennur Tollways Limited	5,466.00	5,466.00	
		DBL Jaora Sailana Tollways Limited	6,186.00	6,186.00	
		DBL Mundargi Harapanahalli Tollways Limited	6,113.00	6,113.00	
		DBL Mundi Sanawad Tollways Limited	2,142.00	2,142.00	4-0
		DBL Nadiad Modasa Tollways Limited	8,711.00	8,711.00	
		DBL Patan Rehli Tollways Limited	9,414.00	9,414.00	+0
		DBL Silwani Sultangani Tollways Limited	4,623.00	4,623.00	¥0
		DBL Sitamau Suwasara Tollways Limited	2,186.00	2,186.00	1
		DBL Tikamgarh Nowgaon Tollways Limited	5,108.00	5,108.00	
		DBL Uchera Nagod Tollways Limited	7,446.00	7,446.00	-
		Jalpa Devi Tollways Limited	1,37,709.00	1,37,709.00	· ·
			4,151.00	4,151.00	
		DBL Betul Sarni Tollways Limited	1,000.00	1,000.00	
		DBL Sardarpur Badnawar Tollways Limited	1,680.00	1,680.00	
		Suryavanshi Infrastructure Private Limited	11,465,90	11,465.90	
		DBL Anandapuram Anakapalli Highways Private Limited	9,049.16	9,049.16	
		DBL Sangli Borgaon Highways Limited	5,466.25	5,466.25	
		DBL Bellary Byrapura Highways Private Limited	4,517.34	4,517.34	1.0
		DBL Gorhar Khairatunda Highways Private Limited		4,517.54	
		DBL Wardha Butibori Highways Private Limited	20,704.00		
		DBL Yavatmal Wardha Highways Private Limited	19,110.00		
		DBL Kalmath Zaraph Highways Limited	10,336.00		
		DBL Lucknow Sultanpur Highways Limited	30,069.00		-
		DBL Mahagaon Yavatmal Highways Private Limited	21,594.00		-
		DBL Tuljapur Ausa Highways Limited	16,206.00		-
		DBL Byrapura Challakere Highways Pvt Ltd	9,072.44		
		Associate			
		DBL Bangalore Nidagatta Highways Pvt Ltd	8,149.68		
		DBL Chandikhole Bhadrak Highways Ltd	2,450.00	1 4	-
		DBL Rewa Sidhi Highways Pvt Ltd	5,527.20	A.C.	
		Carried and the state of the st	3,92,725.75	3,82,833.05	3,54,605.49



Narration	Name of Related Parties	As at 31st March, 2023	As at 31st December 2022	As at 31st March, 202
1,110		Audited	Unaudited	Audited
	In NCD's - Subsidiary			
	DBL Ashoknagar Vidisha Tollways Limited	2,102.00	2,195.00	2,570.0
	DBL Bankhlafata Dogawa Tollways Limited	2,471.00	2,471.00	3,320.0
	DBL Betul Sarni Tollways Limited	12,673.00	12,673.00	14,210.0
	DBL Hassan Periyapatna Tollways Limited	3,154.00	3,654.00	5,104.0
	DBL Hata Dargawon Tollways Limited	4,135.00	4,335.00	4,585.0
	DBL Hirekerur Ranibennur Tollways Limited	1,459.00	2,014.00	2,724.0
	DBL Jaora Sailana Tollways Limited	2,060.00	2,060.00	3,220.0
	DBL Mundargi Harapanahalli Tollways Limited	1,157.00	1,507.00	1,696.5
	DBL Mundi Sanawad Tollways Limited	2,710.00	2,710.00	3,685.0
	DBL Nadiad Modasa Tollways Limited	1,455.00	1,930.00	1,930.0
	DBL Patan Rehli Tollways Limited	10,350.00	10,350.00	10,609.0
	DBL Sardarpur Badnawar Tollways Limited	1,505.00	1,505.00	2,005.0
	DBL Sardarpur Badnawar Tollways Limited DBL Silwani Sultangani Tollways Limited	1,200.00	1,200.00	1,780.0
		637.00	637.00	1,347.5
	DBL Sitamau Suwasara Tollways Limited	2,872.00	2,872.00	4,232.0
	DBL Tikamgarh Nowgaon Tollways Limited	40,795.00	42,903.00	45,141.0
	Jalpa Devi Tollways Limited		1,000.00	1,260.0
	DBL Uchera Nagod Tollways Limited	1,000.00	1,000.00	1,260.0
	Shrem Infraventure Private Limited			-
	Shrem Roadways Private Limited			
	Shrem Tollway Private Limited			-
	DBL Anandapuram Anakapalli Highways Private Limited	74,677.00	74,677.00	
	DBL Sangli Borgaon Highways Limilted	46,301.00	46,301.00	
	DBL Bellary Byrapura Highways Private Limited	37,894.00	40,644.00	
	DBL Gorhar Khairatunda Highways Private Limited	33,701.00	33,701.00	175426
	DBL Kalmath Zaraph Highways Limited	19,460.00	21,360.00	22,997.0
	DBL Lucknow Sultanpur Highways Limited	57,500.00	57,500.00	65,774.0
	DBL Mahagaon Yavatmal Highways Private Limited	17,947.00	17,947.00	24,030.0
	DBL Tuljapur Ausa Highways Limited	10,756.00	11,376.00	15,476.0
	DBL Wardha Butibori Highways Private Limited	10,362.00	10,362.00	18,068.0
	DBL Yavatmal Wardha Highways Private Limited	13,242.00	13,242.00	15,839.0
	DBL Byrapura Challakere Highways Pvt Ltd	20,589.53		
	Associate			
	DBL Bangalore Nidagatta Highways Pvt Ltd	99,455.00	-l-	
	DBL Chandikhole Bhadrak Highways Ltd	57,149.00	2.1	
	DBL Rewa Sidhi Highways Pvt Ltd	45,147.00		
	In Optionally convertible debentures			
	Shrem Infraventure Private Limited	-	-	
	Shrem Roadways Private Limited		2.	
	Shrem Tollway Private Limited			
	Silicin Tollway Frivate Limited	6,35,915.53	4,23,126.00	2,71,603.0



Sr No

r No	Narration	Name of Related Parties	As at 31st March, 2023	As at 31st December 2022	As at 31st March, 202
No	Harration	040017/100000000	Audited	Unaudited	Audited
2	Trade Receivables & Interes		, ladita		
7	Receivables	The second second second second second second			
	110001140100	DBL Ashoknagar Vidisha Tollways Limited	(0.35)	107.42	51.4
		DBL Bankhlafata Dogawa Tollways Limited	184,63	88.33	89.0
		DBL Betul Sarni Tollways Limited	681.39	329.68	402.0
		DBL Hassan Periyapatna Tollways Limited	23.85	194.34	28.4
		DBL Hata Dargawon Tollways Limited	48.78	189.44	64.
		DBL Hirekerur Ranibennur Tollways Limited	34.05	229.64	76.
		DBL Jaora Sailana Tollways Limited	133.89	53.01	80.6
		DBL Mundargi Harapanahalli Tollways Limited	15.91	129.47	15.7
		DBL Mundi Sanawad Tollways Limited	131.58	78.35	100.
		DBL Nadiad Modasa Tollways Limited	9.04	45.77	47.
		DBL Patan Rehli Tollways Limited	791.68	371.02	371.
		DBL Sardarpur Badnawar Tollways Limited	156.42	47.12	91.
		DBL Silwani Sultangani Tollways Limited	48.01	27.45	34.
		DBL Sitamau Suwasara Tollways Limited	10.63	8.13	25.
		DBL Tikamgarh Nowgaon Tollways Limited	129.63	103.55	84.
		DBL Uchera Nagod Tollways Limited	12.12	23.54	23
		Jalpa Devi Tollways Limited	45.99	144.96	53
		Survavanshi Infrastructure Private Limited	2.40	21.62	25.
		Shrem Infraventure Private Limited		12.0	
		Shrem Roadways Private Limited	9,1		
		Shrem Tollway Private Limited			
		DBL Anandapuram Anakapalli Highways Private Limited	3,650.19	1,928.63	
		DBL Anandapuram Anakapani Highways Private Limited	2,179.65	1,369.63	
		DBL Sangli Borgaon Highways Limited	789.95	1,154.53	
		DBL Bellary Byrapura Highways Private Limited	1,453.55	889.81	
		DBL Gorhar Khairatunda Highways Private Limited	427.49	2.48	49.
		DBL Wardha Butibori Highways Private Limited	466.04	365.97	200.
		DBL Yavatmal Wardha Highways Private Limited	7.51	505.57	
		DBL Byrapura Challakere Highways Pvt Ltd	377.96	6.75	469
		DBL Tuljapur Ausa Highways Limited	59.83	729.80	339
		DBL Kalmath Zaraph Highways Limited	3,201.71	1,297.72	1,864
		DBL Lucknow Sultanpur Highways Limited	569.65	3.26	393
		DBL Mahagaon Yavatmal Highways Private Limited	505.05	3.20	333
		Associate			
		DBL Chandikhole Bhadrak Highways Ltd	267.80	100	
		DBL Bangalore Nidagatta Highways Pvt Ltd	91.89	3	
		DBL Rewa Sidhi Highways Pvt Ltd	48.24		
		DOL NEWS SIGNI Flighways I'VI LIG	16,051.09	9,941,40	4,981.



Sr No	Narration	Name of Related Parties	As at 31st March, 2023	As at 31st December 2022	As at 31st March, 2022
	ACCUSTON.		Audited	Unaudited	Audited
3	Loans and Advances	DBL Betul Sarni Tollways Limited	3,267.80	3,247.80	2,376.80
		DBL Hassan Periyapatna Tollways Limited	5,25,100	90.00	310.00
		DBL Ashoknagar Vidisha Tollways Limited		198.00	33.00
		DBL Hata Dargawon Tollways Limited	237.00	382.00	375.00
		DBL Hirekerur Ranibennur Tollways Limited	1,131.93	1,131.93	1,000.00
		DBL Jaora Sailana Tollways Limited	138.00	25.00	375.00
		DBL Mundargi Harapanahalli Tollways Limited	100.00	15.00	
		DBL Mundi Sanawad Tollways Limited	298.00	390.00	733.00
		DBL Patan Rehli Tollways Limited	1,015.70	1,007.70	2,948,70
		DBL Sardarpur Badnawar Tollways Limited	2,168.00	2,145.00	2,166.00
			72.92	27.92	24.00
		DBL Silwani Sultanganj Tollways Limited DBL Tikamgarh Nowgaon Tollways Limited	72.32	20.02	62.00
		DBL Uchera Nagod Tollways Limited	31.0		20.00
		DBL Wardha Butibori Highways Private Limited	155.00		
			133.00		4.1
		DBL Yavatmal Wardha Highways Private Limited	7.3		3.364.30
		Jalpa Devi Tollways Limited	156.00	65.00	630.00
		DBL Bankhlafata Dogawa Tollways Limited	136.00	82.00	140.00
		DBL Nadiad Madosa Tollways Limited		52.00	,,,,,,,
		DBL Sitamau Suwasara Tollways Limited	1.5		
		Shrem Infraventure Private Limited	100		1
		Shrem Roadways Private Limited			-20
		Shrem Tollway Private Limited			100
		Shrem Financials Private Limited	3,815.00	3,500.00	
		DBL Anandapuram Anakapalli Highways Private Limited	950.00	950.00	
		DBL Sangli Borgaon Highways Limited	950.00	350.00	2
		DBL Bellary Byrapura Highways Private Limited	3.0	- 5 //	
		DBL Gorhar Khairatunda Highways Private Limited	(0.00)	733.03	1,667.23
		DBL Kalmath Zaraph Highways Limited	825.00	460.00	1,007.23
		DBL Lucknow Sultanpur Highways Limited	105.00	460.00	
		DBL Mahagaon Yavatmal Highways Private Limited	130.00		383.89
		DBL Tuljapur Ausa Highways Limited	130.00		303.03
		Associate			
		DBL Chandikhole Bhadrak Highways Ltd	8,550.00		21
		DBL Bangalore Nidagatta Highways Pvt Ltd	0.66		-
		DBL Rewa Sidhi Highways Pvt Ltd	0.33 23,016.34	14,450.38	16,608,93
			23,016.34	14,450.56	10,000,53
4	Advance taken	DBL Uchera-Nagod Tollways Limited	650.00	•	5/
	. M. Mires Politali	Shrem Roadways Private Limited	650.00	34	
		- A CALLES AND A COLOR TANDED	1,300.00	-*	- Y.
5	Trade Payable	Investment Manager			
,	Trade I systole	Shrem Financials Private Limited Investment Manager	161.64	÷	
			161.64		

^{*} Refer Note 6





2nd Floor, Kapur House, Paranjape B Scheme Road No.1, Vile Parle (E), Mumbai 400057 T: 91 22 2663 3500 www.mmchitale.com

Independent Auditor's Report on quarterly and year to date audited Consolidated Financial result of the Trust Pursuant to the Regulation 23 of the SEBI (Infrastructure Investment Trusts) Regulations, 2014, as amended

To

The Board of Directors of Shrem Financial Private Limited (Investment Manager of Shrem InvIT)

Report on the audit of consolidated financial results

Opinion

We have audited the accompanying statement of consolidated financial results of Shrem InvIT ("InvIT") and its subsidiaries (together referred to as "the group") and its Associates consisting of the consolidated statement of profit and loss and total comprehensive income and its share of the net profit after tax and total comprehensive income, explanatory notes thereto and the additional disclosures as required in paragraph 6 of Annexure A to the SEBI Circular No. CIR/IMD/DF/127/2016 dated 29 November 2016 ("SEBI Circular") for the quarter and year ended March 31, 2023 (the consolidated statement of profit and loss and total comprehensive income and its share of the net profit after tax and total comprehensive income of its Associates, explanatory notes and additional disclosures together referred to as "the Statement") attached herewith, being submitted by InvIT pursuant to the requirements of regulation 23 of the Securities and Exchange Board of India (Infrastructure Investment Trusts) Regulations, 2014 as amended ("SEBI Regulations"), read with the SEBI Circular.

In our opinion and to the best of our information and according to the explanations given to us, and based on the consideration of the report of the other auditors on separate audited financial statements and the other financial information of subsidiaries and associates.

- A. the statement includes the result of the following entities:
 - 1) Shrem Infraventures Private Limited (Subsidiary Company)
 - 2) Shrem Roadways Private Limited (Subsidiary Company)
 - 3) Shrem Tollways Private Limited (Subsidiary Company)
 - 4) Suryavanshi Infrastructure Private Limited (subsidiary Company)
 - 5) DBL Nadiad Modasa Tollways Limited (subsidiary Company)
 - 6) DBL Jaora-Sailana Tollways Limited (subsidiary Company)
 - 7) DBL Bankhlafata-Dogawa Tollways Limited (subsidiary Company)
 - 8) DBL Mundargi Harapanahalli Tollways Limited (subsidiary Company)
 - 9) DBL Hassan- Periyapatna Tollways Limited (subsidiary Company)
 - 10) DBL Hirekerur Ranibennur Tollways Limited (subsidiary Company)
 - 11) DBL Sardarpur Badnawar Tollways Limited (subsidiary Company)
 - 12) DBL Silwani Sultanganj Tollways Limited (subsidiary Company)
 - 13) DBL Mundi Sanawad Tollways Limited (subsidiary Company)
 - 14) DBL Sitamau- Suwasara Tollways Limited (subsidiary Company)
 - 15) DBL Uchera-Nagod Tollways Limited (subsidiary Company)
 - 16) DBL Ashoknagar-Vidisha Tollways Limited (subsidiary Company)

Jung.



- 17) DBL Betul-Sarni Tollways Limited (subsidiary Company)
- 18) DBL Tikamgarh- Nowgaon Tollways Limited (subsidiary Company)
- 19) DBL Hata dargawon Tollways Limited (subsidiary Company)
- 20) DBL Patan Rehli Tollways Limited (subsidiary Company)
- 21) DBL Luknow Sultanpur Highways Limited (subsidiary Company)
- 22) DBL Kalmath Zarap Highways Limited (subsidiary Company)
- 23) DBL Yavatmal Wardha Highways Private Limited (subsidiary Company)
- 24) DBL Mahagaon Yavatmal Highways Private Limited (subsidiary Company)
- 25) DBL Wardha Butibori Highways Private Limited (subsidiary Company)
- 26) DBL Tuljapur Ausa Highways Limited (subsidiary Company)
- 27) Jalpadevi Tollways Limited (subsidiary Company)
- 28) DBL Anandapuram Anakapalli Highways Private Limited (subsidiary Company)
- 29) DBL Bellary Byrapura Highways Private Limited (subsidiary Company)
- 30) DBL Gorhar Khairtunda Highways Private Limited (subsidiary Company)
- 31) DBL Sangli Borgaon Highways Limited (subsidiary Company)
- 32) DBL Byrapura Challakere Highways Private Limited (subsidiary Company)
- 33) DBL Rewa Sidhi Highways Private Limited (Associate Company)
- 34) DBL Bangalore Nidagatta Highways Private Limited (Associate Company)
- 35) DBL Chandikhole Bhadrak Highways Private Limited (Associate Company)
- B. Results are presented in accordance with the requirements of regulation 23 of SEBI (Infrastructure Investment Trusts) Regulations, 2014 as amended, read with SEBI Circular No. CIR/IMD/DF/127/2016 dated 29th November, 2016, in this regard; and
- C. The Results gives a true and fair view in conformity with applicable accounting standards and other accounting principles generally accepted in India, of the consolidated net profit and total comprehensive income and other financial information of the group for the quarter and year ended March 31, 2023.

Basis of opinion

We conducted our audit in accordance with the Standards on Auditing (SAs), issued by Institute of chartered Accountants of India. Our responsibilities under those Standards are further described in the 'Auditor's Responsibilities for the Audit of the consolidated Financial Results' section of our report. We are independent of the group in accordance with the 'Code of Ethics' issued by the Institute of Chartered Accountants of India together with the ethical requirements that are relevant to our audit of the consolidated financial results under the provisions of the InvIT Regulations and we have fulfilled our other ethical responsibilities in accordance these requirements and the Code of Ethics. We believe that the audit evidence we have obtained is sufficient and appropriate to provide a basis for our audit opinion.

Emphasis of Matter

We draw your attention to Note 8 of the Consolidated financial information which explain that the subsidiary Companies has created debentures redemption reserve as required under section 74 of the Companies Act, 2013 read with rule 18 of Companies (Share Capital and Debentures) Rules, 2014 except for ten subsidiary companies which have not created debentures redemption reserve on account of losses and three subsidiary companies which has partially created debentures redemption reserve due to inadequacy of profit.



Our opinion is not modified in respect of this matter.

Management's responsibility for consolidated financial results

The Statement has been prepared on the basis of the consolidated annual financial statements. Management of Shrem Financial Private Limited ('Investment Manager') is responsible for the preparation and presentation of the consolidated financial results that gives a true and fair view of the consolidated net profit and other comprehensive income and other financial information of the group including its associate in accordance with the requirements of SEBI (Infrastructure Investment Trusts) Regulations, 2014, as amended from time to time ("the InvIT Regulations"); Indian Accounting Standards as defined in Rule 2(1)(a) of the Companies (Indian Accounting Standards) Rules, 2015 (as amended), and other accounting principles generally accepted in India, to the extent not inconsistent with InvIT regulations.

The Respective Board of Directors of the companies included in the group and of its associate are responsible for maintenance of adequate accounting records in accordance with the provisions of the act for safeguarding of the assets of the group and its associates and for preventing and detecting frauds and other irregularities, selection and application of appropriate accounting policies, making judgement and estimates that are reasonable and prudent, and the design, implementation and maintenance of adequate internal financial controls that were operating effectively for ensuring the accuracy and completeness of the accounting records, relevant to the preparation and presentation of the statement that gives true and fair view and are free from material misstatement, whether due to fraud or errors, which have been used for the purpose of preparation of the statement by the management, as aforesaid.

In preparing the Statement, the respective Board of Directors of companies included in the group's and its associates are responsible for assessing the ability of the group and its associates to continue as a going concern, disclosing, as applicable, matters related to going concern and using the going concern basis of accounting unless the respective Board of Directors either intends to liquidate the group or its associates to cease operations, or has no realistic alternative but to do so.

The respective Board of Directors of the group and its associate is also responsible for overseeing the group's financial reporting process.

Auditor's responsibility for audit of the consolidated financial result

Our objectives are to obtain reasonable assurance about whether the Statement as a whole are free from material misstatement, whether due to fraud or error, and to issue an auditor's report that includes our opinion. Reasonable assurance is a high level of assurance but is not a guarantee that an audit conducted in accordance with Standards on Auditing will always detect a material misstatement when it exists. Misstatements can arise from fraud or error and are considered material if, individually or in the aggregate, they could reasonably be expected to influence the economic decisions of users taken on the basis of the Consolidated financial results.

As part of an audit in accordance with Standards on Auditing, we exercise professional judgment and maintain professional skepticism throughout the audit. We also:

 Identify and assess the risks of material misstatement of the consolidated financial results, whether due to fraud or error, design and perform audit procedures responsive to those risks,

In -



and obtain audit evidence that is sufficient and appropriate to provide a basis for our opinion. The risk of not detecting a material misstatement resulting from fraud is higher than for one resulting from error, as fraud may involve collusion, forgery, intentional omissions, misrepresentations or the override of internal control.

- Obtain an understanding of internal control relevant to the audit in order to design audit
 procedures that are appropriate in the circumstances, but not for the purpose of expressing
 an opinion on the effectiveness of the entity's internal controls.
- Evaluate the appropriateness of accounting policies used and the reasonableness of accounting estimates and related disclosures made by the Management
- Conclude on the appropriateness of the Management's use of the going concern basis of accounting and, based on the audit evidence obtained, whether a material uncertainty exists related to events or conditions that may cast significant doubt on the ability of the group and its accociate to continue as a going concern. If we conclude that a material uncertainty exists, we are required to draw attention in our auditor's report to the related disclosures in the Statement or, if such disclosures are inadequate, to modify our opinion. Our conclusions are based on the audit evidence obtained up to the date of our auditor's report. However, future events or conditions may cause the group to cease to continue as a going concern.
- Evaluate the overall presentation, structure and content of the Statement, including the disclosures, and whether the consolidate financial results represent the underlying transactions and events in a manner that achieves fair presentation
- Obtain sufficient appropriate audit evidence regarding the financial results / Financial Information of the entities within the group and its associates of which we are independent auditors and whose financial information we have audited, to express an opinion on statement. We are responsible for direction, supervision and performance of audit of the financial information of such entities included in the statement, which have been audited by other auditors, such other auditors remain responsible for the direction, supervision and performance of the audits carried out by them. We remain solely responsible for our audit opinion.

We communicate with those charged with governance of the InvIT and such other entities included in the Statement for which we are independent auditors regarding, among other matters, the planned scope and timing of the audit and significant audit findings, including any significant deficiencies in internal control that we identify during our audit.

We also provide those charged with governance with a statement that we have complied with relevant ethical requirements regarding independence, and to communicate with them all relationships and other matters that may reasonably be thought to bear on our independence, and where applicable, related safeguards.

Other matter

We did not audit the financial results and other financial information of twelve subsidiaries included in the consolidated audited financial results. Financial result of subsidiaries reflect total revenues of Rs.32,277.04 lakhs (before eliminating intra group transactions) for the quarter ended

In



March 31, 2023 and of Rs.1,07,817.32 lakhs (before eliminating intra group transactions) for the year ended March 31, 2023 and total profit after taxes (net) Rs.16,691.37 lakhs (before eliminating intra group transactions) for the quarter ended March 31, 2023 and of Rs.49,488.13 lakhs (before eliminating intra group transactions) for year ended March 31, 2023 and total comprehensive income of Rs.16,691.37 lakhs (before eliminating intra group transactions) for the quarter ended March 31, 2023 and of Rs.49,488.13 lakhs (before eliminating intra group transactions) for year ended March 31, 2023, as considered in this Statement. These financial results have been reviewed by other auditors whose reports have been furnished to us by the investment manager and our conclusion on the Statement, in so far as it relates to the amounts and disclosure included in respect of these subsidiaries is based solely on the reports of other auditors and procedures performed by us as stated under Auditor's responsibilities section above.

The Statement also includes share of profit after tax of Rs.339.54 Lakhs and total Comprehensive Income Rs.339.54 Lakhs for the quarter ended 31st March 2023 and for the year ended 31st March 2023, as considered in the statement, in respect of three associate. These financial results have been reviewed by other auditors whose reports have been furnished to us by the investment manager and our conclusion on the Statement, in so far as it relates to the amounts and disclosure included in respect of these associates is based solely on the reports of other auditors and procedures performed by us as stated under Auditor's responsibilities section above. Our conclusion on the statement is not modified in respect of the above matter.

The Statement includes the consolidated financial results for the quarter and year ended March 31,2023 being the balancing figures between the audited figures in respect of the full financial year ended March 31, 2023 and the published unaudited year-to-date figures up to December 31, 2022, being the date of the end of the 3rd quarter of the current financial year, which were subject to limited review as required under Regulation 23 of the SEBI (Infrastructure Investment Trusts) Regulations, 2014 as amended from time to time read with SEBI Circular No. CIRIIMDIDF/127/2016 dated November 29, 2016.

For Mukund M. Chitale & Co Chartered Accountants Firm Reg. No. 106655W

(S.M. Chitale)
Partner

M. No. 111383

UDIN: 23111383BGTWGD1893

Place: Mumbai Date: May 8, 2023

SHREM INVIT SEBI Registration Number IN /InvIT/20-21/ 0017 STATEMENT OF CONSOLIDATED PROFIT AND LOSS ACCOUNT FOR THE QUARTER AND YEAR ENDED 31ST MARCH 2023

	T. Bartenton	1		(Rs.in Lakhs)		
	Particulars	Quarter ended 31st March 2023	Quarter ended 31st December 2022	Quarter ended 31st March 2022	Year Ended 31st March 2023	For the period 16th Sept 21 to 31st March 22
1)	Income	Unaudited Refer (Note 4)	Unaudited	Unaudited Refer (Note 4)	Audited	Audited
	Revenue from Operations	39,809.38	41,923.18	26,297.79	1,38,433.01	57,058,48
	Other income	1,502.54	1,353.75	1,052.73	4,958.24	1,676.31
	Total Income (I)	41,311.92	43,276.93	27,350.52	1,43,391.25	58,734.79
11)	Expenses	1962.00	30,20,3	7 5000	100000	
	Investment Manager Fees	359.75	313.15	307.12	1,247.90	627.33
	Cost of Construction/Operation and Management Expenses	3,583.84	8,514.01	1,327.41	17,134.81	3,641.0
	Employee benefits expense	3.32	4.01	3.40	15.54	13.66
	Finance costs	8,820.56	7,649.81	5,776.37	27,682.15	13,077.17
	Depreciation/Amortisation	1,422.89	1,454.54	1,427.07	5,770.78	3,029.62
	Impairment in value of investments	18,434.35	2,281.74		32,701.65	
	Other expenses	4,212.90	3,275.79	3,308.46	13,612.36	8,909.87
	Total expenses (II)	36,837.61	23,493.05	12,149.83	98,165.19	29,298.66
III) (IV)	Profit/(loss)before exceptional items and tax (I-II) Exceptional items	4,474.31	19,783.88	15,200.69	45,226.06	29,436.13
(V)	Profit / (loss) before tax (III) - (IV)	4,474.31	19,783.88	15,200.69	45,226.06	29,436.13
(VI)	Tax expenses (a) Current tax (b) Deferred tax (credit)/charge (c) tax of earlier period	25.10 (2,787,99) (2.60)	32.06 (420.90)	59.72 (102.17)	133.49 (3,209.16)	(222.15 (102.40
(VII)	Profit (Loss) for the year / period after tax (V - VI)	7,239.80	(42.77)	(103.04)	(45.38)	(103.04
(11)	Less: Share of Profit / (loss) of Pre-acquisition Period Add: Share of Profit/(Loss) of Associates	339.54	20,215.49	15,346.18	48,347.11 339.54	29,863.72
	Net Profit (Loss) for the period (IX - X)	7,579.34	20,215.49	15,346.18	48,686.65	29,863.72
VIII)	Profit / (loss) for the period attributable to: (a) Interst of the Parent (b) Non-controlling Interest	8,581.14 (1,001.80)	19,592.84 622.65	14,965,54 380.64	48,399.86 286.79	29,196.01 667.71
(IX)	Other Comprehensive Income A (i) Items that will not be reclassified to profit or loss (ii) Income tax relating to items that will not be reclassified to profit or loss B (i) Items that will be reclassified to profit or loss (ii) Income tax relating to items that will be reclassified to profit or loss					
(X)	Total Comprehensive Income (VIII + IX)	8,581.14	19,592.84	14,965.54	48,399.86	29,196.01
(XI)	Earnings per unit (Issue Price per Unit is Rs 100) # (1) Basic (in Rs) (2) Diluted (in Rs)	1.92 1.92	4.78 4.78	3.83 3.83	10.85 10.85	7.48 7.48

Earning per unit for the interim period is not annualized.

SHREM INVIT

SEBI Registration Number IN /InvIT/20-21/0017

Notes to Consolidated Financial information of Shrem InvIT ("the Trust") for Quarter and Year ended 31st March, 2023

- The above audited Consolidated Financial Information for the Quarter and Year ended 31st March, 2023 have been reviewed by the audit committee of Shrem Financial Pvt Ltd (Investment Manager to Shrem InvIT) and subsequently approved by the board of directors of the Investment Manager at its meeting held on 08th May, 2023.
- 2. The statutory auditors of the InvIT have carried out the audit of the consolidated financial information.
- 3. The Audited Consolidated Financial Information comprises of Consolidated Statement of profit and loss, explanatory notes thereto and the additional disclosures as required in paragraph 6 of Annexure A to the SEBI Circular no. CIR/IMD/DF/127/2016 dated 29th November 2016 ('SEBI Circular') for the quarter and year ended 31st March, 2023 being submitted by the Business Trust pursuant to the requirements of Regulation 23 of the SEBI (Infrastructure Investment Trusts) Regulations 2014, as amended from time to time read with SEBI circular.
- 4. The Figures for the last quarter of current year and previous year are the balancing figures between audited figure in respect of full financial year and published year to date figures upto the end of the third quarter of the current and previous financial year which were subject to limited review by the statutory auditor.
- 5. The Board of Directors of the Investment Manager have declared Seventh distribution of Rs. 2.700 per unit which comprises of Rs. 1.331 per unit as Return of Capital and Rs. 0.249 per unit as Interest and Rs. 1.120 per unit as Dividend in its meeting held on 08th May, 2023.
- 6. Shrem Infraventure Private Limited along with other Two Holding companies being the wholly owned subsidiaries of the Shrem InvIT had applied to the Hon'ble NCLT in the month of March 2022, a Scheme of Capital reduction. As per the Scheme, the shareholding layer of the Intermediary Holding companies was to be removed and the investments in SPVs held by these Intermediary Holding Companies was to be distributed to Shrem InvIT in consideration of the reduction in share capital and the Scheme shall be effective from the date on which certified copy of the order of the NCLT is filed with Registrar of companies (ROC).

The Company has received an approval from NCLT for Shrem Roadways Private Limited on 14th July 2022 and Shrem Tollways Private Limited on 21st July 2022.

During the quarter ended March 31, 2023, an approval from NCLT has been received for the scheme of capital reduction for Shrem Infraventure Private Limited on 03rd March, 2023 and Order of NCLT is filed with ROC on 21st March 2023.

Revised shareholding of Shrem InvIT into SPV is as under:-

(A) Direct Investment by InvIT in SPVs:-

- 1) Jalpa Devi Tollways Limited
- 2) Suryavanshi Infrastructure Private Limited (MPRDC)
- 3) DBL Bankhlafata Dogawa Tollways Limited (MPRDC)
- 4) DBL Jaora Sailana Tollways Limited (MPRDC)
- 5) DBL Nadiad Modasa Tollways Limited (GRDCL)*
- 6) DBL Mundargi Harapanahalli Tollways Limited (KRDCL)*
- 7) DBL Hassan Periyapatna Tollways Limited (KRDCL)*
- 8) DBL Hirekerur Ranibennur Tollways Limited (KRDCL)*
- 9) DBL Ashoknagar Vidisha Tollways Limited (MPRDC)
- 10) DBL Silwani Sultanganj Tollways Limited (MPRDC)
- 11) DBL Sitamau Suwasara Tollways Limited (MPRDC)
- 12) DBL Hata Dargawon Tollways Limited (MPRDC)
- 13) DBL Patan Rehli Tollways Limited (MPRDC)
- 14) DBL Mundi Sanawad Tollways Limited (MPRDC)
- 15) DBL Uchera Nagod Tollways Limited (MPRDC)
- 16) DBL Betul Sarni Tollways Limited (MPRDC)
- 17) DBL Tikamgarh Nowgaon Tollways Limited (MPRDC)
- 18) DBL Sardarpur Badnawar Tollways Limited (MPRDC)
- 19) DBL Lucknow Sultanpur Highways Limited (NHAI)
- 20) DBL Kalmath Zaraph Highways Limited (MoRTH)
- 21) DBL Mahagaon Yavatmal Highways Private Limited (NHAI)
- 22) DBL Yavatmal Wardha Highways Private Limited (NHAI)
- 23) DBL Wardha Butibori Highways Private Limited (NHAI)
- 24) DBL Tuljapur Ausa Highways Limited (NHAI)

Note: * Shrem InvIT's equity stake in aforesaid four entities marked with (*) is restricted to 74% in compliance with respective Concession Agreements, however 100% economic interest vests with and ensures to the benefit of the Trust.

7. Shrem InvIT has entered into a Term Sheet with Dilip Buildcon Limited (DBL) and DBL Infra Assets Limited (DIAL) to acquire 10 road assets (of which 8 road assets has been acquired by Shrem InvIT till 31st March,2023) owned by DBL and DIAL for a proposed consideration of Rs. 2,34,900 Lakhs. As per the Term Sheet the definitive agreements was executed on 3rd March, 2022 subject to necessary approvals from the lenders and the Authorities and the proposed consideration may undergo change based on outcome of final due diligence and other aspects in that regard.

During the quarter ended 31st December, 2022, The Trust acquired 4 SPV companies, as stated below for total consideration of Rs. 30,498.65 Lakhs. As at 31st October, 2022, the goodwill / gain from bargain purchase has been computed considering the equity value of the Project SPVs as at the acquisition date. Out of the total units of the InvIT, 2,55,48,886 units of Rs. 101.31/- each have been issued for consideration other than cash for the said transaction.

Name of SPV	Date of Acquisition	% of Acquisition
DBL Anandapuram Anakapalli Highways Private Limited (NHAI)	31st October 2022	100%
DBL Bellary Byrapura Highways Private Limited (NHAI)	31st October 2022	100%
DBL Gorhar Khairatunda Highways Private Limited (NHAI)	31st October 2022	100%
DBL Sangli Borgaon Highways Private Limited (NHAI)	31st October 2022	100%

During the quarter ended 31st March 2023, the Trust has acquired 4 SPV's for total consideration of Rs. 83,106.65 Lakhs for which, 7,93,75,980 units of shrem InvIT at price of Rs. 104.70 per unit have been issued. Details of SPV's are as below:

Name of SPV	Date of Acquisition	% of Acquisition
DBL Byrapura Challakere Highways Private Limited (NHAI)	31st March 2023	100%
DBL Rewa Sidhi Highways Private Limited (NHAI)	31st March 2023	49%
DBL Bangalore Nidagatta Highways Private Limited (NHAI)	31st March 2023	49%
DBL Chandikhole Bhadrak Highways Private Limited (NHAI)	24 th February 2023	49%

8. According to Companies (Share Capital and Debentures) Rules, 2014, As per sub rule (7) of Rule 18, company need to comply with the requirements with regard to Debenture Redemption Reserve (DRR) and Debenture Redemption Reserve shall be created out of profits of the company available for payment of dividend. As per the rule the adequacy of Debenture Redemption Reserve shall be 10% of the value of the outstanding debentures.

However, during the year ended 31st March, 2023, the Ten Subsidiaries have not created Debenture Redemption Reserve (DRR), three subsidiaries have partially created Debenture Redemption Reserve (DRR) due to losses or inadequacy of profit.

The company ensure that whenever company generate adequate profit, company shall create Debenture Redemption Reserve.

The trust has reviewed the future discounted cash flows of the intangible assets (Toll Collection Rights) and financial assets of the subsidiaries, the recoverable amount is higher than the carrying amount of the assets in the Financial Statements except for the Ten project assets and accordingly impairment in value of investments of Rs.15,123.95 Lakhs and Rs.3,127.74 Lakhs has been recognised in the statement of profit and loss for the year ended and quarter ended March 31, 2023 respectively. An amount of Rs.15,306.61 lakhs and Rs.17577.70 lakhs arising on account of diminution in value of investments at the time of transfer of SPVs from Holding company to Shrem Invit (as suitably explained in Note 6 above)

is also recognised in the statement of profit and loss for the quarter ended and year ended March 31, 2023 respectively.

9. Investors can view the results of the Trust on the Trust's website www.shreminvit.com or on National Stock Exchange (www.nseindia.com)



SHREM INVIT

SEBI Registration Number IN /InvIT/20-21/ 0017
STATEMENT OF CONSOLIDATED PROFIT AND LOSS ACCOUNT FOR THE QUARTER AND YEAR ENDED 31ST MARCH 2023

Additional Disclosures as Required by Paragraph 6 of Annexure A to the Sebi Circular No. CIR/IMD/DF/127/2016

10: Commitments and Contingent Liabilities

(Rs.in Lakhs)

Particulars	As at March 31, 2023 (Audited)	As at December 31, 2023 (Unaudited)	As at March 31, 2022 (Audited)
Capital Commitments	Refer Note 7 to the Financial information	Refer Note 6 to the Financial information	NIL
Contingent Liabilities	NIL	NIL	NIL

11: Statement of earning per unit

Particulars	Quarter ended 31st March 2023	Quarter ended 31st December 2022	Quarter ended 31st March 2022	Year Ended 31st March 2023	For the period 16th Sept 21 to 31st March 22
	Unaudited Refer (Note 4)	Unaudited	Unaudited Refer (Note 4)	Audited	Audited
Profit / (loss) for the period/year (Amount in Rs Lakhs)	8,581.14	19,592.84	14,965.54	48,399.85	29,196.01
Weighted Average number of units outstanding for computation of basic and diluted earning per unit (no in Lakhs) [Earnings per unit (basic and diluted) (Rs.per unit)#	4,462.63 1.92	4,096.43 4.78	3,904.70 3.83	4,462,63 10.85	

Earning per unit for the interim period is not annualized.

12: Related Parties Transactions

A. List of related parties of Shrem InvIT

Reporting Enterprise Shrem Invit



List of related parties as on 31st March 2023

1) List of related parties as per the requirements of Ind AS 24 - "Related Party Disclosures" and as per Regulation 2(1)(zv) of the SEBI InvIT Regulations

Associate Companies

DBL Chandikhole Bhadrak Highways Ltd (From 24th February 2023)

DBL Bangalore Nidagatta Highways Pvt Ltd (From 31st March 2023)

DBL Rewa Sidhi Highways Pvt Ltd (From 31st March 2023)

A) Parties to the InvIT

Shrem Infra Structure Private Limited (Sponsor)

Shrem Financial Private Limited (Investment Manager)

Axis Trustee Services Limited (Trustee)

Shrem Road Projects Private Limited (Project Manager)

B) Director of the parties to the trust specified in category II (A) above

(i) Shrem Infra Structure Private Limited (Sponsor)

Nitan Chhatwal

Smita Nitan Chhatwal

Krishani Nitan Chhatwal Shyam Sunder Malani

(ii) Shrem Financial Private Limited (Investment Manager)

Nitan Chhatwal

Smita Nitan Chhatwal

Nikhil Pareek

(iii) Shrem Road Projects Pvt. Ltd. (Project Manager)

Piyush Sheetalchand Jain

Vineet taparia

(iv) Axis Trustee Services Limited (Trustee)

Rajesh Kumar Dahiya

Ganesh Sankaran Director

Deepa Rath (MD & CEO)

C) Promoters of the parties to the trust specified in category II (A) above

(i) Shrem Infra Structure Private Limited (Sponsor)

Chhatwal Group Trust

Shrem Impex Pvt Ltd

(ii) Shrem Financial Private Limited (Investment Manager)

Chhatwal Group Trust

Nitan Chhatwal

Hitesh Chhatwal

(iii) Shrem Road Projects Pvt. Ltd. (Project Manager)

Chhatwal Group Trust

Nitan Chhatwal

Hitesh Chhatwal


d) Entity having significant influence

Shrem Investment Private Limited

R S Infra Advisors and Consultant LLP

e) Directors and KMP having significant Influence over entity

Shrem Enterprises Private Limited (formerly known as Shrem Offshore Wind private Limited)



(b) Transactions with the related parties:

Sr No	Transactions	Name of Related Parties	Quarter ended 31st March 2023	Quarter ended 31st December 2022	Quarter ended 31st March 2022	Year Ended 31st March 2023	For the period 16th Sept : to 31st March 22
	, (disaction)		Unaudited Refer (Note 4)	Unaudited	Unaudited Refer (Note 4)	Audited	Audited
1	Income						
	Interest income on Loan and advance	Associate					
	44,444	DBL Bangalore Nidagatta Highways Pvt Ltd	0.00	100		0.00	
		DBL Chandikhole Bhadrak Highways Ltd	109.80		119	109.80	
		DBL Rewa Sidhi Highways Private Limited	0.00			0.00	
	Interest Income on NCDs	Associate	450.00			158.00	
		DBL Chandikhole Bhadrak Highways Ltd DBL Rewa Sidhi Highways Private Limited	158.00 48.24	3		48.24	
		DBL Bangalore Nidagatta Highways Pvt Ltd	91.89			91.89	
		DDL Daligasia Maagatta Mg/mayo (11 a.e.	298.13			298.13	
2	Expenses						
2	Investment manager fees	Investment Manager					
	, , , , , , , , , , , , , , , , , , ,	Shrem Financials Private Limited	359.75	313.15	307.12	1,247.90	627
			359.75	313,15	307.12	1,247.90	627
	Other Support services	Investment Manager					200
		Shrem Financials Private Limited		- :			2,591 2,591
	Project Management Services	Project Manager		20000	None	1000	
		Shrem Road Projects Private Limited	179.87 179.87	156.58 156.58	153.56 153.56	623.95 623.95	
			175.87	130.35	133.30	025.55	010
3	Loan Taken	Investment Manager					
		Shrem Financials Private Limited	-	-	*	N-1	
		Sponsor Shrem Infrastructure Pvt Itd	4		40.99		5,421.
					40.99		5,421.
4	Loan Given						
*	Loan Given	Investment Manager					
		Shrem Financials Private Limited	₽.	-	252.24	-	5,959
		Sponsor					
		Shrem Infrastructure Pvt Itd	7		-		
		Associate					
		DBL Chandikhole Bhadrak Highways Ltd	8,550.00			8,550.00	
		DBL Bangalore Nidagatta Highways Pvt Ltd DBL Rewa Sidhi Highways Pvt Ltd	0.66 0.33	*		0.66 0.33	
		DBL Newa Sidili riigiways PVI Lid	0.33			0.55	
(Z)	the second		8,550.99		252.24	8,550.99	5,959
5	Loan Repayment	Investment Manager Shrem Financials Private Limited			672.06		5,639
		Sponsor	*		672.06		3,039.
		Shrem Infrastructure Pvt Itd		-	40.99		23,553.
		CINLPRI	- 4		713,05	3-1	29,193

Sr No	Transactions	Name of Related Parties	Quarter ended 31st March 2023	Quarter ended 31st December 2022	Quarter ended 31st March 2022	Year Ended 31st March 2023	For the period 16th Sept 21 to 31st March 22
			Unaudited Refer (Note 4)	Unaudited	Unaudited Refer (Note 4)	Audited	Audited
6	Issue of Unit Capital	Sponsor Shrem Infrastructure Pvt Itd		1		12	2,45,524.03
		And the other way is a second					31,235.03
		Shrem Investments Private Limited	-				26,300.96
		Chhatwal Group Trust RS Infra Advisors and Consultants LLP	-5"	10	1	2	26,160.30
		Nitan Chhatwal	-	100		12	624.84
		Hitesh Chhatwal	ĝ		1.5		624.84
		Directors and KMP having significant Influence over entity Shrem Enterprises Private Limited (formerly known as Shrem Offshore Wind private Limited)	22,198.32	61,525.41	1	83,723.73	
			22,198.32	61,525.41		83,723.73	3,30,470.00
		DBL Chandikhole Bhadrak Highways Ltd DBL Bangalore Nidagatta Highways Pvt Ltd DBL Rewa Sidhi Highways Pvt Ltd	2,450.00 8,149.68 5,527.20 16,126.88	2 2		2,450.00 8,149.68 5,527.20 16,126.88	
8	Investment Made In NCD's	Associate DBL Chandikhole Bhadrak Highways Ltd DBL Bangalore Nidagatta Highways Pvt Ltd	62,349.00 99,455.00	7	1	62,349.00 99,455.00	4
		DBL Rewa Sidhi Highways Pvt Ltd	45,147.00 2,06,951.00	7		45,147.00 2,06,951.00	
9	Redemption of Investment in NCD's	Associate DBL Chandikhole Bhadrak Highways Ltd	5,200,00			5,200.00	
		DDE CHARDINIDIE DIAGIAN HIGHWAYS ELG	5,200.00			5,200.00	
10	NCD transfer to INVIT	Sponsor Shrem Infrastructure Pvt Itd	+	144			17,200.00 28,300.00 11,700.00
			4.				57,200.00
11	Repaid advance by parties	Sponsor Shrem Infrastructure Pvt Itd					10,575.00
- 1	repaid advance by parties	Surent mirastructure FVL Ita		-			10,575.00
							.0,0,0,



Sr No	Transactions	Name of Related Parties	Quarter ended 31st March 2023	Quarter ended 31st December 2022	Quarter ended 31st March 2022	Year Ended 31st March 2023	For the period 16th Sept 2 to 31st March 22
3177			Unaudited Refer (Note 4)	Unaudited	Unaudited Refer (Note 4)	Audited	Audited
12	Return of Unit Capital	Sponsor	Cucour	0.000.20	54.54.	0.2.00	0.00040
		Shrem Infrastructure Pvt Ltd	6,263.44	4,220.56	3,815.74	24,284.90	8,669.16
		Directors and KMP having significant Influence over Shrem Enterprises Private Limited (formerly known	entity				
		as Shrem Offshore Wind Private Limited)	1,561.97			1,561.97	
		Nitan Chhatwal	16.07	10.74	9.71	61.93	22.06
		Smita Nitan Chhatwal	5.14	3.44	3.11	19.83	7.00
		Shrem Investment Private Limited	803.36	536,93	485.43	3,096.02	1,102.87
		Nitan Chhatwal (on behalf of CGT)	702.18	469.30	408.75	2,706.07	928.66
		Hitesh Chhatwal	16.07	10.74	9.71	61.93	22.06
		R S Infra Advisors and Consultant LLP	672.84	449.70	406.56	2,593.01	923.69
		The state of the s	10,041.08	5,701.41	5,139.02	34,385.67	11,675.5
13	Dividend Paid to Unitholders	Sponsor					
		Shrem Infrasturcture Pvt Ltd	983.84	2,455.24	3,069.05	3,439.08	7,979,5
		Directors and KMP having significant Influence over Shrem Enterprises Private Limited (formerly known	entity				
		as Shrem Offshore Wind Private Limited)	245.35		-	245.35	
		Nitan Chhafwal	2.52	6.25	7.81	8.77	20.3
		Smita Nitan Chhatwal	0.81	2.00	2.50	2.81	6.50
		Shrem Investment Private Limited	126.19	312.35	390.44	438.54	1,015.1
		Nitan Chhatwal (on behalf of CGT)	110.30	273.01	328.76	383.31	854.78
		Hitesh Chhatwal	2.52	6.25	7.81	8.77	20.3
		R S Infra Advisors and Consultant LLP	105.69	261.60	327.00	367.29	850.2
		It 5 little /14/12912 and Colloctain Let	1,577.22	3,316.70	4,133.38	4,893.92	10,746.7
				2,44,444			
14	Interest to unit holder	Sponsor					
		Shrem Infrasturcture Pvt Ltd	1,032.54	1,917.54	1,586.09	6,222,92	1,688.22
		Directors and KMP having significant Influence over	entity				
		Shrem Enterprises Private Limited (formerly known					
		as Shrem Offshore Wind Private Limited)	257.49		144	257.49	
		Nitan Chhatwal	2.65	4.88	4.04	15.86	4.30
		Smita Nitan Chhatwal	0.85	1.56	1.29	5.07	1.3
		Shrem Investment Private Limited	132.44	243.95	201.78	792.74	214.7
		Nitan Chhatwal (on behalf of CGT)	115.76	213.22	169.90	692.90	180.8
		Hitesh Chhatwal	2.65	4.88	4.04	15.86	4.30
		R S Infra Advisors and Consultant LLP	110.92	204.31	169.00	663.95	179.88
		I) w mina mayladia pila colladitalit kai	1,655.30	2,590.34	2,136.13	8,666.79	2,273.6



(c) Balances due from/to the related parties:

Sr No	Narration	Name of Related Parties	As at 31st March 2023	As at 31st December 2022	As at 31st March 2022
20.00	100,000	1,000,000,000,000	Audited	Unaudited	Audited
- f	Trade Payable	Project Manager			
		Shrem Road Projects Private Limited	83.32		189.6
		Investment Manager			
		Shrem Financials Private Limited	161.64		
			244.96	•	189.6
2	Investment	In Equity			
		Associate			
		DBL Bangalore Nidagatta Highways Pvt Ltd	8,149.68		
		DBL Chandikhole Bhadrak Highways Ltd	2,450.00	.5	9
		DBL Rewa Sidhi Highways Pvt Ltd	5,527.20	101	
			16,126.88		-
		In NCD			
		Associate			
		DBL Bangalore Nidagatta Highways Pvt Ltd	99,455.00	· +	~
		DBL Chandikhole Bhadrak Highways Ltd	57,149.00		
		DBL Rewa Sidhi Highways Pvt Ltd	45,147.00		
			2,01,751.00		•
3	Trade Receivables & Interest Receivables	Associate			
		DBL Chandikhole Bhadrak Highways Ltd	267.80	1	
		DBL Bangalore Nidagatta Highways Pvt Ltd	91.89	-	
		DBL Rewa Sidhi Highways Pvt Ltd	48.24	:	
		3 T. 1947 (14 14 14 14 14 14 14 14 14 14 14 14 14 1	407.92		
4	Loans and Advances	Associate			
		DBL Chandikhole Bhadrak Highways Ltd	8,550.00		
		DBL Bangalore Nidagatta Highways Pvt Ltd	0.66	12	-
		DBL Rewa Sidhi Highways Pvt Ltd	0.33		
		And the Assessment of the State	8,550.99		-



Shrem InvIT Statement of Net Distributable Cash Flows (NDCFs) for the period from 01.01.2023 to 31.03.2023

Description	Amount (In Lakhs)
Cash flows received from Portfolio Assets in form of Interest and Contribution Expenses	10,896.82
Net Cash flows received from the Portfolio Assets towards the repayment of the debt given to the Portfolio Assets by Shrem InvIT	21,140.03
Cash flows received from the Portfolio Assets in form of Dividend	6,225.00
Any other income received at the Shrem InvIT level and not captured above, including but not limited to interest/return on surplus cash invested by Shrem InvIT	1,208.03
Amount set aside for contingencies no longer required	14,053.08
Total cash inflow at the Shrem InvIT Level (A)	53,522.97
Less: Net cash outflow to Holdcos being subsidiaries of InvIT.	
Less: Net cash outflow to SPVs in the form of temporay advances.	7,084.32
Less: Any payment of fees, interest and expense incurred at the Shrem InvIT level, including, but not limited to the fees of the Investment Manager and Trustee	9,728.54
Less: Creation of Additional DSRA	825.00
Less: Amount set aside/invested for fresh investment in accordance with Regulation 18(4) of the InvIT Regulations and investment policy	12,185.73
Less: Liquidity Reserve balance created at InvIT (for SPVs)	4
Less: Repayment of external debt at the Shrem InvIT level and at the level of any of the underlying, portfolio assets/ special purpose vehicles (Excluding refinancing)	8,684.00
Less: Amount set aside for other contingencies	
Total cash Outflows/ retention at the Shrem InvIT level (B)	38,507.60
Net Distributable Cash Flows (C)=(A-B)	15,015.37



Particulars	Total 32 SPVs and 3 Subsidiaries	JDTL	LS	YW	TA	WB	KZ	MY	Hassa n	Hireke rur	Mund argi	Suryav anshi	nagar	Nadia d Modas a	Betul Sarni
Profit after tax as per Statement of profit and loss/income and expenditure		44.4	3.000		4 574 50	2050.04	1 345 34	3 000 70	337.55	261.63	286.80	99.66	28.77	130.10	(112.00)
(standalone) (A)	18,963.80	386.69	1,960.76	1,925,55	1,571.68	2,068.94	1,315.21	2,060.70	337.55	261.63	286.80	99.66	28.77	130.10	(112.00)
Add: Depreciation and amortisation as per Statement of profit and loss/income and expenditure	1,422.89	837.74			- 2							44.88	21.18		213,59
Add/less: Loss/gain on sale of infrastructure assets Add: Net proceeds (after applicable taxes) from sale of infrastructure assets adjusted															
for the following:	- :			-					-					-	
related debts settled or due to be settled from sale proceeds;					-				-			-		-	
directly attributable transaction costs;				_	-				-	-				-	
proceeds reinvested or planned to be reinvested as per Regulation 18(7)(a) of the							0.011	10000	1			-			
InvIT Regulations	-	-		-					-	-					-
Add: Net proceeds (after applicable taxes) from sale of infrastructure assets not distributed pursuant to an earlier plan to re-invest, if such proceeds are not intended to be invested subsequently.															
[Less: Capital expenditure, if any]															
Add/less: Any other item of non-cash expense / non cash income (net of actual cash								10							
flows for these items), including but not limited to any decrease/increase in carrying amount of an asset or a liability recognised in the	*			=					-						
statement of profit and loss account on measurement of the asset or the liability at fair value;															
interest cost as per effective interest rate method [(difference between accrued)	7						111								
and actual paid)];	•													-	
deferred tax, lease rents etc.;	1 = -				h z z z										
unwinding of interest cost on interest free loan or other debentures;		-					1 2								
portion reserve for major maintenance of InvIT assets which has not been accounted for in profit and loss statement;							- 11			14.14				1	- 44
reserve for debenture/ loan redemption (Excluding any reserve required by any law or as per lender's agreement)]										11 11 11	1.27		11 11	11	
any amount to be kept aside as required by lenders															
							1								
Excess Liquidity Reserve credited post keeping aside buffer as required by lenders										-			1 197		
Net amount kept aside/utilised for mitigating other obligations and contingencies	1,071.64	305.95	74.50	(0.65)	78.88	91.52	(25.81)	53.51	(19.34)	(28.71)	(187.89)	25.09	(3.42	(55.56)	97.06
Less: Repayment of external debt (principal) / redeemable preference shares / debentures, etc. ((Excluding refinancing) / net cash set aside to comply with DSRA		7-1-1								-1	- 1				
requirement under loan agreements]	(0.00)				1										
Add/Less: Change in working capital excluding interest payable to Trust	(21,548.15)	779.82	(5,547.79)	941.42	(1,511.88)	(2,551.40)	1,379.38	(2,753.03)	677.15	979.90	952.05	(69.63)	250.08	1,289.03	(878.68)
Add: Interest on loans payable to Trust;	14,308.31	(2.97)	3,147.53	433.69	351.32	235.94	24.08	533.82	8.50	22.13	4,95	1	(2.98	2,47	670.71
Add: Change in Share Capital															
Add: Net amount invested by the Trust in the project entity for service of debt or interest, through internal accruals to the extent allowed under the InvIT Regulations.	6,570.00		365.00		130.00	155.00		105.00							20.00
Add: Paid to the Trust for Interest and Contribution Expenses	9,638.13	1,594.55	70.52	366.28	7.73	100.32	1,431.64	50.33	434.10	348.42	210.67	22.31	188.67	97.72	141.89
Add: Other items of Cash Receipts not eligible to be credited in Statement of Profit 8 Loss							2								
Less: Other items of Cash Payments not eligible to be debited in Statement of Profit														-	
& Loss Add/less: Any other item of non-cash expense / non-cash income (net of actual cash	-						-							-	
flows for these items) or any other income/expense or adjustments not considered for the calculation of profit after tax, if deemed necessary by the Investment		- =													. 11
Manager, after the [InviT Closing Date].															
Less: GST on Interest received and earmarked for mitigating obligation subsequently	FINE PARK				-										
Add/Less: Net Amount received from/paid to Hold Co. for discharge of any dues	- (E)		4 000 000		Inter set	4 000 000	0.000.00	In can are	4 600 60	4 004 97	670.77	22.55	453.55	1 222 66	264.57
Total Adjustments (B)	11,462.81	3,515.09	(1,890.25)	1,740.73	(943.95)	(1,968.62)	2,809.29	(2,010.36)	1,100.40	1,321.73	979.78	22.64	453.54		
Net Distributable Cash Flows (C)=(A+B)	30,426.62	3,901.78	70.51	3,666.28	627.74	100.32	4,124.50	50.34	1,437.95	1,583.36	1,266.58	122.31	482,30	1,463.76	152.57
Use of Opening Balance	7,835.50		1			***					4 200 00	400.04	402.20	1 452 75	450.00
Net Paid to InvIT	38,262,11	3,901.78	70.51	3,666.28	- 627.74	100.32	4,124,50	50,34	1,437.95	1,583.36	1,266.58	122.31	482.30	1,463.76	152.57

Particulars	Bankhl afata Dogaw	Hata	Sardar pur	Silwan i	Sitama u	Tikam garh	Patan	Mundi	Jaora	Uchera	Anand apura m	Bellary	Gorhar	Sangli	Shrem Roadw ays	Shrem Tollwa Y
Profit after tax as per Statement of profit and loss/income and expenditure	а										1		L			
(standalone) (A)	113.98	62.17	(87.47)	167,71	105.73	191.23	145.95	129.37	158.85	248.75	2,129.85	1,139.19	782.22	1,358.11	(1.64)	(0.01)
Add: Depreciation and amortisation as per Statement of profit and loss/income and expenditure		22.86	32.34	17.60	37.00	24.75	101.71	48.89		19.46	2,223.03	2,133.13	702.22	1,530.11	0.37	(0,01)
Add/less: Loss/gain on sale of infrastructure assets				27100	57.00	24.75	101.71	40.03		13.40					0.37	-
Add: Net proceeds (after applicable taxes) from sale of infrastructure assets adjusted for the following:	1 = 1											1			7.5	
 related debts settled or due to be settled from sale proceeds; 								-				7.5				
directly attributable transaction costs;				-												_
proceeds reinvested or planned to be reinvested as per Regulation 18(7)(a) of the InvIT Regulations	-	= =				TEL										
Add: Net proceeds (after applicable taxes) from sale of infrastructure assets not distributed pursuant to an earlier plan to re-invest, if such proceeds are not intended to be invested subsequently.																
[Less: Capital expenditure, if any]				1	7											
Add/less: Any other item of non-cash expense / non cash income (net of actual cash flows for these items), including but not limited to												1				
 any decrease/increase in carrying amount of an asset or a liability recognised in the statement of profit and loss account on measurement of the asset or the liability at fair value; 								=								7-11
 interest cost as per effective interest rate method [(difference between accrued and actual paid)]; 		-										- 11				
deferred tax, lease rents etc.;						-						-				
 unwinding of interest cost on interest free loan or other debentures; 					_	-	-			-						
portion reserve for major maintenance of InvIT assets which has not been accounted for in profit and loss statement;																
 reserve for debenture/ loan redemption (Excluding any reserve required by any law or as per lender's agreement)) 													-			
 any amount to be kept aside as required by lenders 					1											
Excess Liquidity Reserve credited post keeping aside buffer as required by lenders						l. aci										
Net amount kept aside/utilised for mitigating other obligations and contingencies	(12.73)	(0.44)	15.94	(3.75)	57.96	28.45	10.85	48.84	2.44	****	7 177	12712	17000	Section 25		
Less: Repayment of external debt (principal) / redeemable preference shares / debentures, etc. ([Excluding refinancing) / net cash set aside to comply with DSRA requirement under loan agreements)	(22.73)	(0,44)	25.54	(3,73)	37.30	26.43	10.85	48.84	3.27	636.88	66.55	37.62	430.15	1,040.94	4.16	35.84
Add/Less: Change in working capital excluding interest payable to Trust	568.14	220.78	(138.35)	666.39	217.88	(362.52)	1,427.58	(257.12)	(403.26)	(256.31)	15 4 40 031	(0.00)				-
Add: Interest on loans payable to Trust;	180.24	44.20	154.54	42.99	42.06	123.86	1,427.30	126.80	128.14		(6,149.97)	794.60	(2,660.48)	(4,563,39)	647.10	(35.82)
Add: Change in Share Capital	200.2	71120	154.54	42.33	42.00	123.80		120.80	120.14	6.67	3,638.57	778.58	1,448.11	2,164.35		
Add: Net amount invested by the Trust in the project entity for service of debt or interest, through internal accruals to the extent allowed under the InvIT Regulations.	91.00		23.00	45.00		7.0	8.00		113.00		315.00					
Add: Paid to the Trust for Interest and Contribution Expenses Add: Other items of Cash Receipts not eligible to be credited in Statement of Profit &	0.86	312.86	21.65	28.32	23.06	85.69	1,37	60.89	1.25	54.99	964.60	1,639.32	548.45	829.56	0.03	0.03
Loss Less: Other items of Cash Payments not eligible to be debited in Statement of Profit	-													Z - 10		
& Loss Add/less: Any other item of non-cash expense / non-cash income (net of actual cash																
flows for these items) or any other income/expense or adjustments not considered for the calculation of profit after tax, if deemed necessary by the investment Manager, after the [InviT Closing Date].						. = 1				II					II	
Less: GST on Interest received and earmarked for mitigating obligation subsequently		===1														
Add/Less: Net Amount received from/paid to Hold Co. for discharge of any dues	0000					5.0					= ====					
Total Adjustments (B)	827.51	600,26	109.12	796.55	377.96	(99,77)	1,549.51	28.30	(157.61)	461.69	(1,165.25)	3,250.13	(233.77)	(528.54)	651.67	0.04
Net Distributable Cash Flows (C)=(A+B)	941.49	662.44	21.65	964.26	483.69	91.46	1,695.47	157.67	1.24	710,44	964.60	4,389.32	548.45	829.56	650.03	0.04
Use of Opening Balance	1:11		K 1	-		1	7 .	-	-		204,00	4,505.52	340,43	023,30	030,03	0.03
Net Paid to InvIT	941.49	662,44	21,65	964.26	483.69	91.46	1,695.47	157.67	1.24	710.44	964.60	4,389,32	548.45	829.56	650.03	0.03

(Rs in Lakhs)

	1			(no m	Lakns)
Particulars	Shrem Infrave nture	ore	Byrapu ra Challak ere	Chandi khole Bhadra k	Rewa Sidhi
Profit after tax as per Statement of profit and loss/income and expenditure					
(standalone) (A)	(2.21)				
Add: Depreciation and amortisation as per Statement of profit and loss/income and expenditure	0.53				
Add/less: Loss/gain on sale of infrastructure assets Add: Net proceeds (after applicable taxes) from sale of infrastructure assets adjusted for the following:					
 related debts settled or due to be settled from sale proceeds; 					
directly attributable transaction costs;					
 proceeds reinvested or planned to be reinvested as per Regulation 18(7)(a) of the InvIT Regulations 		-			
Add: Net proceeds (after applicable taxes) from sale of infrastructure assets not distributed pursuant to an earlier plan to re-invest, if such proceeds are not intended to be invested subsequently.					
[Less: Capital expenditure, if any]					
Add/less: Any other item of non-cash expense / non cash income (net of actual cash flows for these items), including but not limited to					
 any decrease/increase in carrying amount of an asset or a liability recognised in the statement of profit and loss account on measurement of the asset or the liability at fair value; 					
 Interest cost as per effective interest rate method [(difference between accrued and actual paid)]; 				i = r	
deferred tax, lease rents etc.;					
unwinding of interest cost on interest free loan or other debentures;					-
 portion reserve for major maintenance of InviT assets which has not been accounted for in profit and loss statement; reserve for debenture/ loan redemption (Excluding any reserve required by any law 					
or as per lender's agreement)]					
any amount to be kept aside as required by lenders					
Excess Liquidity Reserve credited post keeping aside buffer as required by lenders				1	11 1
Net amount kept aside/utilised for mitigating other obligations and contingencies Less: Repayment of external debt (principal) / redeemable preference shares /	1.48	(107.65)	(801.87)	(813.10)	(12.89
debentures, etc. [(Excluding refinancing) / net cash set aside to comply with DSRA requirement under loan agreements]		71			
Add/Less: Change in working capital excluding interest payable to Trust	0.20				(5,200.00
Add: Interest on loans payable to Trust;				1	Topicanon
Add: Change in Share Capital					
Add: Net amount invested by the Trust in the project entity for service of debt or interest, through internal accruals to the extent allowed under the inviT Regulations.					5,200.00
Add: Paid to the Trust for Interest and Contribution Expenses	0.03				
Add: Other items of Cash Receipts not eligible to be credited in Statement of Profit & Loss					
Less: Other items of Cash Payments not eligible to be debited in Statement of Profit & Loss					
Add/less: Any other item of non-cash expense / non-cash income (net of actual cash flows for these items) or any other income/expense or adjustments not considered for the calculation of profit after tax, if deemed necessary by the Investment Manager, after the (InvIT Closing Date).					
Less: GST on Interest received and earmarked for mitigating obligation subsequently	NL Pas			1	
Add/Less: Net Amount received from/paid to Hold Co. for discharge of any dues Total Adjustments (B)	2.24	(107.65)	(801.87)	(813.10)	(12.89
Net Distributable Cash Flows (C)=(A+B)	0.03	(107.65)	(801.87)	(813.10)	
Use of Opening Balance	10	107.65	1,701.87	6,013.10	12.89
Net Paid to InvIT	0.03	7	900.00	5,200.00	0.00

Shrem InvIT Statement of Net Distributable Cash Flows (NDCFs) for the period from 01.01.2023 to 31.03.2023

ADDITIONAL DISCLOSURES AS REQUIRED BY PARAGRAPH 6 OF ANNEXURE A TO THE SEBI CIRCULAR NO. CIR/IMD/DF/127/2016

(In Lakhs)

Statement of Net Distributable Cash Flows (NDCFs) of Shrem InvIT

Description	Quarter ended 31 March, 2023	Quarter ended 31 December 2022	Quarter ended 31 March, 2022*	Year ended 31st March, 2023	Year ended 31st March, 2022*
Opening balance of Cash and Cash Equivalents	- V				
Cash flows received from Portfolio Assets in form of Interest and Contribution Expenses	10,896.82	10,149.99	10,790.32	39,690.16	21,114.38
Net Cash flows received from the Portfolio Assets towards the repayment of the debt issued to the Portfolio Assets by Shrem InvIT	21,140.03	32,080.00	19,414.88	87,509.62	72,366.95
Cash flows received from the Portfolio Assets in form of Dividend	6,225.00	1,926.06		12,055.76	12,690.28
Any other income received at the Shrem InvIT level and not captured above, including but not limited to interest/return on surplus cash invested by Shrem InvIT	1,208.03	1,136.01	448.69	4,017.44	846.82
Amount set aside for contingencies no longer required	14,053.08	•		14,053.08	
Total cash inflow at the Shrem InvIT Level (A)	53,522.97	45,292.06	30,653.88	1,57,326.06	1,07,018.43
Less: Distribution made					9
Less: Net cash outflow to Holdcos being subsidiaries of InvIT.	- A	0.03		0.03	8,680.49
Less: Net cash outflow to SPVs in the form of temporay advances.	7,084.32	6,518.75	571.70	15,192.01	7,399.73
Less: Any payment of fees, interest and expense incurred at the Shrem InvIT level, including, but not limited to the fees of the Investment Manager and Trustee	9,728.54	8,702.27	6,005.00	30,788.40	17,390.74
Less: Amount set aside/invested for fresh investment in accordance with Regulation 18(4) of the InvIT Regulations and investment policy	12,185.73	4,615.07		16,800.80	
Less: Creation of Additional DSRA	825.00			825.00	489.37
Less: Repayment of external debt at the Shrem InvIT level and at the level of any of the					
underlying, portfolio assets/ special purpose vehicles (Excluding refinancing)	8,684.00	7,498.03	5,490.72	28,535.03	15,793.72
Less: Amount set aside for other contingencies		1,748.44	5,294.87	6,431.83	14,810.60
Total cash Outflows/ retention at the Shrem InvIT level (B)	38,507.60	29,082.60	17,362.28	98,573.10	64,564.65
Net Distributable Cash Flows (C)=(A-B)	15,015.37	16,209.46	13,291.60	58,752.96	42,453.78

^{*} Previous year figures has been reclassified/regrouped wherever necessary.



Statement of Net Distributable Cash Flows (NDCFs) of SPVs under Shrem InvIT for the period from 01.01.2023 to 31.03.2023

Statement of Net Distributable Cash Flows (NDCFs) of Shrem InvIT dalpa Devi Tollways Limited (SPV)

Description	Quarter ended 31 March, 2023	Quarter ended 31 December 2022	Quarter ended 31 March, 2022	Year ended 31st March, 2023	Year ended 31st March, 2022
Profit after tax as per Statement of profit and loss/income and expenditure (standalone) (A)	386.69	90.89	479.16	590.81	450.73
Add: Depreciation and amortisation as per Statement of profit and loss/income and expenditure	837.74	856.35	837.97	3,397.49	1,744.40
Add/less: Loss/gain on sale of infrastructure assets					
Add: Net proceeds (after applicable taxes) from sale of infrastructure assets adjusted for					12.77 1 2
the following:				- 1	
•related debts settled or due to be settled from sale proceeds;			-		1 (\$1.2)
directly attributable transaction costs;			T		V 1,000 1
 proceeds reinvested or planned to be reinvested as per Regulation 18(7)(a) of the InvIT Regulations 			7.1		idy .
Add: Net proceeds (after applicable taxes) from sale of infrastructure assets not distributed pursuant to an earlier plan to re-invest, if such proceeds are not intended to be invested subsequently.					The second secon
[Less: Capital expenditure, if any]				1.401	
Add/less: Any other item of non-cash expense / non cash income (net of actual cash flows					
for these items), including but not limited to					t in a
 any decrease/increase in carrying amount of an asset or a liability recognised in the statement of profit and loss account on measurement of the asset or the liability at fair value; 				_	
• interest cost as per effective interest rate method [(difference between accrued and					7.0
actual paid)];					74 B
deferred tax, lease rents etc.;			-		- 1 1/2/V+1 - 1
unwinding of interest cost on interest free loan or other debentures;				-	main a literature in
portion reserve for major maintenance of InvIT assets which has not been accounted for					7.00
in profit and loss statement;				160	
 reserve for debenture/ loan redemption (Excluding any reserve required by any law or as per lender's agreement)] 				-	7m - Vinis Vic.
any amount to be kept aside as required by lenders					(415.20
• Excess Liquidity Reserve credited post keeping aside buffer as required by lenders					416.20
Net amount kept aside/utilised for mitigating other obligations and contingencies	305.95	(294.79)		(71.08)	. (900.90)
Less: Repayment of external debt (principal) / redeemable preference shares /					1 1 1000 10
debentures, etc. [(Excluding refinancing) / net cash set aside to comply with DSRA requirement under loan agreements]					- C
Add/Less: Change in working capital excluding interest payable to Trust	779.82	1,087.58	(785.51)	3,542.70	(1,269.64
Add: Interest on loans payable to Trust;	(2.97)	144.96	12.51	323.44	1,148.78
Add: Change in Share Capital	, , , ,				and margin to
Add: Net amount invested by the Trust in the project entity for service of debt or					7
interest, through internal accruals to the extent allowed under the InvIT Regulations.			•	-	lanking m
Add: Paid to the Trust for Interest and Contribution Expenses	1,594.55	1,499.79	2,501.65	6,510.62	4,134.61
Add: Other items of Cash Receipts not eligible to be credited in Statement of Profit & Loss					
Less: Other items of Cash Payments not eligible to be debited in Statement of Profit &			7.	2	
Loss Add/less: Any other item of non-cash expense / non-cash income (net of actual cash					
flows for these items) or any other income/expense or adjustments not considered for					V.85. L
the calculation of profit after tax, if deemed necessary by the Investment Manager, after			(E = 1)		. 40%-14
the [InvIT Closing Date].					- 3(1)% to
Less: GST on Interest received and earmarked for mitigating obligation subsequently					4 a ^(t) to (t)
Add/Less: Net Amount received from/paid to Hold Co. for discharge of any dues					(2, 169.1 a 9,579.70
Total Adjustments (B)	3,515.09	3,293.91	2,566.63	13,703.17	14,436.96
Net Distributable Cash Flows (C)=(A+B)	3,901.78	3,384.79	3,045.79	14,293.98	14,857.69
Use of Opening Balance	-		7,000		1,287:76
Net Paid to InvIT	3,901.78	3,384.79	3,045.79	14,293.98	16,175.45
					ASTERNATION OF THE PERSON OF T

Statement of Net Distributable Cash Flows (NDCFs) of SPVs under Shrem InvIT for the period from 01.01.2023 to 31.03.2023 Statement of Net Distributable Cash Flows (NDCFs) of Shrem InvIT DBL Lucknow Sultanpur Highways Limited (SPV)

Description	Quarter ended 31 March, 2023	Quarter ended 31 December 2022	Quarter ended 31 March, 2022	Year ended 31st March, 2023	Year ended 31st March, 2022
Profit after tax as per Statement of profit and loss/income and expenditure (standalone) (A)	1,960.76	2,723.75	1,631.40	7,889.79	2,750.44
Add: Depreciation and amortisation as per Statement of profit and loss/income and					
expenditure		14			
Add/less: Loss/gain on sale of infrastructure assets	• 0				
Add: Net proceeds (after applicable taxes) from sale of infrastructure assets adjusted for					
the following:	•		A	•	
related debts settled or due to be settled from sale proceeds;				-	•
directly attributable transaction costs;			1 ·	•	
 proceeds reinvested or planned to be reinvested as per Regulation 18(7)(a) of the InvIT 					
Regulations			•		•
Add: Net proceeds (after applicable taxes) from sale of infrastructure assets not					
distributed pursuant to an earlier plan to re-invest, if such proceeds are not intended to be					
invested subsequently.	•		•	•	•
[Less: Capital expenditure, if any]			-	•	•
Add/less: Any other item of non-cash expense / non cash income (net of actual cash flows			-		
for these items), including but not limited to					1.0
 any decrease/increase in carrying amount of an asset or a liability recognised in the 					
statement of profit and loss account on measurement of the asset or the liability at fair	- 51				
value;	-		· /•	10 April	
 interest cost as per effective interest rate method [(difference between accrued and 					
actual paid)];					
deferred tax, lease rents etc.;	-		-		
 unwinding of interest cost on interest free loan or other debentures; 				19.1	
· portion reserve for major maintenance of InvIT assets which has not been accounted for					
in profit and loss statement;					
• reserve for debenture/ loan redemption (Excluding any reserve required by any law or as					
per lender's agreement)]	-		-		-
any amount to be kept aside as required by lenders			·		(113.57
Excess Liquidity Reserve credited post keeping aside buffer as required by lenders			_	-	113.57
X (4)	80000		32,125.22	44.0	3.000.0
 Net amount kept aside/utilised for mitigating other obligations and contingencies 	74.50	(79.01)	2,976.63	(6.44)	2,476.13
Less: Repayment of external debt (principal) / redeemable preference shares /					
debentures, etc. [(Excluding refinancing) / net cash set aside to comply with DSRA					10.000
requirement under loan agreements]	*		-	-	(60,089.35
Add/Less: Change in working capital excluding interest payable to Trust	(5,547.79)	(320.42)	(4,014.69)	(9,259.82)	857.52
Add: Interest on loans payable to Trust;	3,147.53	1,297.67	1,811.91	8,818.97	2,416.68
Add: Change in Share Capital					
Add: Net amount invested by the Trust in the project entity for service of debt or interest,					
through internal accruals to the extent allowed under the InvIT Regulations.	365.00	379.00	•	785.00	2.00
Add: Paid to the Trust for Interest and Contribution Expenses	70.52	3,834.12	717.45	6,943.10	3,319.00
	(many				
Add: Other items of Cash Receipts not eligible to be credited in Statement of Profit & Loss	•				-
Less: Other items of Cash Payments not eligible to be debited in Statement of Profit &					
Loss			•		
Add/less: Any other item of non-cash expense / non-cash income (net of actual cash flows for these items) or any other income/expense or adjustments not considered for the calculation of profit after tax, if deemed necessary by the Investment Manager, after the [InvIT Closing Date].					
Less: GST on Interest received and earmarked for mitigating obligation subsequently	-				(2,977.28
Add/Less: Net Amount received from/paid to Hold Co. for discharge of any dues				*	56,304.58
Total Adjustments (B)	(1,890.25)	5,111.36	1,491.30	7,280.80	2,307.28
Net Distributable Cash Flows (C)=(A+B)	70.51	7,835.12	3,122.70	15,170.59	5,057.72
Use of Opening Balance					8,303.42
Net Paid to InvIT	70.51	7,835.12	3,122.70	15,170.59	13,361.14



DBL Yavatmal Wardha Highways Private Limited (SPV)

Description	Quarter ended 31 March, 2023	Quarter ended 31 December 2022	Quarter ended 31 March, 2022	Year ended 31st March, 2023	Year ended 31st March, 2022
Profit after tax as per Statement of profit and loss/income and expenditure (standalone) (A)	1,925.55	1,980.80	1,380.73	7,497.19	2,927.79
Add: Depreciation and amortisation as per Statement of profit and loss/income and	2,220.00	1,550.00	1,500.75	7,437.13	2,327.73
expenditure					
Add/less: Loss/gain on sale of infrastructure assets				1 2	
Add: Net proceeds (after applicable taxes) from sale of infrastructure assets adjusted for					
the following:	-				
 related debts settled or due to be settled from sale proceeds; 	-				
directly attributable transaction costs;			(-)		
• proceeds reinvested or planned to be reinvested as per Regulation 18(7)(a) of the InvIT					
Regulations			12//	2	
Add: Net proceeds (after applicable taxes) from sale of infrastructure assets not					
distributed pursuant to an earlier plan to re-invest, if such proceeds are not intended to be					
invested subsequently.			1.00		
[Less: Capital expenditure, if any]					•
Add/less: Any other item of non-cash expense / non cash income (net of actual cash flows				-	•
for these items), including but not limited to		1			
any decrease/increase in carrying amount of an asset or a liability recognised in the					•
statement of profit and loss account on measurement of the asset or the liability at fair					
value;					
interest cost as per effective interest rate method [(difference between accrued and actual paid)];	5.1				
actual paid)];	•		•	•	
deferred tax, lease rents etc.;					*
unwinding of interest cost on interest free loan or other debentures;				**	
portion reserve for major maintenance of InvIT assets which has not been accounted for					
in profit and loss statement;			V		-
reserve for debenture/ loan redemption (Excluding any reserve required by any law or as					
per lender's agreement)]			•	L-	-
any amount to be kept aside as required by lenders			-	· · · · · · · · ·	(28.79)
Excess Liquidity Reserve credited post keeping aside buffer as required by lenders					28.79
Net amount kept aside/utilised for mitigating other obligations and contingencies	(0.65)	866.67		(18.30)	(300.60)
Less: Repayment of external debt (principal) / redeemable preference shares /				(10.00)	(555,55)
debentures, etc. [(Excluding refinancing) / net cash set aside to comply with DSRA					
requirement under loan agreements]			10.2	1000000	(132.42)
Add/Less: Change in working capital excluding interest payable to Trust	941.42	(3,087.61)	1,393.90	(3,083.60)	(1,033.89)
Add: Interest on loans payable to Trust;	433.69	337.15	170.73	1,485.57	928.69
Add: Change in Share Capital		337.13	170.73	1,403.37	
Add: Net amount invested by the Trust in the project entity for service of debt or interest, through internal accruals to the extent allowed under the InvIT Regulations.					721111
	*			-	2,865.00
Add: Paid to the Trust for Interest and Contribution Expenses	366.28	308.73	1,450.63	1,742.86	1,450.63
Add: Other items of Cosh Bessiets and distillable to the Unit of State of S					
Add: Other items of Cash Receipts not eligible to be credited in Statement of Profit & Loss				1.90	(2,550.00)
Less: Other items of Cash Payments not eligible to be debited in Statement of Profit &					
Loss	-			•	
Add/less: Any other item of non-cash expense / non-cash income (net of actual cash flows for these items) or any other income/expense or adjustments not considered for the calculation of profit after tax, if deemed necessary by the Investment Manager, after the [InvIT Closing Date].					
Less: GST on Interest received and earmarked for mitigating obligation subsequently			- <u>-</u>		
Add/Less: Net Amount received from/paid to Hold Co. for discharge of any dues			1.00	-	4,766.21
Total Adjustments (B)	1,740.73	(1,575.07)	3,015.27	126.53	5,993.62
Net Distributable Cash Flows (C)=(A+B)	3,666.28	405.73	4,396.00	7,623.71	8,921.41
Use of Opening Balance		81,			531.37
Net Paid to InvIT	3,666.28	405.73	4,396.00	7,623.71	9,452.78
	-,		,,555.55	. /02.017.2	J,732.70



Statement of Net Distributable Cash Flows (NDCFs) of SPVs under Shrem InvIT for the period from 01.01.2023 to 31.03.2023

Statement of Net Distributable Cash Flows (NDCFs) of Shrem InvIT

DBL Tuljapur Ausa Highways Limited (SPV)

Description	Quarter ended 31 March, 2023	Quarter ended 31 December 2022	Quarter ended 31 March, 2022	Year ended 31st March, 2023	Year ended 31st March, 2022
Profit after tax as per Statement of profit and loss/income and expenditure (standalone) (A)	1,571.68	1,157.41	1,202.43	5,991.12	2,427.50
Add: Depreciation and amortisation as per Statement of profit and loss/income and					
expenditure	•	(*)	•	N-	-
Add/less: Loss/gain on sale of infrastructure assets				•	-
Add: Net proceeds (after applicable taxes) from sale of infrastructure assets adjusted for					
the following: • related debts settled or due to be settled from sale proceeds;	-			2.1	
directly attributable transaction costs;					
proceeds reinvested or planned to be reinvested as per Regulation 18(7)(a) of the InvIT Regulations					
Add: Net proceeds (after applicable taxes) from sale of infrastructure assets not distributed pursuant to an earlier plan to re-invest, if such proceeds are not intended to be invested subsequently.					No.
[Less: Capital expenditure, if any]	-				
Add/less: Any other item of non-cash expense / non cash income (net of actual cash flows for these items), including but not limited to	- 3				# # 4
 any decrease/increase in carrying amount of an asset or a liability recognised in the statement of profit and loss account on measurement of the asset or the liability at fair value; 	4		-	-	14.4
 interest cost as per effective interest rate method [(difference between accrued and actual paid)]; 				-	0 800-
deferred tax, lease rents etc.;	(+)			•••	
unwinding of interest cost on interest free loan or other debentures;	•			10 to	m2/1
 portion reserve for major maintenance of InvIT assets which has not been accounted for in profit and loss statement; 	4		4		aran majar s
 reserve for debenture/ loan redemption (Excluding any reserve required by any law or as per lender's agreement)] 					ven maanne ka nen kangese e
any amount to be kept aside as required by lenders	-				(201.28)
Excess Liquidity Reserve credited post keeping aside buffer as required by lenders					201.28
Net amount kept aside/utilised for mitigating other obligations and contingencies Less: Repayment of external debt (principal) / redeemable preference shares /	78.88	(75.37)	(48.78)	41.10	(249:t8)
debentures, etc. [(Excluding refinancing) / net cash set aside to comply with DSRA requirement under loan agreements]				(4)	4. 4.
Add/Less: Change in working capital excluding interest payable to Trust	(1,511.88)	1,311.21	(1,923.61)	(1,954.50)	(2,584.35)
Add: Interest on loans payable to Trust;	351.32	6.75	446.53	896.16	636.96
Add: Change in Share Capital	-		-		in the second
Add: Net amount invested by the Trust in the project entity for service of debt or interest, through internal accruals to the extent allowed under the InvIT Regulations.	130.00			130.00	705.00
Add: Paid to the Trust for Interest and Contribution Expenses	7.73	894.23	195.36	1,991.07	969:87
Add: Other items of Cash Receipts not eligible to be credited in Statement of Profit & Loss					(800,00)
Loss: Other items of Cash Payments not eligible to be debited in Statement of Profit &				<u>.</u>	m a character of the second
Add/less: Any other item of non-cash expense / non-cash income (net of actual cash flows for these items) or any other income/expense or adjustments not considered for the calculation of profit after tax, if deemed necessary by the Investment Manager, after the [InvIT Closing Date].					4 (42) 4 (44)
Less: GST on Interest received and earmarked for mitigating obligation subsequently				_	<u> </u>
					3,687.59
Add/Less: Net Amount received from/paid to Hold Co. for discharge of any dues Total Adjustments (B)	(943.95)	2,136.82	(1,330.50)	1,103.83	2,365.99
Net Distributable Cash Flows (C)=(A+B)	627.74	3,294.23	(128.08)	7,094.94	4,793:49
Use of Opening Balance	027.74	3,234.23	- (120.00)	- 1	3,671.51
Net Paid to InvIT	627.74	3,294.23	(128.08)	7,094.94	8,465.00
					-1.02.2



Statement of Net Distributable Cash Flows (NDCFs) of SPVs under Shrem InvIT for the period from 01.01.2023 to 31.03.2023

Statement of Net Distributable Cash Flows (NDCFs) of Shrem InvIT DBL Wardha Butibori Highways Private Limited (SPV)

Description	Quarter ended 31 March, 2023	Quarter ended 31 December 2022	Quarter ended 31 March, 2022	Year ended 31st March, 2023	Year ended 31st March, 2022
Profit after tax as per Statement of profit and loss/income and expenditure (standalone)	MANUAL CONTRACTOR OF THE STREET	H.H.	And the state of t		ijastuoliikult
(A)	2,068.94	1,914.90	2,170.21	8,545.53	3,304.10
Add: Depreciation and amortisation as per Statement of profit and loss/income and					
expenditure	-				
Add/less: Loss/gain on sale of infrastructure assets	-		£1.	- 1-	•
Add: Net proceeds (after applicable taxes) from sale of infrastructure assets adjusted for the following:					
 related debts settled or due to be settled from sale proceeds; 			•		•
directly attributable transaction costs;					
 proceeds reinvested or planned to be reinvested as per Regulation 18(7)(a) of the InvIT Regulations 				_	-
Add: Net proceeds (after applicable taxes) from sale of infrastructure assets not distributed pursuant to an earlier plan to re-invest, if such proceeds are not intended to be invested subsequently.					
[Less: Capital expenditure, if any]	90				
Add/less: Any other item of non-cash expense / non cash income (net of actual cash flows for these items), including but not limited to			- X		
 any decrease/increase in carrying amount of an asset or a liability recognised in the statement of profit and loss account on measurement of the asset or the liability at fair 					
value; • interest cost as per effective interest rate method [(difference between accrued and	-				
actual paid)];	•				
deferred tax, lease rents etc.;					•
 unwinding of interest cost on interest free loan or other debentures; 					•
 portion reserve for major maintenance of InvIT assets which has not been accounted for in profit and loss statement; 			- 6	4	
• reserve for debenture/ loan redemption (Excluding any reserve required by any law or as per lender's agreement)]					
any amount to be kept aside as required by lenders				-	(137.88)
Excess Liquidity Reserve credited post keeping aside buffer as required by lenders			14.0	- 2	137.88
Note that the state of the stat	91.52	(101.23)		(18.43)	(400.80)
Net amount kept aside/utilised for mitigating other obligations and contingencies Less: Repayment of external debt (principal) / redeemable preference shares / debentures, etc. [(Excluding refinancing) / net cash set aside to comply with DSRA	91.52	(101.23)		(10.45)	0.02
requirement under loan agreements]	(2.554.40)	2 042 05	/4.755.43\	(4.220.44)	
Add/Less: Change in working capital excluding interest payable to Trust	(2,551.40)	2,043.85	(1,766.12)	(1,228.41)	(201.68)
Add: Interest on loans payable to Trust; Add: Change in Share Capital	235.94	2.48	8.93	243.50	222.43
Add: Net amount invested by the Trust in the project entity for service of debt or	455.00			455.00	
interest, through internal accruals to the extent allowed under the InvIT Regulations. Add: Paid to the Trust for Interest and Contribution Expenses	155.00 100.32	560.39	788.81	155.00 1,783.38	1,884.35
	100.52	360.39	/00.01	1,765.56	1,004.53
Add: Other items of Cash Receipts not eligible to be credited in Statement of Profit & Loss				•	(1,000.00)
Less: Other items of Cash Payments not eligible to be debited in Statement of Profit & Loss	- 4		(171.00)		(171.00)
Add/less: Any other item of non-cash expense / non-cash income (net of actual cash flows for these items) or any other income/expense or adjustments not considered for the calculation of profit after tax, if deemed necessary by the Investment Manager, after the [InvIT Closing Date].					
Less: GST on Interest received and earmarked for mitigating obligation subsequently					
Add/Leas Net Assessment and from locid to 11-14 Co. for discharge of 11-14					(188.61)
Add/Less: Net Amount received from/paid to Hold Co. for discharge of any dues	(1,968.62)	2,505.50	(1,139.38)	935.03	144.70
Total Adjustments (B)	100.32	4,420.39	1,030.83	9,480.56	3,448.80
Net Distributable Cash Flows (C)=(A+B)	100.32	4,420.39	1,050.83	9,400.56	3,486.36
Use of Opening Balance	100.32	4,420.39	1,030.83	9,480.56	6,935.17
Net Paid to InvIT	100.32	4,420.39	1,050.83	3,400.50	0,333.17



Statement of Net Distributable Cash Flows (NDCFs) of SPVs under Shrem InvIT for the period from 01.01.2023 to 31.03.2023 Statement of Net Distributable Cash Flows (NDCFs) of Shrem InvIT DBL Kalmath Zaraph Highways Limited (SPV)

Description	Quarter ended 31 March, 2023	Quarter ended 31 December 2022	Quarter ended 31 March, 2022	Year ended 31st March, 2023	Year ended 31st March, 2022
Profit after tax as per Statement of profit and loss/income and expenditure (standalone) (A)	1,315.21	1,347.24	930.63	4,863.09	2,404.53
Add: Depreciation and amortisation as per Statement of profit and loss/income and expenditure				1,000,00	2,404.00
and the second s			-	-	-
Add/less: Loss/gain on sale of infrastructure assets	-			-	
$\label{eq:Add: Net proceeds and the policy of the following:} Add: Net proceeds (after applicable taxes) from sale of infrastructure assets adjusted for the following:$	1				
 related debts settled or due to be settled from sale proceeds; 				•	
directly attributable transaction costs;	-				•
 proceeds reinvested or planned to be reinvested as per Regulation 18(7)(a) of the InvIT Regulations 			200		
Add: Net proceeds (after applicable taxes) from sale of infrastructure assets not distributed pursuant to an earlier plan to re-invest, if such proceeds are not intended to					
be invested subsequently.	•			-	
[Less: Capital expenditure, if any]	-				•
Add/less: Any other item of non-cash expense / non cash income (net of actual cash flows for these items), including but not limited to			572	.11	
• any decrease/increase in carrying amount of an asset or a liability recognised in the				-	
statement of profit and loss account on measurement of the asset or the liability at fair value:					
interest cost as per effective interest rate method [(difference between accrued and)			-		
actual paid)];					
deferred tax, lease rents etc.;					
unwinding of interest cost on interest free loan or other debentures;					
portion reserve for major maintenance of InvIT assets which has not been accounted					
for in profit and loss statement;					
• reserve for debenture/ loan redemption (Excluding any reserve required by any law or as per lender's agreement)]					
any amount to be kept aside as required by lenders					(55.67)
- any amount to be kept aside as required by lenders				-	(55.67)
Excess Liquidity Reserve credited post keeping aside buffer as required by lenders				-	55.67
Net amount kept aside/utilised for mitigating other obligations and contingencies	(25.81)	(8.45)	(10.16)	(27.75)	(310.76)
Less: Repayment of external debt (principal) / redeemable preference shares / debentures, etc. [(Excluding refinancing) / net cash set aside to comply with DSRA requirement under loan agreements]					
Add/Less: Change in working capital excluding interest payable to Trust	1,379.38	(2,073.59)	2,164.59	(1,436.49)	2,369.91
Add: Interest on loans payable to Trust;	24.08	729.80	293.40	1,865.21	1,161.15
Add: Change in Share Capital	24.06	729.60	295,40	1,805.21	1,161.15
Add: Net amount invested by the Trust in the project entity for service of debt or					
interest, through internal accruals to the extent allowed under the InvIT Regulations.		5.00		83.00	750.00
Add: Paid to the Trust for Interest and Contribution Expenses	1,431.64	32.35	1,436.42	3,505.63	2,267.11
Add: Other items of Cash Receipts not eligible to be credited in Statement of Profit & Loss					
Less: Other items of Cash Payments not eligible to be debited in Statement of Profit &					
Loss				-	-
Add/less: Any other item of non-cash expense / non-cash income (net of actual cash flows for these items) or any other income/expense or adjustments not considered for the calculation of profit after tax, if deemed necessary by the Investment Manager, after					
the [InvIT Closing Date].				-	•
Less: GST on Interest received and earmarked for mitigating obligation subsequently			÷		-
Add/Less: Net Amount received from/paid to Hold Co. for discharge of any dues			21	4	(4,404.23)
Total Adjustments (B)	2,809.29	(1,314.90)	3,884.24	3,989.60	1,833.17
Net Distributable Cash Flows (C)=(A+B)	4,124.50	32.35	4,814.87	8,852.69	4,237.70
Use of Opening Balance		•		11.0	365.18
Net Paid to InvIT	4,124.50	32.35	4,814.87	8,852.69	4,602.88



DBL Mahagaon Yavatmal Highways Private Limited (SPV)

Description	Quarter ended 31 March, 2023	Quarter ended 31 December 2022	Quarter ended 31 March, 2022	Year ended 31st March, 2023	Year ended 31st March, 2022
Profit after tax as per Statement of profit and loss/income and expenditure (standalone) (A)	2,060.70	1,951.70	1,733.52	7,499.91	3,081.49
Add: Depreciation and amortisation as per Statement of profit and loss/income and expenditure					
Add/less: Loss/gain on sale of infrastructure assets	-				
Add: Net proceeds (after applicable taxes) from sale of infrastructure assets adjusted for				-	
the following:					
 related debts settled or due to be settled from sale proceeds; 					
directly attributable transaction costs;					
 proceeds reinvested or planned to be reinvested as per Regulation 18(7)(a) of the InvIT Regulations 	. 4				
Add: Net proceeds (after applicable taxes) from sale of infrastructure assets not distributed pursuant to an earlier plan to re-invest, if such proceeds are not intended to					
be invested subsequently.					
[Less: Capital expenditure, if any]				-	1,4,1
Add/less: Any other item of non-cash expense / non cash income (net of actual cash flows for these items), including but not limited to			*		
	-			-	•
 any decrease/increase in carrying amount of an asset or a liability recognised in the statement of profit and loss account on measurement of the asset or the liability at fair value; 					
 interest cost as per effective interest rate method [(difference between accrued and actual paid)]; 					
deferred tax, lease rents etc.;		-		-	
unwinding of interest cost on interest free loan or other debentures;	-				•
portion reserve for major maintenance of InvIT assets which has not been accounted					
for in profit and loss statement;			-		
 reserve for debenture/ loan redemption (Excluding any reserve required by any law or as per lender's agreement)] 					
any amount to be kept aside as required by lenders	-				(1,287.81
Excess Liquidity Reserve credited post keeping aside buffer as required by lenders					
- Excess Edularity Veserve Creatien bost keeping aside partier as required by lenders				-	1,287.81
Net amount kept aside/utilised for mitigating other obligations and contingencies Less: Repayment of external debt (principal) / redeemable preference shares /	53.51	(52.40)	300.30	(4.89)	(300.30
debentures, etc. [(Excluding refinancing) / net cash set aside to comply with DSRA requirement under loan agreements]			_		(4,951.94
Add/Less: Change in working capital excluding interest payable to Trust	(2,753.03)	597.44	(2,601.52)	(2,905.44)	4,440.41
Add: Interest on loans payable to Trust;	533.82	3.26	358.85	1,381.87	694.14
Add: Change in Share Capital	-	5.20	-	-	054.14
Add: Net amount invested by the Trust in the project entity for service of debt or interest, through internal accruals to the extent allowed under the InvIT Regulations.	105.00			105.00	
Add: Paid to the Trust for Interest and Contribution Expenses	50.33	1,417.28	636.01	2.663.97	1,919.51
Add: Other items of Cash Receipts not eligible to be credited in Statement of Profit &	30.33	1,417.28	656.01	2,005.97	1,919.51
Loss					•
Less: Other items of Cash Payments not eligible to be debited in Statement of Profit & Loss					
Add/less: Any other item of non-cash expense / non-cash income (net of actual cash flows for these items) or any other income/expense or adjustments not considered for the calculation of profit after tax, if deemed necessary by the Investment Manager, after the [InvIT Closing Date].			_		
Less: GST on Interest received and earmarked for mitigating obligation subsequently				-	
Add/Less: Net Amount received from/paid to Hold Co. for discharge of any dues					4,519.78
Total Adjustments (B)	(2,010.36)	1,965.59	(1,306.36)	1,240.51	6,321.60
Net Distributable Cash Flows (C)=(A+B)	50.34	3,917.28	427.16	8,740.42	9,403.09
Use of Opening Balance		•••			4,832.97
Net Paid to InvIT	50.34	3,917.28	427.16	8,740.42	14,236.06



Statement of Net Distributable Cash Flows (NDCFs) of SPVs under Shrem InvIT for the period from 01.01.2023 to 31.03.2023

Statement of Net Distributable Cash Flows (NDCFs) of Shrem InvIT

DBL Hassan Periyapatna Tollways Limited (SPV)

Description	Quarter ended 31 March, 2023	Quarter ended 31 December 2022	Quarter ended 31 March, 2022	Year ended 31st March, 2023	Year ended 31st March, 2022
Profit after tax as per Statement of profit and loss/income and expenditure (standalone)	1.4 11.11.	APPROXIMATION APPROXIMATION OF	10.0	VIII 10 10 10 10 10 10 10 10 10 10 10 10 10	
(A)	337.55	1,280.57	499.35	2,436.21	838.18
Add: Depreciation and amortisation as per Statement of profit and loss/income and					
expenditure		- 19	5	•	-
Add/less: Loss/gain on sale of infrastructure assets			•	1.	-
Add: Net proceeds (after applicable taxes) from sale of infrastructure assets adjusted for					
the following:	·		-	**	
 related debts settled or due to be settled from sale proceeds; 	•		1.1	3.01	
directly attributable transaction costs;	•				•
 proceeds reinvested or planned to be reinvested as per Regulation 18(7)(a) of the InvIT 					
Regulations					
Add: Net proceeds (after applicable taxes) from sale of infrastructure assets not					
distributed pursuant to an earlier plan to re-invest, if such proceeds are not intended to					
be invested subsequently.	•			*	
[Less: Capital expenditure, if any]				-	
Add/less: Any other item of non-cash expense / non cash income (net of actual cash			•		
flows for these items), including but not limited to	-				
 any decrease/increase in carrying amount of an asset or a liability recognised in the 					
statement of profit and loss account on measurement of the asset or the liability at fair					
value;	-		•		
interest cost as per effective interest rate method [(difference between accrued and					
actual paid)];	-		•	¥ .	
deferred tax, lease rents etc.;	-		•		
unwinding of interest cost on interest free loan or other debentures;			•	0.40	
portion reserve for major maintenance of InvIT assets which has not been accounted					
for in profit and loss statement;	-		-	1.	() in the second
 reserve for debenture/ loan redemption (Excluding any reserve required by any law or 					
as per lender's agreement)]				÷	
any amount to be kept aside as required by lenders					(636.51
Excess Liquidity Reserve credited post keeping aside buffer as required by lenders		/			636.51
No. 2 - 2 - 2 - 2 - 2 - 2 - 2 - 2 - 2 - 2	(19.34)	15.49	(41.47)	12.55	(341.77
Net amount kept aside/utilised for mitigating other obligations and contingencies Less: Repayment of external debt (principal) / redeemable preference shares /	(13.34)	15.45	(42,47)	12.55	(0,111)
debentures, etc. [(Excluding refinancing) / net cash set aside to comply with DSRA					
	3				1 (1)
requirement under loan agreements]	677.15	(517.51)	1,209.81	1,542.79	2,641.12
Add/Less: Change in working capital excluding interest payable to Trust	8.50	131.45	8.63	330.83	271.55
Add: Interest on loans payable to Trust;	8.50	131.43	0.03	-	272.00
Add: Change in Share Capital					,
A LL Mark to the state of the state of the series and the for comics of debt or					- 1 1888 GW
Add: Net amount invested by the Trust in the project entity for service of debt or		90.00		143.00	800.00
interest, through internal accruals to the extent allowed under the InvIT Regulations.	434.10	59.48	489.70	945.00	700.26
Add: Paid to the Trust for Interest and Contribution Expenses	434.10	35.40	405.70	545.00	- 100
Add: Other items of Cash Receipts not eligible to be credited in Statement of Profit &	1 2			2.0	
Loss					U = (0 = tu)
Less: Other items of Cash Payments not eligible to be debited in Statement of Profit &			(1,250.00)		(1,250.00
Loss			(1,250.00)	•	(1,250.00
and the second s		V /			
Add/less: Any other item of non-cash expense / non-cash income (net of actual cash			ha a la		4. 44.1
flows for these items) or any other income/expense or adjustments not considered for					7
the calculation of profit after tax, if deemed necessary by the Investment Manager, after					(1)4
the [InvIT Closing Date].				-	
Less: GST on Interest received and earmarked for mitigating obligation subsequently	Α.				
	7.7	10			319.82
Add/Less: Net Amount received from/paid to Hold Co. for discharge of any dues	4 400 40	/224 00	416.67	2,974.16	3,140.9
Total Adjustments (B)	1,100.40	1,059.48		5,410.37	3,979.10
			916.02	5.410.37	3,3/3.14
Net Distributable Cash Flows (C)=(A+B)	1,437.95	1,039.48	520.02		A District of Parisas
	1,437.95 - 1,437.95	1,059.48		5,410.37	318.5 4,297.7



DBL Hirekerur Ranibennur Tollways Limited (SPV)

Description	Quarter ended 31 March, 2023	Quarter ended 31 December 2022	Quarter ended 31 March, 2022	Year ended 31st March, 2023	Year ended 31st March, 2022
Profit after tax as per Statement of profit and loss/income and expenditure (standalone) (A)	261.63	820.33	521.79	1,688.11	840.19
Add: Depreciation and amortisation as per Statement of profit and loss/income and expenditure			-		
Add/less: Loss/gain on sale of infrastructure assets				-	
Add: Net proceeds (after applicable taxes) from sale of infrastructure assets adjusted for the following:					
related debts settled or due to be settled from sale proceeds;					
directly attributable transaction costs;					-
 proceeds reinvested or planned to be reinvested as per Regulation 18(7)(a) of the InvIT Regulations 					4
Add: Net proceeds (after applicable taxes) from sale of infrastructure assets not distributed pursuant to an earlier plan to re-invest, if such proceeds are not intended to be invested subsequently.					
[Less: Capital expenditure, if any]	•		1844		
Add/less: Any other item of non-cash expense / non cash income (net of actual cash flows for these items), including but not limited to				1	
any decrease/increase in carrying amount of an asset or a liability recognised in the statement of profit and loss account on measurement of the asset or the liability at fair value;					
interest cost as per effective interest rate method [(difference between accrued and actual					
paid)];	•		-		
deferred tax, lease rents etc.;					
unwinding of interest cost on interest free loan or other debentures;	-		-	-	
 portion reserve for major maintenance of InvIT assets which has not been accounted for in profit and loss statement; 					
reserve for debenture/ loan redemption (Excluding any reserve required by any law or as				(
per lender's agreement)] any amount to be kept aside as required by lenders					(115.10)
* any amount to be kept aside as required by lenders					(225,20)
Excess Liquidity Reserve credited post keeping aside buffer as required by lenders			1,4	•	115.10
Net amount kept aside/utilised for mitigating other obligations and contingencies	(28.71)	11.86	(103.80)	(31.58)	(103.80)
Less: Repayment of external debt (principal) / redeemable preference shares / debentures, etc. [(Excluding refinancing) / net cash set aside to comply with DSRA requirement under loan agreements]			(9.32)	<u> </u>	(628.72)
Add/Less: Change in working capital excluding interest payable to Trust	979.90	(811.72)	1,014.40	429.48	1,628.39
Add: Interest on loans payable to Trust;	22.13	113.53	76.16	337.01	252.38
Add: Change in Share Capital			•		-
Add: Net amount invested by the Trust in the project entity for service of debt or interest, through internal accruals to the extent allowed under the InvIT Regulations.				265.93	210.00
Add: Paid to the Trust for Interest and Contribution Expenses	348.42	4.42	314.89	739.29	469.42
Add: Other items of Cash Receipts not eligible to be credited in Statement of Profit & Loss		1172			(69.40)
			(4 225 22)		
Less: Other items of Cash Payments not eligible to be debited in Statement of Profit & Loss	-		(1,235.00)	•	(1,235.00)
Add/less: Any other item of non-cash expense / non-cash income (net of actual cash flows for these items) or any other income/expense or adjustments not considered for the calculation of profit after tax, if deemed necessary by the Investment Manager, after the [InvIT Closing					
Date].			-		-
Less: GST on Interest received and earmarked for mitigating obligation subsequently	1.			7.	
Add/Less: Net Amount received from/paid to Hold Co. for discharge of any dues				•	(60.15)
Total Adjustments (B)	1,321.73	(681.91)	57.33	1,740.12	463.12
Net Distributable Cash Flows (C)=(A+B)	1,583.36	138.41	579.12	3,428.23	1,303.31
Use of Opening Balance					112.11
Net Paid to InvIT	1,583.36	138.41	579.12	3,428.23	1,415.42



DBL Mundargi Harapanahalli Tollways Limited (SPV)

Description	Quarter ended 31 March, 2023	Quarter ended 31 December 2022	Quarter ended 31 March, 2022	Year ended 31st March, 2023	Year ended 31st March, 2022
Profit after tax as per Statement of profit and loss/income and expenditure (standalone) (A)	286.80	248.21	379.86	1,559.67	766.50
Add: Depreciation and amortisation as per Statement of profit and loss/income and	280.80	240.21	379.80	1,559.07	700.50
expenditure	-		-		
Add/less: Loss/gain on sale of infrastructure assets			-	-	•
Add: Net proceeds (after applicable taxes) from sale of infrastructure assets adjusted for the following:	1. 1.			1-1	
related debts settled or due to be settled from sale proceeds;				-	
directly attributable transaction costs;				1-	•
 proceeds reinvested or planned to be reinvested as per Regulation 18(7)(a) of the InvIT Regulations 					_
Add: Net proceeds (after applicable taxes) from sale of infrastructure assets not distributed pursuant to an earlier plan to re-invest, if such proceeds are not intended to					
be invested subsequently.					
[Less: Capital expenditure, if any]	-		-		-
Add/less: Any other item of non-cash expense / non cash income (net of actual cash flows for these items), including but not limited to					-1-
 any decrease/increase in carrying amount of an asset or a liability recognised in the statement of profit and loss account on measurement of the asset or the liability at fair 					
value;	-			-	
interest cost as per effective interest rate method [(difference between accrued and					
actual paid)];					
deferred tax, lease rents etc.;					
unwinding of interest cost on interest free loan or other debentures;			-	-	•
 portion reserve for major maintenance of InvIT assets which has not been accounted for in profit and loss statement; 	-				-
 reserve for debenture/ loan redemption (Excluding any reserve required by any law or as per lender's agreement)] 					<u>-</u>
any amount to be kept aside as required by lenders			4.0		(61.58)
Excess Liquidity Reserve credited post keeping aside buffer as required by lenders					61.58
Net amount kept aside/utilised for mitigating other obligations and contingencies	(187.89)	415.33	(0.72)	(194.94)	(100.92)
Less: Repayment of external debt (principal) / redeemable preference shares / debentures, etc. [(Excluding refinancing) / net cash set aside to comply with DSRA requirement under loan agreements]					(3,222.82)
Add/Less: Change in working capital excluding interest payable to Trust	952.05	(482.10)	903.77	743.50	1,741.10
	4.95	53.56	1.54	128.82	98.87
Add: Interest on loans payable to Trust;	4,95	33.36	1.34	128.82	50.07
Add: Change in Share Capital	-		-		
Add: Net amount invested by the Trust in the project entity for service of debt or		15.00		362.00	100.00
interest, through internal accruals to the extent allowed under the InvIT Regulations.	210.67	4.61	259.86		391.83
Add: Paid to the Trust for Interest and Contribution Expenses	210.67	4.61	259.86	428.32	391.03
Add: Other items of Cash Receipts not eligible to be credited in Statement of Profit & Loss					(500.00)
Less: Other items of Cash Payments not eligible to be debited in Statement of Profit &			120774		220000
Loss			(500.00)	•	(500.00)
Add/less: Any other item of non-cash expense / non-cash income (net of actual cash flows for these items) or any other income/expense or adjustments not considered for the calculation of profit after tax, if deemed necessary by the Investment Manager, after					
the [InvIT Closing Date].				*	
Less: GST on Interest received and earmarked for mitigating obligation subsequently			7.		
Add/Less: Net Amount received from/paid to Hold Co. for discharge of any dues					(450.13)
Total Adjustments (B)	979.78	6.40	664.45	1,467.70	(2,442.07)
Net Distributable Cash Flows (C)=(A+B)	1,266.58	254.61	1,044.31	3,027.38	(1,675.57)
Use of Opening Balance	-				470.68
Net Paid to InvIT	1,266.58	254.61	1,044.31	3,027.38	(1,204.89)
				-,	



Suryavanshi Infrastructure Private Limited (SPV)

Description	Quarter ended 31 March, 2023	Quarter ended 31 December 2022	Quarter ended 31 March, 2022	Year ended 31st March, 2023	Year ended 31st March, 2022
Profit after tax as per Statement of profit and loss/income and expenditure (standalone)		,			
(A)	99.66	56.48	80.81	370.02	154.29
Add: Depreciation and amortisation as per Statement of profit and loss/income and expenditure	44.88	45.88	45.38	182.01	98.70
Add/less: Loss/gain on sale of infrastructure assets				-	•
Add: Net proceeds (after applicable taxes) from sale of infrastructure assets adjusted for the following:				-	
 related debts settled or due to be settled from sale proceeds; 			1.8.1		- L
directly attributable transaction costs;				-	•
 proceeds reinvested or planned to be reinvested as per Regulation 18(7)(a) of the InvIT Regulations 					
Add: Net proceeds (after applicable taxes) from sale of infrastructure assets not distributed pursuant to an earlier plan to re-invest, if such proceeds are not intended to be invested subsequently.					
[Less: Capital expenditure, if any]	-				
Add/less: Any other item of non-cash expense / non cash income (net of actual cash flows for these items), including but not limited to					
 any decrease/increase in carrying amount of an asset or a liability recognised in the statement of profit and loss account on measurement of the asset or the liability at fair 					
value;	-		•	-	-
 interest cost as per effective interest rate method [(difference between accrued and actual paid)]; 					
deferred tax, lease rents etc.;				-	
 unwinding of interest cost on interest free loan or other debentures; 	i		-		
 portion reserve for major maintenance of InvIT assets which has not been accounted for in profit and loss statement; 					
 reserve for debenture/ loan redemption (Excluding any reserve required by any law or as per lender's agreement)] 					
any amount to be kept aside as required by lenders	-			-	(188.50)
Excess Liquidity Reserve credited post keeping aside buffer as required by lenders	4				188.50
Net amount kept aside/utilised for mitigating other obligations and contingencies	25.09	0.18	(64.74)	(13.16)	(64.74)
Less: Repayment of external debt (principal) / redeemable preference shares / debentures, etc. [(Excluding refinancing) / net cash set aside to comply with DSRA requirement under loan agreements]			4		
Add/Less: Change in working capital excluding interest payable to Trust	(69.63)	73.52	(37.75)	(53.19)	273.21
Add: Interest on loans payable to Trust;	(00.00)	70.02	(0,1,0)	(55.12)	
Add: Change in Share Capital			1.44		
Add: Net amount invested by the Trust in the project entity for service of debt or					
interest, through internal accruals to the extent allowed under the InvIT Regulations.	22.31	0.82		88.53	17.23
Add: Paid to the Trust for Interest and Contribution Expenses Add: Other items of Cash Receipts not eligible to be credited in Statement of Profit &	22.31	0.82	•	00.33	17.23
Loss					(100.00)
Less: Other items of Cash Payments not eligible to be debited in Statement of Profit & Loss			(120.00)		(120.00)
Add/less: Any other item of non-cash expense / non-cash income (net of actual cash flows for these items) or any other income/expense or adjustments not considered for the calculation of profit after tax, if deemed necessary by the Investment Manager, after the [InvIT Closing Date].					
Less: GST on Interest received and earmarked for mitigating obligation subsequently	-		•	-	
Add/Less: Net Amount received from/paid to Hold Co. for discharge of any dues			-	~	(351.89)
Total Adjustments (B)	22.64	120.40	(177.11)	204.19	(247.49)
Net Distributable Cash Flows (C)=(A+B)	122.31	176.88	(96.31)	574.21	(93.21)
Use of Opening Balance			- 1- 1- 1- 1- 1- 1- 1- 1- 1- 1- 1- 1- 1-		117.82
Net Paid to InvIT	122.31	176.88	(96.31)	574.21	24.62



DBL Ashoknagar - Vidisha Tollways Limited (SPV)

Description	Quarter ended 31 March, 2023	Quarter ended 31 December 2022	Quarter ended 31 March, 2022	Year ended 31st March, 2023	Year ended 31st March, 2022
Profit after tax as per Statement of profit and loss/income and expenditure (standalone)			1 2 2	400.00	(55.57)
(A)	28.77	13.73	(36.57)	109.90	(56.67)
Add: Depreciation and amortisation as per Statement of profit and loss/income and expenditure	21.18	21.65	20.85	85.89	46.03
Add/less: Loss/gain on sale of infrastructure assets				-	
Add: Net proceeds (after applicable taxes) from sale of infrastructure assets adjusted for the following:				-	
 related debts settled or due to be settled from sale proceeds; 			-		
directly attributable transaction costs;	•		•	-	
 proceeds reinvested or planned to be reinvested as per Regulation 18(7)(a) of the InvIT Regulations 				-	
Add: Net proceeds (after applicable taxes) from sale of infrastructure assets not distributed pursuant to an earlier plan to re-invest, if such proceeds are not intended to					2
be invested subsequently.			1.0		
[Less: Capital expenditure, if any] Add/less: Any other item of non-cash expense / non cash income (net of actual cash					
flows for these items), including but not limited to				-	<u> </u>
 any decrease/increase in carrying amount of an asset or a liability recognised in the statement of profit and loss account on measurement of the asset or the liability at fair 					
value;				414	
value, interest cost as per effective interest rate method [(difference between accrued and actual paid)];					
deferred tax, lease rents etc.;					
unwinding of interest cost on interest free loan or other debentures;				1.1	
portion reserve for major maintenance of InvIT assets which has not been accounted for in profit and loss statement;				·	
• reserve for debenture/ loan redemption (Excluding any reserve required by any law or					
as per lender's agreement)]					-
any amount to be kept aside as required by lenders			•		(1,088.60
Excess Liquidity Reserve credited post keeping aside buffer as required by lenders			4	-	1,088.60
Net amount kept aside/utilised for mitigating other obligations and contingencies	(3.42)	(2.00)		(9.43)	(200.20
Less: Repayment of external debt (principal) / redeemable preference shares / debentures, etc. [(Excluding refinancing) / net cash set aside to comply with DSRA requirement under loan agreements]					(14.22
Add/Less: Change in working capital excluding interest payable to Trust	250.08	(308.80)	388.01	85.75	535.27
Add: Interest on loans payable to Trust;	(2.98)	107.42	48.74	219.77	95.41
Add: Interest on loans payable to 114st, Add: Change in Share Capital					
Add: Net amount invested by the Trust in the project entity for service of debt or					
interest, through internal accruals to the extent allowed under the InvIT Regulations.	•	168.00	33.00	238.00	33.00
Add: Paid to the Trust for Interest and Contribution Expenses	188.67	34.71	74.88	403.43	228.88
Add: Other items of Cash Receipts not eligible to be credited in Statement of Profit & Loss					
Less: Other items of Cash Payments not eligible to be debited in Statement of Profit & Loss				<u>.</u>	
Add/less: Any other item of non-cash expense / non-cash income (net of actual cash flows for these items) or any other income/expense or adjustments not considered for the calculation of profit after tax, if deemed necessary by the Investment Manager, after the [InvIT Closing Date].					
Less: GST on Interest received and earmarked for mitigating obligation subsequently			4.1		
Add/Less: Net Amount received from/paid to Hold Co. for discharge of any dues	-		-	-	422.26
Total Adjustments (B)	453.54	20.98	565.49	1,023.41	1,146.43
Net Distributable Cash Flows (C)=(A+B)	482.30	34.71	528.92	1,133.32	1,089.76
Use of Opening Balance					990.86
Net Paid to InvIT	482.30	34.71	528.92	1,133.32	2,080.62



DBL Nadiad Modasa Tollways Limited (SPV)

Description	Quarter ended 31 March, 2023	Quarter ended 31 December 2022	Quarter ended 31 March, 2022	Year ended 31st March, 2023	Year ended 31st March, 2022
Profit after tax as per Statement of profit and loss/income and expenditure (standalone) (A)	130.10	45.69	62.99	294.72	123.26
Add: Depreciation and amortisation as per Statement of profit and loss/income and expenditure			0.02		0.14
Add/less: Loss/gain on sale of infrastructure assets			1		
Add: Net proceeds (after applicable taxes) from sale of infrastructure assets adjusted for					
the following:	-		134		4
 related debts settled or due to be settled from sale proceeds; 					•
directly attributable transaction costs;					
• proceeds reinvested or planned to be reinvested as per Regulation 18(7)(a) of the InvIT Regulations					
Add: Net proceeds (after applicable taxes) from sale of infrastructure assets not distributed pursuant to an earlier plan to re-invest, if such proceeds are not intended to					
be invested subsequently.					
[Less: Capital expenditure, if any]					
Add/less: Any other item of non-cash expense / non cash income (net of actual cash			T-F		
flows for these items), including but not limited to				Laborate March	
any decrease/increase in carrying amount of an asset or a liability recognised in the					
statement of profit and loss account on measurement of the asset or the liability at fair value;					
interest cost as per effective interest rate method [(difference between accrued and)					
actual paid)];					
deferred tax, lease rents etc.;	-		(*)	•	
unwinding of interest cost on interest free loan or other debentures;			1.0		• 1
 portion reserve for major maintenance of InvIT assets which has not been accounted for in profit and loss statement; 					
reserve for debenture/ loan redemption (Excluding any reserve required by any law or	-			-	-
as per lender's agreement)]			2.0		2.1
any amount to be kept aside as required by lenders	1-11				(161.90)
Excess Liquidity Reserve credited post keeping aside buffer as required by lenders			•		161.90
Net amount kept aside/utilised for mitigating other obligations and contingencies	(55.56)	39.38	(1.09)	(58.98)	(201.49)
Less: Repayment of external debt (principal) / redeemable preference shares / debentures, etc. [(Excluding refinancing) / net cash set aside to comply with DSRA					
requirement under loan agreements]					•
Add/Less: Change in working capital excluding interest payable to Trust	1,289.03	(212.83)	1,333.30	2,042.85	793.79
Add: Interest on loans payable to Trust;	2.47	45.77	47.42	163.28	175.78
Add: Change in Share Capital	1				1,006.80
Add: Net amount invested by the Trust in the project entity for service of debt or interest, through internal accruals to the extent allowed under the InvIT Regulations.		82.00		236.00	423.00
Add: Paid to the Trust for Interest and Contribution Expenses	97.72	30.23	160.86	333.55	254.85
	97.72	30.23	160.86	333.33	254.65
Add: Other items of Cash Receipts not eligible to be credited in Statement of Profit & Loss	-				(50.00)
Less: Other items of Cash Payments not eligible to be debited in Statement of Profit &			(=		
Loss	•		•	•	
Add/less: Any other item of non-cash expense / non-cash income (net of actual cash flows for these items) or any other income/expense or adjustments not considered for					
the calculation of profit after tax, if deemed necessary by the Investment Manager, after					
the [InvIT Closing Date].				-	•
Less: GST on Interest received and earmarked for mitigating obligation subsequently			V. V.	-	
Add/Less: Net Amount received from/paid to Hold Co. for discharge of any dues	1				70.16
Total Adjustments (B)	1,333.66	(15.46)	1,540.52	2,716.69	2,473.03
Net Distributable Cash Flows (C)=(A+B)	1,463.76	30.23	1,603.51	3,011.41	2,596.29
Use of Opening Balance	-,		-,000.01	-,,-	111.55
Net Paid to InvIT	1,463.76	30.23	1,603.51	3,011.41	2,707.84
	2,.55.70	55,200	_,,,,,,,,	-,	



DBL Betul – Sarni Tollways Limited (SPV)

Description	Quarter ended 31 March, 2023	Quarter ended 31 December 2022	Quarter ended 31 March, 2022	Year ended 31st March, 2023	Year ended 31st March, 2022
Profit after tax as per Statement of profit and loss/income and expenditure (standalone) (A)	(112.00)	(179.16)	(38.09)	(596.81)	(372.64)
Add: Depreciation and amortisation as per Statement of profit and loss/income and expenditure	213.59	218.34	213.58	866.22	467.51
Add/less: Loss/gain on sale of infrastructure assets					•
Add: Net proceeds (after applicable taxes) from sale of infrastructure assets adjusted for the following:	1 2		4	<u>.</u>	
 related debts settled or due to be settled from sale proceeds; 	•			1.5	-
directly attributable transaction costs;	•		2.5		
 proceeds reinvested or planned to be reinvested as per Regulation 18(7)(a) of the InvIT Regulations 					- 1
Add: Net proceeds (after applicable taxes) from sale of infrastructure assets not distributed pursuant to an earlier plan to re-invest, if such proceeds are not intended to be invested subsequently.					
[Less: Capital expenditure, if any]					-
Add/less: Any other item of non-cash expense / non cash income (net of actual cash flows for these items), including but not limited to					
 any decrease/increase in carrying amount of an asset or a liability recognised in the statement of profit and loss account on measurement of the asset or the liability at fair value; 					
interest cost as per effective interest rate method [(difference between accrued and					
actual paid)];					-
deferred tax, lease rents etc.;	-			•	
unwinding of interest cost on interest free loan or other debentures;	-				
 portion reserve for major maintenance of InvIT assets which has not been accounted for in profit and loss statement; 					
 reserve for debenture/ loan redemption (Excluding any reserve required by any law or as per lender's agreement)] 					
any amount to be kept aside as required by lenders			•		(460.52)
Excess Liquidity Reserve credited post keeping aside buffer as required by lenders			-		460.52
Net amount kept aside/utilised for mitigating other obligations and contingencies	97.06	(91.54)	(0.90)	(8.67)	(301.50)
Less: Repayment of external debt (principal) / redeemable preference shares / debentures, etc. [(Excluding refinancing) / net cash set aside to comply with DSRA requirement under loan agreements]					(38.31)
Add/Less: Change in working capital excluding interest payable to Trust	(878.68)	(110.31)	(685.77)	(1,186.32)	1,343.91
Add: Interest on loans payable to Trust;	670.71	329.68	391.48	1,562.34	551.94
Add: Change in Share Capital	-			-	
Add: Net amount invested by the Trust in the project entity for service of debt or	20.00	670.00		859.00	
interest, through internal accruals to the extent allowed under the InvIT Regulations. Add: Paid to the Trust for Interest and Contribution Expenses	141.89	628.90	179.09	1,723.20	755.07
Add: Other items of Cash Receipts not eligible to be credited in Statement of Profit & Loss		020.50	275.05	2)7 20120	_
Loss: Other items of Cash Payments not eligible to be debited in Statement of Profit & Loss					4
Add/less: Any other item of non-cash expense / non-cash income (net of actual cash flows for these items) or any other income/expense or adjustments not considered for the calculation of profit after tax, if deemed necessary by the Investment Manager, after the [InvIT Closing Date].					-
Less: GST on Interest received and earmarked for mitigating obligation subsequently	-				
Add/Less: Net Amount received from/paid to Hold Co. for discharge of any dues				<u> </u>	(3,468.52)
Total Adjustments (B)	264.57	1,645.06	97.47	3,815.77	(689.91)
Net Distributable Cash Flows (C)=(A+B)	152.57	1,465.90	59.38	3,218.96	(1,062.55)
Use of Opening Balance			•		313.09
Net Paid to InvIT	152.57	1,465.90	59.38	3,218.96	(749.46)




DBL Bankhlafata – Dogawa Tollways Limited (SPV)

Description	Quarter ended 31 March, 2023	Quarter ended 31 December 2022	Quarter ended 31 March, 2022	Year ended 31st March, 2023	Year ended 31st March, 2022
Profit after tax as per Statement of profit and loss/income and expenditure (standalone) (A)	113.98	66.57	37.26	403.52	/51.70
Add: Depreciation and amortisation as per Statement of profit and loss/income and expenditure	113.98	66.57	57.20	403.32	(51.79)
Add/less: Loss/gain on sale of infrastructure assets			- :	-	
Add: Net proceeds (after applicable taxes) from sale of infrastructure assets adjusted for					
the following:				- 5.57	7
related debts settled or due to be settled from sale proceeds;	-				
directly attributable transaction costs;			F.51		
 proceeds reinvested or planned to be reinvested as per Regulation 18(7)(a) of the InvI Regulations 			1.		
Add: Net proceeds (after applicable taxes) from sale of infrastructure assets not distributed pursuant to an earlier plan to re-invest, if such proceeds are not intended to be invested subsequently.					
[Less: Capital expenditure, if any]					
Add/less: Any other item of non-cash expense / non cash income (net of actual cash flows for these items), including but not limited to					
any decrease/increase in carrying amount of an asset or a liability recognised in the					
statement of profit and loss account on measurement of the asset or the liability at fair value;					
interest cost as per effective interest rate method [(difference between accrued and				-	
actual paid)];				4 1 20	
deferred tax, lease rents etc.;				- 1	
unwinding of interest cost on interest free loan or other debentures;					
portion reserve for major maintenance of InvIT assets which has not been accounted				-	
for in profit and loss statement;			-		4.1
 reserve for debenture/ loan redemption (Excluding any reserve required by any law or as per lender's agreement)] 					
any amount to be kept aside as required by lenders	-			-1	(154.64)
Excess Liquidity Reserve credited post keeping aside buffer as required by lenders	-		-		154.64
 Net amount kept aside/utilised for mitigating other obligations and contingencies 	(12.73)	(2.21)	(3.69)	(14.81)	(104.43)
Less: Repayment of external debt (principal) / redeemable preference shares / debentures, etc. [[Excluding refinancing] / net cash set aside to comply with DSRA					
requirement under loan agreements]					(144.34)
Add/Less: Change in working capital excluding interest payable to Trust	568.14	(217.68)	637.54	527.87	1,915.89
Add: Interest on loans payable to Trust;	180.24	88.33	89.06	378.99	240.45
Add: Change in Share Capital	-		-	***	**
Add: Net amount invested by the Trust in the project entity for service of debt or interest, through internal accruals to the extent allowed under the InvIT Regulations.	91.00	65.00		455.00	550.00
Add: Paid to the Trust for Interest and Contribution Expenses	0.86	4.96	185.43	156.00 331.10	650.00 255.27
Add: Other items of Cash Receipts not eligible to be credited in Statement of Profit &	0.86	4.96	185.43	331.10	255.27
Loss					(1,300.00)
Less: Other items of Cash Payments not eligible to be debited in Statement of Profit & Loss			2.1		
Add/less: Any other item of non-cash expense / non-cash income (net of actual cash flows for these items) or any other income/expense or adjustments not considered for the calculation of profit after tax, if deemed necessary by the Investment Manager, after the [InvIT Closing Date].					1.0
Less: GST on Interest received and earmarked for mitigating obligation subsequently					
Add/Less: Net Amount received from/paid to Hold Co. for discharge of any dues					543.14
Total Adjustments (B)	827.51	(61.61)	908.34	1,379.16	2,056.00
Net Distributable Cash Flows (C)=(A+B)	941.49	4.96	945.60	1,782.68	2,004.21
		-	2	2,702.00	139.12
Use of Opening Balance	-	<u></u>			



DBL Hata – Dargawon Tollways Limited (SPV)

Description	Quarter ended 31 March, 2023	Quarter ended 31 December 2022	Quarter ended 31 March, 2022	Year ended 31st March, 2023	Year ended 31st March, 2022
Profit after tax as per Statement of profit and loss/income and expenditure (standalone)					
(A) Add: Depreciation and amortisation as per Statement of profit and loss/income and	62.17	(4.11)	(57.62)	49.19	(229.76
expenditure	22.86	23.36	23.02	92.70	49.86
Add/less: Loss/gain on sale of infrastructure assets				-	•
Add: Net proceeds (after applicable taxes) from sale of infrastructure assets adjusted for the following:			-		1
 related debts settled or due to be settled from sale proceeds; 	-				
directly attributable transaction costs;					÷
\bullet proceeds reinvested or planned to be reinvested as per Regulation 18(7)(a) of the InvIT Regulations $^{-}$					¥.
Add: Net proceeds (after applicable taxes) from sale of infrastructure assets not distributed pursuant to an earlier plan to re-invest, if such proceeds are not intended to be invested subsequently.					
[Less: Capital expenditure, if any]					
Add/less: Any other item of non-cash expense / non cash income (net of actual cash					
flows for these items), including but not limited to	4				
any decrease/increase in carrying amount of an asset or a liability recognised in the					
statement of profit and loss account on measurement of the asset or the liability at fair value;				-	-
 interest cost as per effective interest rate method [(difference between accrued and actual paid)]; 					
deferred tax, lease rents etc.;			\$ 1		*
 unwinding of interest cost on interest free loan or other debentures; 	•		(= 19.1	7.	
 portion reserve for major maintenance of InvIT assets which has not been accounted for in profit and loss statement; 					
• reserve for debenture/ loan redemption (Excluding any reserve required by any law or	- /				
as per lender's agreement)]					
any amount to be kept aside as required by lenders	-				(32.40)
Excess Liquidity Reserve credited post keeping aside buffer as required by lenders			-		32.40
Net amount kept aside/utilised for mitigating other obligations and contingencies	(0.44)	(2.00)		(7.38)	(100.20)
Less: Repayment of external debt (principal) / redeemable preference shares / debentures, etc. [(Excluding refinancing) / net cash set aside to comply with DSRA requirement under loan agreements]	1				(6,609.79)
Add/Less: Change in working capital excluding interest payable to Trust	220.78	(245.69)	244.14	(28.61)	605.04
Add: Interest on loans payable to Trust;	44.20	189.44	59.72	473.39	259.29
Add: Change in Share Capital	•				-
Add: Net amount invested by the Trust in the project entity for service of debt or					
interest, through internal accruals to the extent allowed under the InvIT Regulations.		39.00		107.00	175.03
Add: Paid to the Trust for Interest and Contribution Expenses	312.86	28.33	325.60	728.68	370.60
Add: Other items of Cash Receipts not eligible to be credited in Statement of Profit & Loss					-
Less: Other items of Cash Payments not eligible to be debited in Statement of Profit & Loss					
Add/less: Any other item of non-cash expense / non-cash income (net of actual cash flows for these items) or any other income/expense or adjustments not considered for the calculation of profit after tax, if deemed necessary by the Investment Manager, after the [InvIT Closing Date].					
Less: GST on Interest received and earmarked for mitigating obligation subsequently			-		
Add/Less: Net Amount received from/paid to Hold Co. for discharge of any dues			li-ar		(602.29)
Total Adjustments (B)	600.26	32.44	652.48	1,365.77	(5,852.46)
Net Distributable Cash Flows (C)=(A+B) Use of Opening Balance	662.44	28.33	594.86	1,414.97	(6,082.22) 6,790.21
Net Paid to InvIT	662.44	28.33	594.86	1,414.97	707.99



DBL Sardarpur Badnawar Tollways Limited (SPV)

Description	Quarter ended 31 March, 2023	Quarter ended 31 December 2022	Quarter ended 31 March, 2022	Year ended 31st March, 2023	Year ended 31st March, 2022
Profit after tax as per Statement of profit and loss/income and expenditure (standalone) (A)	(87.47)	(113.18)	(116.29)	(400.62)	(234.06
Add: Depreciation and amortisation as per Statement of profit and loss/income and expenditure	32.34	33.05	32.32	131.14	70.77
Add/less: Loss/gain on sale of infrastructure assets	•				-
Add: Net proceeds (after applicable taxes) from sale of infrastructure assets adjusted for the following:				27	
 related debts settled or due to be settled from sale proceeds; 					
directly attributable transaction costs;				-	
• proceeds reinvested or planned to be reinvested as per Regulation 18(7)(a) of the InvIT Regulations		1			
Add: Net proceeds (after applicable taxes) from sale of infrastructure assets not distributed pursuant to an earlier plan to re-invest, if such proceeds are not intended to be invested subsequently.					
[Less: Capital expenditure, if any]	-		(£		
Add/less: Any other item of non-cash expense / non cash income (net of actual cash flows for these items), including but not limited to					
 any decrease/increase in carrying amount of an asset or a liability recognised in the statement of profit and loss account on measurement of the asset or the liability at fair value; 					
interest cost as per effective interest rate method [(difference between accrued and)					
actual paid)];				3-	
deferred tax, lease rents etc.;	•			•	
 unwinding of interest cost on interest free loan or other debentures; 				-	
 portion reserve for major maintenance of InvIT assets which has not been accounted for in profit and loss statement; 					
 reserve for debenture/ loan redemption (Excluding any reserve required by any law or as per lender's agreement)] 				- 6	
any amount to be kept aside as required by lenders	-		•		(58.31)
Excess Liquidity Reserve credited post keeping aside buffer as required by lenders	1		-		58.31
Net amount kept aside/utilised for mitigating other obligations and contingencies	15.94	(15.30)	(2.94)	(0.23)	(103.14)
Less: Repayment of external debt (principal) / redeemable preference shares / debentures, etc. [(Excluding refinancing) / net cash set aside to comply with DSRA requirement under loan agreements]			_		(139.03)
Add/Less: Change in working capital excluding interest payable to Trust	(138.35)	332.30	(86.01)	388.96	612.18
Add: Interest on loans payable to Trust;	154.54	47.12	89.71	369.77	130.66
Add: Change in Share Capital				-	
Add: Net amount invested by the Trust in the project entity for service of debt or interest, through internal accruals to the extent allowed under the InvIT Regulations.	23.00			63.00	
Add: Paid to the Trust for Interest and Contribution Expenses	21.65	218.61	77.50	501.30	229.99
Add: Other items of Cash Receipts not eligible to be credited in Statement of Profit & Loss -	21.03	210.01	77.50	501.50	225,55
Less: Other items of Cash Payments not eligible to be debited in Statement of Profit & Loss					
Add/less: Any other item of non-cash expense / non-cash income (net of actual cash flows for these items) or any other income/expense or adjustments not considered for the calculation of profit after tax, if deemed necessary by the Investment Manager, after the [InvIT Closing Date].					
Less: GST on Interest received and earmarked for mitigating obligation subsequently	-			-	
Add/Less: Net Amount received from/paid to Hold Co. for discharge of any dues					(2,424.98)
Total Adjustments (B)	109.12	615.79	110.58	1,453.94	(1,623.56)
Net Distributable Cash Flows (C)=(A+B)	21.65	502.61	(5.71)	1,053.31	(1,857.61)
Use of Opening Balance	21.65	502.61	(5.71)	1,053.31	205.60 (1,652.01)
Net Paid to InvIT	21.65	502.61	(5.71)	1,055.51	(1,032.01)



DBL Silwani – Sultanganj Tollways Limited (SPV)

Description	Quarter ended 31 March, 2023	Quarter ended 31 December 2022	Quarter ended 31 March, 2022	Year ended 31st March, 2023	Year ended 31st March, 2022
Profit after tax as per Statement of profit and loss/income and expenditure (standalone) (A)	167.71	78.34	104.22	513.94	144.14
Add: Depreciation and amortisation as per Statement of profit and loss/income and expenditure	17.60	17.99	17.68	71.37	
Add/less: Loss/gain on sale of infrastructure assets	- 17.00	17.55	17.00	71.57	38.60
Add: Net proceeds (after applicable taxes) from sale of infrastructure assets adjusted for				-	
the following:					
related debts settled or due to be settled from sale proceeds; directly attributable transaction costs;			N	•	í.
 proceeds reinvested or planned to be reinvested as per Regulation 18(7)(a) of the InvIT 	•		I ==		•
Regulations	9				
Add: Net proceeds (after applicable taxes) from sale of infrastructure assets not distributed pursuant to an earlier plan to re-invest, if such proceeds are not intended to be invested subsequently.					
[Less: Capital expenditure, if any]					-
Add/less: Any other item of non-cash expense / non cash income (net of actual cash flows for these items), including but not limited to			1.0		
 any decrease/increase in carrying amount of an asset or a liability recognised in the statement of profit and loss account on measurement of the asset or the liability at fair value; 					
interest cost as per effective interest rate method [(difference between accrued and)			-		
actual paid)]; • deferred tax, lease rents etc.;	-		•		•
unwinding of interest cost on interest free loan or other debentures;	-				
portion reserve for major maintenance of InvIT assets which has not been accounted for in profit and loss statement;	-			•	
reserve for debenture/ loan redemption (Excluding any reserve required by any law or as per lender's agreement)]				•	•
any amount to be kept aside as required by lenders				- :	(1,013.24)
Excess Liquidity Reserve credited post keeping aside buffer as required by lenders	2				1,013.24
Net amount kept aside/utilised for mitigating other obligations and contingencies Less: Repayment of external debt (principal) / redeemable preference shares /	(3.75)	(7.97)	(11.84)	(10.67)	(112.04)
debentures, etc. [[Excluding refinancing] / net cash set aside to comply with DSRA requirement under loan agreements]					(511.68)
Add/Less: Change in working capital excluding interest payable to Trust	666.39	(143.81)	680.86	921.83	1,969.72
Add: Interest on loans payable to Trust;	42.99	27.45	34.58	112.43	65.57
Add: Change in Share Capital					
Add: Net amount invested by the Trust in the project entity for service of debt or interest, through internal accruals to the extent allowed under the InvIT Regulations.	45.00	28.00		137.00	150.00
Add: Paid to the Trust for Interest and Contribution Expenses	28.32	19.69	84.04	223.09	216.84
Add: Other items of Cash Receipts not eligible to be credited in Statement of Profit & Loss			0.101		(900.00)
Less: Other items of Cash Payments not eligible to be debited in Statement of Profit &					(900.00)
Loss			•	-	
Add/less: Any other item of non-cash expense / non-cash income (net of actual cash flows for these items) or any other income/expense or adjustments not considered for the calculation of profit after tax, if deemed necessary by the Investment Manager, after the [InvIT Closing Date].					
Less: GST on Interest received and earmarked for mitigating obligation subsequently					
Add/Less: Net Amount received from/paid to Hold Co. for discharge of any dues					
Total Adjustments (B)	796.55	(58.65)	805.33	1,455.06	917.02
Net Distributable Cash Flows (C)=(A+B)	964.26	19.69	909.56	1,969.00	1,061.16
Use of Opening Balance Net Paid to InvIT	-		-		615.89
NEL FAIG LO INVIT	964.26	19.69	909.56	1,969.00	1,677.06



DBL Sitamau – Suwasara Tollways Limited (SPV)

Description	Quarter ended 31 March, 2023	Quarter ended 31 December 2022	Quarter ended 31 March, 2022	Year ended 31st March, 2023	Year ended 31st March, 2022
Profit after tax as per Statement of profit and loss/income and expenditure (standalone)	105.73	74.08	20.64		
Add: Depreciation and amortisation as per Statement of profit and loss/income and	103.73	74.08	39.61	347.06	98.89
expenditure	37.00	37.80	40.08	149.99	02.02
Add/less: Loss/gain on sale of infrastructure assets	57.00	37.80	40.08	149.99	82.92
Add: Net proceeds (after applicable taxes) from sale of infrastructure assets adjusted for				-	•
the following:					
related debts settled or due to be settled from sale proceeds;			- :		-
directly attributable transaction costs;					
proceeds reinvested or planned to be reinvested as per Regulation 18(7)(a) of the InvIT				•	
Regulations			-		4.0
Add: Net proceeds (after applicable taxes) from sale of infrastructure assets not distributed pursuant to an earlier plan to re-invest, if such proceeds are not intended to					
be invested subsequently.			100		
[Less: Capital expenditure, if any]			•	-	•
Add/less: Any other item of non-cash expense / non cash income (net of actual cash	13-11		•		
			1.		
flows for these items), including but not limited to				-	
• any decrease/increase in carrying amount of an asset or a liability recognised in the					
statement of profit and loss account on measurement of the asset or the liability at fair					
value;				• 4	· ·
interest cost as per effective interest rate method [(difference between accrued and					
actual paid)];			- (4)	4	5
deferred tax, lease rents etc.;					
unwinding of interest cost on interest free loan or other debentures;					
portion reserve for major maintenance of InvIT assets which has not been accounted					
for in profit and loss statement;					
 reserve for debenture/ loan redemption (Excluding any reserve required by any law or as per lender's agreement)] 					
any amount to be kept aside as required by lenders	-				/EDC 041
, and the state of			-	-	(526.94)
Excess Liquidity Reserve credited post keeping aside buffer as required by lenders	2				526.94
 Net amount kept aside/utilised for mitigating other obligations and contingencies 	57.96	(55.16)		(9.02)	(100.20)
Less: Repayment of external debt (principal) / redeemable preference shares /	37.50	(55.10)		(9.02)	(100.20)
debentures, etc. [(Excluding refinancing) / net cash set aside to comply with DSRA					
requirement under loan agreements]					(405 40)
Add/Less: Change in working capital excluding interest payable to Trust	217.88	(64.85)	(100.74)	635.86	(195.49)
Add: Interest on loans payable to Trust;	42.06	8.13	23.26		376.65
Add: Change in Share Capital	42.00	0.13		63.60	42.51
The state of the s					
Add: Net amount invested by the Trust in the project entity for service of debt or					
interest, through internal accruals to the extent allowed under the InvIT Regulations.			-	-	
Add: Paid to the Trust for Interest and Contribution Expenses	23.06	20.09	46.71	150.63	127.15
Add: Other items of Cash Receipts not eligible to be credited in Statement of Profit &					
Loss	•			-	(120.00)
Less: Other items of Cash Payments not eligible to be debited in Statement of Profit &					
Loss	-			•	
Add/less: Any other item of non-cash expense / non-cash income (net of actual cash					
flows for these items) or any other income/expense or adjustments not considered for	1		- 5	11	
the calculation of profit after tax, if deemed necessary by the Investment Manager, after			1	4 1	
the [InvIT Closing Date].			-		
Less: GST on Interest received and earmarked for mitigating obligation subsequently					
Add/Less: Net Amount received from/paid to Hold Co. for discharge of any dues					118.71
Total Adjustments (B)	377.96	(53.99)	9.30	991.06	332.26
Net Distributable Cash Flows (C)=(A+B)	483.69	20.09	48.91	1,338.12	431.15
Use of Opening Balance				1	261.06
Net Paid to InvIT	483.69	20.09	48.91	1,338.12	692.21



DBL Tikamgarh – Nowgaon Tollways Limited (SPV)

Description	Quarter ended 31 March, 2023	Quarter ended 31 December 2022	Quarter ended 31 March, 2022	Year ended 31st March, 2023	Year ended 31st March, 2022
Profit after tax as per Statement of profit and loss/income and expenditure (standalone) (A)	191.23	122.38	(158.79)	638.49	(285.90
Add: Depreciation and amortisation as per Statement of profit and loss/income and expenditure	24,75	25.30	25.10	100.38	56.05
Add/less: Loss/gain on sale of infrastructure assets				¥ 1	
$\label{proceeds} Add: Net proceeds (after applicable taxes) from sale of infrastructure assets adjusted for the following: \mbox{$					
related debts settled or due to be settled from sale proceeds;	-				
directly attributable transaction costs;				• 1	
 proceeds reinvested or planned to be reinvested as per Regulation 18(7)(a) of the InvIT Regulations 					***
Add: Net proceeds (after applicable taxes) from sale of infrastructure assets not distributed pursuant to an earlier plan to re-invest, if such proceeds are not intended to be invested subsequently.					1
[Less: Capital expenditure, if any]	2.1				
Add/less: Any other item of non-cash expense / non cash income (net of actual cash flows for these items), including but not limited to	2		-		
 any decrease/increase in carrying amount of an asset or a liability recognised in the statement of profit and loss account on measurement of the asset or the liability at fair value; 					
 interest cost as per effective interest rate method [(difference between accrued and actual paid)]; 	T 3				
deferred tax, lease rents etc.;				- :	
unwinding of interest cost on interest free loan or other debentures;					
portion reserve for major maintenance of InvIT assets which has not been accounted for in profit and loss statement:	1				
• reserve for debenture/ loan redemption (Excluding any reserve required by any law or as per lender's agreement)]					
any amount to be kept aside as required by lenders				- 1	(1,673.15
Excess Liquidity Reserve credited post keeping aside buffer as required by lenders	4		- 4	-	1,673.15
Net amount kept aside/utilised for mitigating other obligations and contingencies	28.45	(32.66)		(15.93)	(300.30
Less: Repayment of external debt (principal) / redeemable preference shares / debentures, etc. [(Excluding refinancing) / net cash set aside to comply with DSRA requirement under loan agreements]	1				(22.05
Add/Less: Change in working capital excluding interest payable to Trust	(362.52)	641.95	(35.53)	474.07	1,260.02
Add: Interest on loans payable to Trust;	123.86	85.03	78.30	213.33	147.33
Add: Change in Share Capital	•		•	-	
Add: Net amount invested by the Trust in the project entity for service of debt or interest, through internal accruals to the extent allowed under the InvIT Regulations.			62,00	82.00	62.00
Add: Paid to the Trust for Interest and Contribution Expenses	85.69	70.33	115.45	543.83	370.58
Add: Other items of Cash Receipts not eligible to be credited in Statement of Profit & Loss					3,0.00
Less: Other items of Cash Payments not eligible to be debited in Statement of Profit & Loss					
Add/less: Any other item of non-cash expense / non-cash income (net of actual cash flows for these items) or any other income/expense or adjustments not considered for the calculation of profit after tax, if deemed necessary by the Investment Manager, after the [InvIT Closing Date].					
Less: GST on Interest received and earmarked for mitigating obligation subsequently					, les
Add/Less: Net Amount received from/paid to Hold Co. for discharge of any dues			4-1	X.	(288.16)
Total Adjustments (B)	(99.77)	789.95	245.32	1,397.69	1,285.46
Net Distributable Cash Flows (C)=(A+B) Use of Opening Balance	91.46	912.33	86.53	2,036.17	999.57 1,676.14
Net Paid to InvIT	91.46	912.33	86.53	2,036.17	2,675.71



DBL Patan Rehli Tollways Limited (SPV)

Description	Quarter ended 31 March, 2023	Quarter ended 31 December 2022	Quarter ended 31 March, 2022	Year ended 31st March, 2023	Year ended 31st March, 2022
Profit after tax as per Statement of profit and loss/income and expenditure (standalone)					and the second second
(A)	145.95	137.45	(98.69)	288.98	(440.57)
Add: Depreciation and amortisation as per Statement of profit and loss/income and expenditure	101.71	103.97	101.71	412.50	222.64
Add/less: Loss/gain on sale of infrastructure assets			-	- 412.50	222.04
Add: Net proceeds (after applicable taxes) from sale of infrastructure assets adjusted for the following:					
 related debts settled or due to be settled from sale proceeds; 			-		
directly attributable transaction costs;					
 proceeds reinvested or planned to be reinvested as per Regulation 18(7)(a) of the InviT Regulations 					
Add: Net proceeds (after applicable taxes) from sale of infrastructure assets not distributed pursuant to an earlier plan to re-invest, if such proceeds are not intended to be invested subsequently.				•	*
[Less: Capital expenditure, if any]			•	- 1 4	
Add/less: Any other item of non-cash expense / non cash income (net of actual cash				-	-
flows for these items), including but not limited to				-	
 any decrease/increase in carrying amount of an asset or a liability recognised in the statement of profit and loss account on measurement of the asset or the liability at fair value: 					
interest cost as per effective interest rate method [(difference between accrued and			•		•
actual paid)];					
deferred tax, lease rents etc.;				-	
unwinding of interest cost on interest free loan or other debentures;					
 portion reserve for major maintenance of InvIT assets which has not been accounted for in profit and loss statement; 					
 reserve for debenture/ loan redemption (Excluding any reserve required by any law or as per lender's agreement)] 					
any amount to be kept aside as required by lenders				-	
			-	•	(368.21)
Excess Liquidity Reserve credited post keeping aside buffer as required by lenders					368.21
Net amount kept aside/utilised for mitigating other obligations and contingencies Less: Repayment of external debt (principal) / redeemable preference shares /	10.85	(4.51)		(13.53)	(200.20)
debentures, etc. [(Excluding refinancing) / net cash set aside to comply with DSRA requirement under loan agreements]					(42.42)
Add/Less: Change in working capital excluding interest payable to Trust	1,427.58	(567.92)	(531.06)	2,406.52	(13.13) 1,258.49
Add: Interest on loans payable to Trust;	2,121.00	371.02	359.76	772.89	511.64
Add: Change in Share Capital		371.02	-	- 172.89	511.64
Add: Net amount invested by the Trust in the project entity for service of debt or					
interest, through internal accruals to the extent allowed under the InvIT Regulations. Add: Paid to the Trust for Interest and Contribution Expenses	8.00		73.70	8.00	73.70
Add: Other items of Cash Receipts not eligible to be credited in Statement of Profit &	1.37	46.71	199.32	1,339.48	777.61
LOSS				•	
ess: Other items of Cash Payments not eligible to be debited in Statement of Profit & oss					
Add/less: Any other item of non-cash expense / non-cash income (net of actual cash lows for these items) or any other income/expense or adjustments not considered for the calculation of profit after tax, if deemed necessary by the Investment Manager, after					
the [InvIT Closing Date].					
ess: GST on Interest received and earmarked for mitigating obligation subsequently					
add/Less: Net Amount received from/paid to Hold Co. for discharge of any dues				1.4	(3,399.03)
otal Adjustments (B)	1,549.51	(50.74)	203.44	4,925.86	(768.28)
let Distributable Cash Flows (C)=(A+B)	1,695.47	86.71	104.75	5,214.84	(1,208.85)
Use of Opening Balance					371.15
let Paid to InvIT	1,695.47	86.71	104.75	5,214.84	(837.70)



DBL Mundi - Sanawad Tollways Limited (SPV)

Description	Quarter ended 31 March, 2023	Quarter ended 31 December 2022	Quarter ended 31 March, 2022	Year ended 31st March, 2023	Year ended 31st March, 2022
Profit after tax as per Statement of profit and loss/income and expenditure (standalone)	My Hours	36. 20.803	MILLION CO.	CALL INVESTMENT	S. Nales Intelligence
(A)	129.37	57.14	72.74	280.04	29.01
Add: Depreciation and amortisation as per Statement of profit and loss/income and expenditure	48.89	49.97	48.89	198.26	107.01
Add/less: Loss/gain on sale of infrastructure assets			196 - 1		
Add: Net proceeds (after applicable taxes) from sale of infrastructure assets adjusted for the following:			- 18.		
 related debts settled or due to be settled from sale proceeds; 			• 7		
directly attributable transaction costs;					
 proceeds reinvested or planned to be reinvested as per Regulation 18(7)(a) of the InvIT Regulations 					
Add: Net proceeds (after applicable taxes) from sale of infrastructure assets not distributed pursuant to an earlier plan to re-invest, if such proceeds are not intended to be invested subsequently.					
[Less: Capital expenditure, if any]					-
Add/less: Any other item of non-cash expense / non cash income (net of actual cash flows for these items), including but not limited to			•		
any decrease/increase in carrying amount of an asset or a liability recognised in the		1		-	-
statement of profit and loss account on measurement of the asset or the liability at fair value;					
• interest cost as per effective interest rate method [(difference between accrued and					
actual paid)];			152.7		
deferred tax, lease rents etc.;			•	- 1-	
 unwinding of interest cost on interest free loan or other debentures; 					-
 portion reserve for major maintenance of InvIT assets which has not been accounted for in profit and loss statement; 			-2-		
 reserve for debenture/ loan redemption (Excluding any reserve required by any law or as per lender's agreement)] 			2,	.4	
any amount to be kept aside as required by lenders					(97.94)
Excess Liquidity Reserve credited post keeping aside buffer as required by lenders					97.94
Net amount kept aside/utilised for mitigating other obligations and contingencies	48.84	(40.97)		(2.11)	(200.40)
Less: Repayment of external debt (principal) / redeemable preference shares / debentures, etc. [(Excluding refinancing) / net cash set aside to comply with DSRA					
requirement under loan agreements]	(257.42)	505.54	(200.70)	-	0.16
Add/Less: Change in working capital excluding interest payable to Trust Add: Interest on loans payable to Trust;	(257.12) 126.80	565.51	(266.70)	574.86	824.14
Add: Interest on loans payable to Trust; Add: Change in Share Capital	126.80	78.35	95.34	353.67	145.53
			•		•
Add: Net amount invested by the Trust in the project entity for service of debt or interest, through internal accruals to the extent allowed under the InvIT Regulations.			0.00	50.00	4.45
Add: Paid to the Trust for Interest and Contribution Expenses	60.89	157.05	8.00 87.67	50.00	8.00
Add: Other items of Cash Receipts not eligible to be credited in Statement of Profit &	00.05	137.03	87.07	503.29	287.58
Loss Less: Other items of Cash Payments not eligible to be debited in Statement of Profit &					
Loss			<u>.</u>		
Add/less: Any other item of non-cash expense / non-cash income (net of actual cash flows for these items) or any other income/expense or adjustments not considered for the calculation of profit after tax, if deemed necessary by the Investment Manager, after the [InvIT Closing Date].					
Less: GST on Interest received and earmarked for mitigating obligation subsequently					
Add/Less: Net Amount received from/paid to Hold Co. for discharge of any dues					1,074.11
Total Adjustments (B)	28.30	809.91	(26.80)	1,677.97	2,246.14
Net Distributable Cash Flows (C)=(A+B)	157.67	867.05	45.94	1,958.00	2,275.15
				7	
Use of Opening Balance			-	-	122.70



DBL Jaora – Sailana Tollways Limited (SPV)

Description	Quarter ended 31 March, 2023	Quarter ended 31 December 2022	Quarter ended 31 March, 2022	Year ended 31st March, 2023	Year ended 31st March, 2022
Profit after tax as per Statement of profit and loss/income and expenditure (standalone) (A)	158.85	121.96	89.20	658.02	64.89
Add: Depreciation and amortisation as per Statement of profit and loss/income and expenditure					
Add/less: Loss/gain on sale of infrastructure assets				-	-
Add: Net proceeds (after applicable taxes) from sale of infrastructure assets adjusted for					
the following:			A		
related debts settled or due to be settled from sale proceeds;					
directly attributable transaction costs;					
 proceeds reinvested or planned to be reinvested as per Regulation 18(7)(a) of the InvIT Regulations 					
Add: Net proceeds (after applicable taxes) from sale of infrastructure assets not distributed pursuant to an earlier plan to re-invest, if such proceeds are not intended to be invested subsequently.					
			•		*
[Less: Capital expenditure, if any]				- 4	
Add/less: Any other item of non-cash expense / non cash income (net of actual cash flows for these items), including but not limited to			•		
 any decrease/increase in carrying amount of an asset or a liability recognised in the statement of profit and loss account on measurement of the asset or the liability at fair value; 					
 interest cost as per effective interest rate method [(difference between accrued and actual paid)]; 					
deferred tax, lease rents etc.;				•	-
				-	•
• unwinding of interest cost on interest free loan or other debentures;			L-1	-	
 portion reserve for major maintenance of InvIT assets which has not been accounted for in profit and loss statement; 					
 reserve for debenture/ loan redemption (Excluding any reserve required by any law or as per lender's agreement)] 					
any amount to be kept aside as required by lenders			-		(310.33
Excess Liquidity Reserve credited post keeping aside buffer as required by lenders			-		310.33
Net amount kept aside/utilised for mitigating other obligations and contingencies Less: Repayment of external debt (principal) / redeemable preference shares /	3.27	(4.68)	(201.25)	(0.96)	(201.25
debentures, etc. [(Excluding refinancing) / net cash set aside to comply with DSRA requirement under loan agreements]					
Add/Less: Change in working capital excluding interest payable to Trust	(403.26)	786.71	(299.19)	647.29	872.34
Add: Interest on loans payable to Trust;	128.14	53.01	73.92	342.66	120.12
Add: Change in Share Capital			,,,,,	-	120.12
Add: Net amount invested by the Trust in the project entity for service of debt or					
interest, through internal accruals to the extent allowed under the InvIT Regulations.	113.00		375.00	220.00	375.00
Add: Paid to the Trust for Interest and Contribution Expenses	1.25	173.69	71.04	345.23	249.91
Add: Other items of Cash Receipts not eligible to be credited in Statement of Profit & Loss				_	(200.00
Less: Other items of Cash Payments not eligible to be debited in Statement of Profit & Loss			(922.88)		(922.88
Add/less: Any other item of non-cash expense / non-cash income (net of actual cash flows for these items) or any other income/expense or adjustments not considered for the calculation of profit after tax, if deemed necessary by the Investment Manager, after the [InvIT Closing Date].					
Less: GST on Interest received and earmarked for mitigating obligation subsequently				-	- 1
Add/Less: Net Amount received from/paid to Hold Co. for discharge of any dues			A.	1	1,535.86
Total Adjustments (B)	(157.61)	1,008.73	(903.34)	1,554.22	1,829.11
Net Distributable Cash Flows (C)=(A+B) Use of Opening Balance	1.24	1,130.69	(814.14)	2,212.23	1,894.00
Net Paid to InvIT	1.24	1,130.69	(814.14)	2,212.23	505.91 2.399.91
		2,230.03	(014.14)	4,414.43	2,000,01



DBL Uchera - Nagod Tollways Limited (SPV)

Description	Quarter ended 31 March, 2023	Quarter ended 31 December 2022	Quarter ended 31 March, 2022	Year ended 31st March, 2023	Year ended 31st March, 2022
Profit after tax as per Statement of profit and loss/income and expenditure (standalone)	HINNEY HOLDER TO THE REAL PROPERTY OF THE PERSON OF THE PE				
(A)	248.75	184.12	168.98	927.48	226.32
Add: Depreciation and amortisation as per Statement of profit and loss/income and expenditure	19.46	19.89	19.45	78.92	42.77
Add/less: Loss/gain on sale of infrastructure assets	20110	15.05	- 15.45	78.52	42.77
Add: Net proceeds (after applicable taxes) from sale of infrastructure assets adjusted for the following:					
 related debts settled or due to be settled from sale proceeds; 			-		
directly attributable transaction costs;					
 proceeds reinvested or planned to be reinvested as per Regulation 18(7)(a) of the InvIT Regulations 					
Add: Net proceeds (after applicable taxes) from sale of infrastructure assets not distributed pursuant to an earlier plan to re-invest, if such proceeds are not intended to be invested subsequently.					
[Less: Capital expenditure, if any]			-	-	*
Add/less: Any other item of non-cash expense / non cash income (net of actual cash			-	-	*1
flows for these items), including but not limited to any decrease/increase in carrying amount of an asset or a liability recognised in the				4	4
statement of profit and loss account on measurement of the asset or the liability at fair					
value;					
 interest cost as per effective interest rate method [(difference between accrued and actual paid)]; 					
deferred tax, lease rents etc.;					<u>`</u>
unwinding of interest cost on interest free loan or other debentures;				•	
portion reserve for major maintenance of InvIT assets which has not been accounted			-	•	•
for in profit and loss statement;					
 reserve for debenture/ loan redemption (Excluding any reserve required by any law or 					-
as per lender's agreement)]			-		
any amount to be kept aside as required by lenders					(326.66)
Excess Liquidity Reserve credited post keeping aside buffer as required by lenders					326.66
Net amount kept aside/utilised for mitigating other obligations and contingencies	636.88	(613.11)		(21.29)	(100.20)
Less: Repayment of external debt (principal) / redeemable preference shares /				(22,25)	(100.20)
debentures, etc. [(Excluding refinancing) / net cash set aside to comply with DSRA					
requirement under loan agreements]					(744.11)
Add/Less: Change in working capital excluding interest payable to Trust	(256.31)	635.56	(183.16)	620.86	893.43
Add: Interest on loans payable to Trust;	6.67	23.54	17.81	30.20	44.12
Add: Change in Share Capital			-		
Add: Net amount invested by the Trust in the project entity for service of debt or					
interest, through internal accruals to the extent allowed under the InvIT Regulations.			20.00		20.00
Add: Paid to the Trust for Interest and Contribution Expenses	54.99	47.67	48.11	261.42	158.85
Add: Other items of Cash Receipts not eligible to be credited in Statement of Profit &					20.00
LOSS					(220.00)
ess: Other items of Cash Payments not eligible to be debited in Statement of Profit &					
.oss			(682.00)	- 4	(682.00)
Add/less: Any other item of non-cash expense / non-cash income (net of actual cash illows for these items) or any other income/expense or adjustments not considered for					
he calculation of profit after tax, if deemed necessary by the Investment Manager, after					
he [InvIT Closing Date].					
ess: GST on Interest received and earmarked for mitigating obligation subsequently					
Add/Less: Net Amount received from/paid to Hold Co. for discharge of any dues	Y				2,211.80
Total Adjustments (B)	461.69	113.54	(759.77)	970.10	1,624.67
Net Distributable Cash Flows (C)=(A+B)	710.44	297.67	(590.80)	1,897.58	1,850.99
Use of Opening Balance					845.17
Net Paid to InvIT	710.44	297.67	(590.80)	1,897.58	2,696.16



DBL Anandapuram Anakapalli Highways Private Limited (SPV)

Description	Quarter ended 31 March, 2023	Quarter ended 31 December 2022	Quarter ended 31 March, 2022	Year ended 31st March, 2023	Year ended 31st March, 2022
Profit after tax as per Statement of profit and loss/income and expenditure (standalone) (A)	2,129.85	(1,854.79)	A ISI	275.06	
Add: Depreciation and amortisation as per Statement of profit and loss/income and expenditure	2,225,05	(1,034.75)		275.06	
Add/less: Loss/gain on sale of infrastructure assets					
Add: Net proceeds (after applicable taxes) from sale of infrastructure assets adjusted for				•	
the following:					
related debts settled or due to be settled from sale proceeds;					
directly attributable transaction costs;					
 proceeds reinvested or planned to be reinvested as per Regulation 18(7)(a) of the InvIT Regulations 					
Add: Net proceeds (after applicable taxes) from sale of infrastructure assets not				•	
distributed pursuant to an earlier plan to re-invest, if such proceeds are not intended to		1			
be invested subsequently.					
[Less: Capital expenditure, if any]					
Add/less: Any other item of non-cash expense / non cash income (net of actual cash				-	
flows for these items), including but not limited to					
any decrease/increase in carrying amount of an asset or a liability recognised in the				•	
statement of profit and loss account on measurement of the asset or the liability at fair					
value; • interest cost as per effective interest rate method [(difference between accrued and					
actual paid)];					
deferred tax, lease rents etc.;					
unwinding of interest cost on interest free loan or other debentures;					
portion reserve for major maintenance of InvIT assets which has not been accounted				-	
for in profit and loss statement;				- 2	
 reserve for debenture/ loan redemption (Excluding any reserve required by any law or as per lender's agreement)] 					
any amount to be kept aside as required by lenders				-	
Excess Liquidity Reserve credited post keeping aside buffer as required by lenders				-	
Net amount kept aside/utilised for mitigating other obligations and contingencies	66.55	(675.42)		(500.00)	
Less: Repayment of external debt (principal) / redeemable preference shares /	00.00	(073.42)		(608.88)	
debentures, etc. [(Excluding refinancing) / net cash set aside to comply with DSRA requirement under loan agreements]					
Add/Less: Change in working capital excluding interest payable to Trust	(6,149.97)	(8,740.37)		(14,890.34)	
Add: Interest on loans payable to Trust; Add: Change in Share Capital	3,638.57	1,593.95		5,232.52	
Add: Net amount invested by the Trust in the project entity for service of debt or				-	
interest, through internal accruals to the extent allowed under the InvIT Regulations.	315.00	3,500.00		3,815.00	
Add: Paid to the Trust for Interest and Contribution Expenses	964,60	22.05		986.65	
Add: Other items of Cash Receipts not eligible to be credited in Statement of Profit & Loss				500.05	
Less: Other items of Cash Payments not eligible to be debited in Statement of Profit &					
Loss. Other items of Cash Payments not eligible to be debited in Statement of Profit &					
Add/less: Any other item of non-cash expense / non-cash income (net of actual cash flows for these items) or any other income/expense or adjustments not considered for the calculation of profit after tax, if deemed necessary by the Investment Manager, after the [InvIT Closing Date].					
				•	
ess: GST on Interest received and earmarked for mitigating obligation subsequently				• 1	
Add/Less: Net Amount received from/paid to Hold Co. for discharge of any dues		8,147.02		8,147.02	
otal Adjustments (B)	(1,165.25)	3,847.23		2,681.98	-
Net Distributable Cash Flows (C)=(A+B)	964.60	1,992.44	100	2,957.04	
Use of Opening Balance		6,069.61		6,069.61	
let Paid to InvIT		0,000101			



DBL Bellary Byrapura Highways Private Limited (SPV)

Description	Quarter ended 31 March, 2023	Quarter ended 31 December 2022	Quarter ended 31 March, 2022	Year ended 31st March, 2023	Year ended 31st March, 2022
Profit after tax as per Statement of profit and loss/income and expenditure (standalone)	4 150000		line and the second		
Add: Depreciation and amortisation as per Statement of profit and loss/income and	1,139.19	743.83		1,883.03	
expenditure					
Add/less: Loss/gain on sale of infrastructure assets					
Add: Net proceeds (after applicable taxes) from sale of infrastructure assets adjusted for				-	
the following:					
 related debts settled or due to be settled from sale proceeds; 					
directly attributable transaction costs;					
 proceeds reinvested or planned to be reinvested as per Regulation 18(7)(a) of the InvIT 				-	
Regulations					
Add: Net proceeds (after applicable taxes) from sale of infrastructure assets not					
distributed pursuant to an earlier plan to re-invest, if such proceeds are not intended to					
be invested subsequently.					
Less: Capital expenditure, if any]					
Add/less: Any other item of non-cash expense / non cash income (net of actual cash				-	
lows for these items), including but not limited to					
any decrease/increase in carrying amount of an asset or a liability recognised in the				-	
statement of profit and loss account on measurement of the asset or the liability at fair					
/alue;					
interest cost as per effective interest rate method [(difference between accrued and				-	
actual paid)];			1		
deferred tax, lease rents etc.;				-	
unwinding of interest cost on interest free loan or other debentures;				•	
portion reserve for major maintenance of InvIT assets which has not been accounted					
or in profit and loss statement;					
reserve for debenture/ loan redemption (Excluding any reserve required by any law or					
as per lender's agreement)]					
any amount to be kept aside as required by lenders					
Excess Liquidity Reserve credited post keeping aside buffer as required by lenders				-	
Net amount kept aside/utilised for mitigating other obligations and contingencies	37.62	(556.62)		(518.99)	
ess: Repayment of external debt (principal) / redeemable preference shares /					
debentures, etc. [(Excluding refinancing) / net cash set aside to comply with DSRA	1				
equirement under loan agreements]	(0.00)	(0.00)		(0.00)	
Add/Less: Change in working capital excluding interest payable to Trust	794.60	(11,950.37)		(11,155.77)	
dd: Interest on loans payable to Trust;	778.58	827.86		1,606.44	
dd: Change in Share Capital				-	
dd: Net amount invested by the Trust in the project entity for service of debt or terest, through internal accruals to the extent allowed under the InvIT Regulations.					
dd: Paid to the Trust for Interest and Contribution Expenses	1,639.32	10.76		1,650.09	
dd: Other items of Cash Receipts not eligible to be credited in Statement of Profit &	2,000.02	10.78		1,050.09	
OSS					
ess: Other items of Cash Payments not eligible to be debited in Statement of Profit &				•	
DSS					
dd/less: Any other item of non-cash expense / non-cash income (net of actual cash ows for these items) or any other income/expense or adjustments not considered for					
e calculation of profit after tax, if deemed necessary by the Investment Manager, after				_ 14	
e [InvIT Closing Date].				-	
ess: GST on Interest received and earmarked for mitigating obligation subsequently					
dd/Less: Net Amount received from/paid to Hold Co. for discharge of any dues		0.405.55			
otal Adjustments (B)	2 250 42	8,135.59		8,135.59	
et Distributable Cash Flows (C)=(A+B)	3,250.13	(3,532.78)	1.0	(282.65)	
se of Opening Balance	4,389.32	(2,788.94)	•	1,600.38	
et Paid to InvIT	4,389.32	3,392.70 603.76		3,392.70	-
				4,993.08	



DBL Gorhar Khairatunda Highways Private Limited (SPV)

Description	Quarter ended 31 March, 2023	Quarter ended 31 December 2022	Quarter ended 31 March, 2022	Year ended 31st March, 2023	Year ended 31st March, 2022
Profit after tax as per Statement of profit and loss/income and expenditure (standalone)					
(A)	782.22	1,027.25		1,809.46	
Add: Depreciation and amortisation as per Statement of profit and loss/income and expenditure				/	
Add/less: Loss/gain on sale of infrastructure assets					
Add: Net proceeds (after applicable taxes) from sale of infrastructure assets adjusted for				-	
the following:		2			
 related debts settled or due to be settled from sale proceeds; 					
directly attributable transaction costs;				+1.	
 proceeds reinvested or planned to be reinvested as per Regulation 18(7)(a) of the InvIT Regulations 			1		
Add: Net proceeds (after applicable taxes) from sale of infrastructure assets not					
distributed pursuant to an earlier plan to re-invest, if such proceeds are not intended to					
be invested subsequently.					
[Less: Capital expenditure, if any]				1.1	
Add/less: Any other item of non-cash expense / non cash income (net of actual cash					
flows for these items), including but not limited to					
any decrease/increase in carrying amount of an asset or a liability recognised in the					
statement of profit and loss account on measurement of the asset or the liability at fair					
value;					
interest cost as per effective interest rate method [(difference between accrued and				•	
actual paid)];					
				* .	
deferred tax, lease rents etc.;					
unwinding of interest cost on interest free loan or other debentures;				-	
portion reserve for major maintenance of InvIT assets which has not been accounted					
or in profit and loss statement;					
reserve for debenture/ loan redemption (Excluding any reserve required by any law or					
as per lender's agreement)]					
any amount to be kept aside as required by lenders				3-	
• Excess Liquidity Reserve credited post keeping aside buffer as required by lenders				- 4	
Net amount kept aside/utilised for mitigating other obligations and contingencies	430.15	(935.71)		(505.55)	
Less: Repayment of external debt (principal) / redeemable preference shares /	430.13	(333.71)		(505.56)	
debentures, etc. [(Excluding refinancing) / net cash set aside to comply with DSRA					
requirement under loan agreements]					
				•	
Add/Less: Change in working capital excluding interest payable to Trust	(2,660.48)	(9,124.45)		(11,784.92)	
Add: Interest on loans payable to Trust;	1,448.11	697.47		2,145.58	
Add: Change in Share Capital				-	
Add: Net amount invested by the Trust in the project entity for service of debt or			+		
nterest, through internal accruals to the extent allowed under the InvIT Regulations.					
Add: Paid to the Trust for Interest and Contribution Expenses	548.45	9.22		557.67	
Add: Other items of Cash Receipts not eligible to be credited in Statement of Profit & oss					
ess: Other items of Cash Payments not eligible to be debited in Statement of Profit &				-	
oss				_	
Add/less: Any other item of non-cash expense / non-cash income (net of actual cash					
ows for these items) or any other income/expense or adjustments not considered for					
				_ 1	
he calculation of profit after tax, if deemed necessary by the Investment Manager, after he [invIT Closing Date].					
ine [mail Glosing Date].				•	
ess: GST on Interest received and earmarked for mitigating obligation subsequently					
dd/Less: Net Amount received from/paid to Hold Co. for discharge of any dues		6,739.46		6,739.46	
otal Adjustments (B)	(233.77)	(2,614.01)	-	(2,847.78)	
et Distributable Cash Flows (C)=(A+B)	548.45	(1,586.76)		(1,038.31)	
Jse of Opening Balance	540.43	3,825.98			
et Paid to InvIT	548.45	2,239.22		3,825.98	•
72.70 07 070	348.45	2,239.22	141	2,787.67	



DBL Sangli Borgaon Highways Private Limited (SPV)

Description	Quarter ended 31 March, 2023	Quarter ended 31 December 2022	Quarter ended 31 March, 2022	Year ended 31st March, 2023	Year ended 31st March, 2022
Profit after tax as per Statement of profit and loss/income and expenditure (standalone)	erselist billioned a second second				
A)	1,358.11	1,292.56		2,650.66	
Add: Depreciation and amortisation as per Statement of profit and loss/income and expenditure					
Add/less: Loss/gain on sale of infrastructure assets					
Add: Net proceeds (after applicable taxes) from sale of infrastructure assets adjusted for he following:					
related debts settled or due to be settled from sale proceeds;					
directly attributable transaction costs;					
proceeds reinvested or planned to be reinvested as per Regulation 18(7)(a) of the InvIT regulations					
kdd: Net proceeds (after applicable taxes) from sale of infrastructure assets not listributed pursuant to an earlier plan to re-invest, if such proceeds are not intended to be invested subsequently.					
Less: Capital expenditure, if any]					
add/less: Any other item of non-cash expense / non cash income (net of actual cash lows for these items), including but not limited to					
any decrease/increase in carrying amount of an asset or a liability recognised in the					
tatement of profit and loss account on measurement of the asset or the liability at fair					
interest cost as per effective interest rate method [(difference between accrued and ctual paid)];					
deferred tax, lease rents etc.;					
unwinding of interest cost on interest free loan or other debentures;					
portion reserve for major maintenance of InvIT assets which has not been accounted or in profit and loss statement;					
reserve for debenture/ loan redemption (Excluding any reserve required by any law or sper lender's agreement)					
any amount to be kept aside as required by lenders				-	
any anisant to be nepresent as required by ferracis					
Excess Liquidity Reserve credited post keeping aside buffer as required by lenders				-	
Net amount kept aside/utilised for mitigating other obligations and contingencies	1,040.94	(1,551.40)		(510.46)	
ess: Repayment of external debt (principal) / redeemable preference shares / ebentures, etc. [(Excluding refinancing) / net cash set aside to comply with DSRA equirement under loan agreements]					
dd/Less: Change in working capital excluding interest payable to Trust	(4,563.39)	(13,923.09)		(18,486.48)	
dd: Interest on loans payable to Trust;	2,164.35	929.92		3,094.27	
dd: Change in Share Capital	2,204,55	323.32		5,054.27	
dd: Net amount invested by the Trust in the project entity for service of debt or					
nterest, through internal accruals to the extent allowed under the InvIT Regulations.		950.00		950.00	
dd: Paid to the Trust for Interest and Contribution Expenses	829.56	10.53		840.09	
dd: Other items of Cash Receipts not eligible to be credited in Statement of Profit & oss					
ess: Other items of Cash Payments not eligible to be debited in Statement of Profit & oss					
dd/less: Any other item of non-cash expense / non-cash income (net of actual cash ows for these items) or any other income/expense or adjustments not considered for ne calculation of profit after tax, if deemed necessary by the Investment Manager, after ne [InvIT Closing Date].					
ess: GST on Interest received and earmarked for mitigating obligation subsequently				-	
dd/Less: Net Amount received from/paid to Hold Co. for discharge of any dues		14,841.18		14,841.18	
otal Adjustments (B)	(528.54)	1,257.13		728.59	
	829.56	2,549.69	-	3,379.25	
et Distributable Cash Flows (C)=(A+B)					
et Distributable Cash Flows (C)=(A+B) Use of Opening Balance	- 025.50	380.84		380.84	



DBL Bangalore Nidagatta Highways Private Limited (SPV)

Description	Quarter ended 31 March, 2023	Quarter ended 31 December 2022	Quarter ended 31 March, 2022	Year ended 31st March, 2023	Year ended 31st March, 2022
Profit after tax as per Statement of profit and loss/income and expenditure (standalone) (A)					
Add: Depreciation and amortisation as per Statement of profit and loss/income and					
expenditure					
Add/less: Loss/gain on sale of infrastructure assets					
Add: Net proceeds (after applicable taxes) from sale of infrastructure assets adjusted for					
the following:					
 related debts settled or due to be settled from sale proceeds; 					
directly attributable transaction costs;					
 proceeds reinvested or planned to be reinvested as per Regulation 18(7)(a) of the InvIT 				•	
Regulations				T	
Add: Net proceeds (after applicable taxes) from sale of infrastructure assets not				•	
distributed pursuant to an earlier plan to re-invest, if such proceeds are not intended to					
be invested subsequently.					
[Less: Capital expenditure, if any]				-	
Add/less: Any other item of non-cash expense / non cash income (net of actual cash					
flows for these items), including but not limited to					
 any decrease/increase in carrying amount of an asset or a liability recognised in the 				•	
statement of profit and loss account on measurement of the asset or the liability at fair					
value;					
interest cost as per effective interest rate method [(difference between accrued and				-	
actual paid)];					
deferred tax, lease rents etc.;					
 unwinding of interest cost on interest free loan or other debentures; 					
portion reserve for major maintenance of InvIT assets which has not been accounted					
for in profit and loss statement;					
reserve for debenture/ loan redemption (Excluding any reserve required by any law or				-	
as per lender's agreement)]					
any amount to be kept aside as required by lenders					
Excess Liquidity Reserve credited post keeping aside buffer as required by lenders					
Net amount kept aside/utilised for mitigating other obligations and contingencies					
ess: Repayment of external debt (principal) / redeemable preference shares /	(107.65)			(107.65)	
debentures, etc. [(Excluding refinancing) / net cash set aside to comply with DSRA					
equirement under loan agreements]			a > 0		
add/Less: Change in working capital excluding interest payable to Trust					
dd: Interest on loans payable to Trust;					
dd: Change in Share Capital					
dd: Net amount invested by the Trust in the project entity for service of debt or					
nterest, through internal accruals to the extent allowed under the InvIT Regulations				- II	
dd: Paid to the Trust for Interest and Contribution Expenses				18	
dd: Other items of Cash Receipts not eligible to be credited in Statement of Profit &				-	
oss					
ess: Other items of Cash Payments not eligible to be debited in Statement of Profit &					
oss					
dd/less: Any other item of non-only					
dd/less: Any other item of non-cash expense / non-cash income (net of actual cash					
ows for these items) or any other income/expense or adjustments not considered for	4 (34)				
ne calculation of profit after tax, if deemed necessary by the Investment Manager, after ne [InvIT Closing Date].			10		
to (myrr closing Date).					
ess: GST on Interest received and earmarked for mitigating obligation subsequently					
dd/Less: Net Amount received from/paid to Hold Co. for discharge of any dues				-	
otal Adjustments (B)	(107.65)			(107.65)	
et Distributable Cash Flows (C)=(A+B) se of Opening Balance	(107.65)			(107.65)	
se of Opening dalance	107.65				
et Paid to InvIT	107.05			107.65	



DBL Byrapura Challakere Highways Private Limited (SPV)

Description	Quarter ended 31 March, 2023	Quarter ended 31 December 2022	Quarter ended 31 March, 2022	Year ended 31st March, 2023	Year ended 31st March, 2022
Profit after tax as per Statement of profit and loss/income and expenditure (standalone)				(MITTER STATE OF STAT	1.11 Mill 34.
A)				-	
Add: Depreciation and amortisation as per Statement of profit and loss/income and expenditure					
Add/less: Loss/gain on sale of infrastructure assets					
Add: Net proceeds (after applicable taxes) from sale of infrastructure assets adjusted for the following:					
related debts settled or due to be settled from sale proceeds;					
directly attributable transaction costs;				-	
proceeds reinvested or planned to be reinvested as per Regulation 18(7)(a) of the InviT Regulations				11	
Add: Net proceeds (after applicable taxes) from sale of infrastructure assets not distributed pursuant to an earlier plan to re-invest, if such proceeds are not intended to					
be invested subsequently.					
[Less: Capital expenditure, if any]				•	
Add/less: Any other item of non-cash expense / non cash income (net of actual cash flows for these items), including but not limited to					
any decrease/increase in carrying amount of an asset or a liability recognised in the					
statement of profit and loss account on measurement of the asset or the liability at fair value;					
 interest cost as per effective interest rate method [(difference between accrued and 					
actual paid)];					
deferred tax, lease rents etc.;					
unwinding of interest cost on interest free loan or other debentures;					
portion reserve for major maintenance of InvIT assets which has not been accounted or in profit and loss statement;					
reserve for debenture/ loan redemption (Excluding any reserve required by any law or is per lender's agreement)]			(
any amount to be kept aside as required by lenders					
Excess Liquidity Reserve credited post keeping aside buffer as required by lenders					
Net amount kept aside/utilised for mitigating other obligations and contingencies	(801.87)			(801.87)	
ess: Repayment of external debt (principal) / redeemable preference shares / lebentures, etc. [(Excluding refinancing) / net cash set aside to comply with DSRA					
equirement under loan agreements]					
Add/Less: Change in working capital excluding interest payable to Trust				•	
dd: Interest on loans payable to Trust;				•	
dd: Change in Share Capital					
Add: Net amount invested by the Trust in the project entity for service of debt or					
nterest, through internal accruals to the extent allowed under the InvIT Regulations.					
Add: Paid to the Trust for Interest and Contribution Expenses					
Add: Other items of Cash Receipts not eligible to be credited in Statement of Profit & .oss					
ess: Other items of Cash Payments not eligible to be debited in Statement of Profit &oss					
Add/less: Any other item of non-cash expense / non-cash income (net of actual cash flows for these items) or any other income/expense or adjustments not considered for the calculation of profit after tax, if deemed necessary by the Investment Manager, after the [InvIT Closing Date].					
ess: GST on Interest received and earmarked for mitigating obligation subsequently					
Add/Less: Net Amount received from/paid to Hold Co. for discharge of any dues				-	
otal Adjustments (B)	(801.87)	7.5	•	(801.87)	
let Distributable Cash Flows (C)=(A+B)	(801.87)	•	•	(801.87)	
Use of Opening Balance	1,701.87			1,701.87	
let Paid to InvIT	900.00		-	900.00	



DBL Chandikhole Bhadrak Highways Private Limited (SPV)

Description	Quarter ended 31 March, 2023	Quarter ended 31 December 2022	Quarter ended 31 March, 2022	Year ended 31st March, 2023	Year ended 31st March, 2022
Profit after tax as per Statement of profit and loss/income and expenditure (standalone) (A)	1 - 1 - 1 - 1 - 1 - 1 - 1 - 1 - 1 - 1 -				
Add: Depreciation and amortisation as per Statement of profit and loss/income and expenditure				*	
Add/less: Loss/gain on sale of infrastructure assets					
Add: Net proceeds (after applicable taxes) from sale of infrastructure assets adjusted for					
the following:					
related debts settled or due to be settled from sale proceeds;					
directly attributable transaction costs;					
 proceeds reinvested or planned to be reinvested as per Regulation 18(7)(a) of the InvIT Regulations 					
Add: Net proceeds (after applicable taxes) from sale of infrastructure assets not distributed pursuant to an earlier plan to re-invest, if such proceeds are not intended to be invested subsequently.					
[Less: Capital expenditure, if any]				-	
Add/less: Any other item of non-cash expense / non cash income (net of actual cash flows for these items), including but not limited to				•	
 any decrease/increase in carrying amount of an asset or a liability recognised in the 				-	
statement of profit and loss account on measurement of the asset or the liability at fair value;					
 interest cost as per effective interest rate method [(difference between accrued and actual paid)]; 					
deferred tax, lease rents etc.;					
unwinding of interest cost on interest free loan or other debentures;					
portion reserve for major maintenance of InvIT assets which has not been accounted or in profit and loss statement;					
r reserve for debenture/ loan redemption (Excluding any reserve required by any law or as per lender's agreement)				•	
r any amount to be kept aside as required by lenders					
• Excess Liquidity Reserve credited post keeping aside buffer as required by lenders					
Net amount kept aside/utilised for mitigating other obligations and contingencies	(813.10)			(813.10)	
Less: Repayment of external debt (principal) / redeemable preference shares / debentures, etc. [(Excluding refinancing) / net cash set aside to comply with DSRA requirement under loan agreements]					
Add/Less: Change in working capital excluding interest payable to Trust					
dd: Interest on loans payable to Trust;					
dd: Change in Share Capital					
dd: Net amount invested by the Trust in the project entity for service of debt or nterest, through internal accruals to the extent allowed under the InvIT Regulations.					
Add: Paid to the Trust for Interest and Contribution Expenses					
dd: Other items of Cash Receipts not eligible to be credited in Statement of Profit & oss					
ess: Other items of Cash Payments not eligible to be debited in Statement of Profit & oss				•	
dd/less: Any other item of non-cash expense / non-cash income (net of actual cash					
lows for these items) or any other income/expense or adjustments not considered for he calculation of profit after tax, if deemed necessary by the Investment Manager, after					
he [InvIT Closing Date].					
ess: GST on Interest received and earmarked for mitigating obligation subsequently					
dd/Less: Net Amount received from/paid to Hold Co. for discharge of any dues					
otal Adjustments (B)	(813.10)	-	•	(813.10)	
et Distributable Cash Flows (C)=(A+B)	(813.10)	•		(813.10)	
Jse of Opening Balance	6,013.10			6,013.10	
et Paid to InvIT	5,200.00		200	5,200.00	



DBL Rewa Sidhi Highways Private Limited (SPV)

Description	Quarter ended 31 March, 2023	Quarter ended 31 December 2022	Quarter ended 31 March, 2022	Year ended 31st March, 2023	Year ended 31st March, 2022
Profit after tax as per Statement of profit and loss/income and expenditure (standalone) (A)	Manageria 1 - maille il II				
Add: Depreciation and amortisation as per Statement of profit and loss/income and expenditure				•	
Add/less: Loss/gain on sale of infrastructure assets				•	
Add: Net proceeds (after applicable taxes) from sale of infrastructure assets adjusted for				•	
the following:				V	
related debts settled or due to be settled from sale proceeds;				-	
directly attributable transaction costs;					
 proceeds reinvested or planned to be reinvested as per Regulation 18(7)(a) of the InvIT Regulations 					
Add: Net proceeds (after applicable taxes) from sale of infrastructure assets not				-	
distributed pursuant to an earlier plan to re-invest, if such proceeds are not intended to					
be invested subsequently.					
[Less: Capital expenditure, if any]				•	
Add/less: Any other item of non-cash expense / non cash income (net of actual cash				•	
flows for these items), including but not limited to					
any decrease/increase in carrying amount of an asset or a liability recognised in the				4	
statement of profit and loss account on measurement of the asset or the liability at fair value;					
interest cost as per effective interest rate method [(difference between accrued and				-	
actual paid)];				1000	
deferred tax, lease rents etc.;					
 unwinding of interest cost on interest free loan or other debentures; 				4	
 portion reserve for major maintenance of InvIT assets which has not been accounted for in profit and loss statement; 					
 reserve for debenture/ loan redemption (Excluding any reserve required by any law or 				-	
as per lender's agreement)]					
any amount to be kept aside as required by lenders					
Excess Liquidity Reserve credited post keeping aside buffer as required by lenders				-	
Net amount kept aside/utilised for mitigating other obligations and contingencies	(12.89)			(42.00)	
Less: Repayment of external debt (principal) / redeemable preference shares /	(12.05)			(12.89)	
debentures, etc. [(Excluding refinancing) / net cash set aside to comply with DSRA requirement under loan agreements]					
Add/Less: Change in working capital excluding interest payable to Trust	(5,200.00)			(5,200.00)	
Add: Interest on loans payable to Trust; Add: Change in Share Capital					
Add. Change in Share Capital					
Add: Net amount invested by the Trust in the project entity for service of debt or interest, through internal accruals to the extent allowed under the InvIT Regulations.	1000				
Add: Paid to the Trust for Interest and Contribution Expenses	5,200.00			5,200.00	
Add: Other items of Cash Receipts not eligible to be credited in Statement of Profit &					
OSS					
ess: Other items of Cash Payments not eligible to be debited in Statement of Profit & .oss					
				-	
Add/less: Any other item of non-cash expense / non-cash income (net of actual cash	1				
lows for these items) or any other income/expense or adjustments not considered for	1.0				
he calculation of profit after tax, if deemed necessary by the Investment Manager, after he [invIT Closing Date].					
ess: GST on Interest received and earmarked for mitigating obligation subsequently					
add/Less: Net Amount received from/paid to Hold Co. for discharge of any dues					
otal Adjustments (B)	(12.89)				
let Distributable Cash Flows (C)=(A+B)			-	(12.89)	
Jse of Opening Balance	(12.89)	-	•	(12.89)	
let Paid to InvIT	12.89			12.89	
	0.00		-	0.00	



Shrem Roadways Private Limited (Subsidiary)

Description	Quarter ended 31 March, 2023	Quarter ended 31 December 2022	Quarter ended 31 March, 2022	Year ended 31st March, 2023	Year ended 31st March, 2022
Profit after tax as per Statement of profit and loss/income and expenditure (standalone)		1 1 1 1 1 1 1 1 1 1 1 1 1 1 1 1 1 1 1			
(A)	(1.64)	(2.81)	(3.28)	(75.96)	3,469.58
Add: Depreciation and amortisation as per Statement of profit and loss/income and		(/	(0.20)	(75.50)	3,403.30
expenditure	0.37	0.43	0.47	1.73	1.03
Add/less: Loss/gain on sale of infrastructure assets				1.75	1.03
Add: Net proceeds (after applicable taxes) from sale of infrastructure assets adjusted for the following:					
 related debts settled or due to be settled from sale proceeds; 				-	•
directly attributable transaction costs;			-	- :	•
 proceeds reinvested or planned to be reinvested as per Regulation 18(7)(a) of the InvIT Regulations 				-	
Add: Net proceeds (after applicable taxes) from sale of infrastructure assets not distributed pursuant to an earlier plan to re-invest, if such proceeds are not intended to			-	-	
be invested subsequently.					
[Less: Capital expenditure, if any]			•	•	
Add/less: Any other item of non-cash expense / non cash income (net of actual cash					
flows for these items), including but not limited to	4		•		
any decrease/increase in carrying amount of an asset or a liability recognised in the					•
statement of profit and loss account on measurement of the asset or the liability at fair value:		1 - 1			
 interest cost as per effective interest rate method [(difference between accrued and actual paid)]; 					
				9.11	
deferred tax, lease rents etc.; A unwinding of interest and a line in the set of t				•	
unwinding of interest cost on interest free loan or other debentures;					
 portion reserve for major maintenance of InvIT assets which has not been accounted for in profit and loss statement; 					
 reserve for debenture/ loan redemption (Excluding any reserve required by any law or as per lender's agreement)] 					
any amount to be kept aside as required by lenders					(1,130.79)
Excess Liquidity Reserve credited post keeping aside buffer as required by lenders			458.15		458.15
Net amount kept aside/utilised for mitigating other obligations and contingencies	4.16	(2.52)			
Less: Repayment of external debt (principal) / redeemable preference shares /	4.10	(3.52)	(0.43)	666.82	(0.43)
debentures, etc. [(Excluding refinancing) / net cash set aside to comply with DSRA requirement under loan agreements]					
Add/Less: Change in working capital excluding interest payable to Trust	247.40		-	-	50.00
Add: Interest on loans payable to Trust;	647.10	5.90	(4.92)	57.52	(8,616.63)
Add: Change in Share Capital				•	1.13
radi. Cristige III Stiate Capital			•		
Add: Net amount invested by the Trust in the project entity for service of debt or interest, through internal accruals to the extent allowed under the InvIT Regulations.					
Add: Paid to the Trust for Interest and Contribution Expenses	2.00		•		
Add: Other items of Cash Receipts not eligible to be credited in Statement of Profit &	0.03	0.15	8.44	0.35	8.59
Loss			4,709.88	1.	1,250.48
Less: Other items of Cash Payments not eligible to be debited in Statement of Profit & Loss			(4,709.88)	2	(4,709.88)
Add/less: Any other item of non-cash expense / non-cash income (net of actual cash					(4,700,00)
lows for these items) or any other income/expense or adjustments not considered for					
the calculation of profit after tax, if deemed necessary by the Investment Manager, after					
the [InvIT Closing Date].					
ess: GST on Interest received and earmarked for mitigating obligation subsequently			71	4	
Add/Less: Net Amount received from/paid to Hold Co. for discharge of any dues					7,823.38
otal Adjustments (B)	651.67	2.97	461.72	726.41	
Net Distributable Cash Flows (C)=(A+B)	650.03	0.15	458.45	650.45	(4,864.96)
Use of Opening Balance		0.13	430.43	030.43	(1,395.38)
let Paid to InvIT	650.03	0.15	458.45	650.45	858.97
	000.00	0.13	430.43	650.45	(536.41)



Shrem Tollways Private Limited (Subsidiary)

Profit after tax as per Statement of profit and loss/income and expenditure (standalone) A) A	(0.01)	0.01	0.02 	(2.38)	
Add: Depreciation and amortisation as per Statement of profit and loss/income and expenditure add/less: Loss/gain on sale of infrastructure assets add: Net proceeds (after applicable taxes) from sale of infrastructure assets adjusted for he following: related debts settled or due to be settled from sale proceeds; directly attributable transaction costs; proceeds reinvested or planned to be reinvested as per Regulation 18(7)(a) of the InvIT egulations and it is represented to the proceeds (after applicable taxes) from sale of infrastructure assets not istributed pursuant to an earlier plan to re-invest, if such proceeds are not intended to e invested subsequently. Less: Capital expenditure, if any) add/less: Any other item of non-cash expense / non cash income (net of actual cash ows for these items), including but not limited to any decrease/increase in carrying amount of an asset or a liability recognised in the tatement of profit and loss account on measurement of the asset or the liability at fair alue.	(0.01)	0.01	-	-	-
expenditure did/less: Loss/gain on sale of infrastructure assets did: Net proceeds (after applicable taxes) from sale of infrastructure assets adjusted for he following: related debts settled or due to be settled from sale proceeds; directly attributable transaction costs; proceeds reinvested or planned to be reinvested as per Regulation 18(7)(a) of the InvIT egulations did: Net proceeds (after applicable taxes) from sale of infrastructure assets not istributed pursuant to an earlier plan to re-invest, if such proceeds are not intended to e invested subsequently. ess: Capital expenditure, if any) dd/less: Any other item of non-cash expense / non cash income (net of actual cash ows for these items), including but not limited to any decrease/increase in carrying amount of an asset or a liability recognised in the ratement of profit and loss account on measurement of the asset or the liability at fair alue;			-		-
add: Net proceeds (after applicable taxes) from sale of infrastructure assets adjusted for he following: related debts settled or due to be settled from sale proceeds; directly attributable transaction costs; proceeds reinvested or planned to be reinvested as per Regulation 18(7)(a) of the InvIT legulations dd: Net proceeds (after applicable taxes) from sale of infrastructure assets not istributed pursuant to an earlier plan to re-invest, if such proceeds are not intended to e invested subsequently. Less: Capital expenditure, if any] dd/less: Any other item of non-cash expense / non cash income (net of actual cash ows for these items), including but not limited to any decrease/increase in carrying amount of an asset or a liability recognised in the tatement of profit and loss account on measurement of the asset or the liability at fair alue;			-		-
he following: related debts settled or due to be settled from sale proceeds; directly attributable transaction costs; proceeds reinvested or planned to be reinvested as per Regulation 18(7)(a) of the InvIT legulations dd: Net proceeds (after applicable taxes) from sale of infrastructure assets not istributed pursuant to an earlier plan to re-invest, if such proceeds are not intended to e invested subsequently. less: Capital expenditure, if any] dd/less: Any other item of non-cash expense / non cash income (net of actual cash ows for these items), including but not limited to any decrease/increase in carrying amount of an asset or a liability recognised in the tatement of profit and loss account on measurement of the asset or the liability at fair alue;			-		-
he following: related debts settled or due to be settled from sale proceeds; directly attributable transaction costs; proceeds reinvested or planned to be reinvested as per Regulation 18(7)(a) of the InvIT legulations dd: Net proceeds (after applicable taxes) from sale of infrastructure assets not istributed pursuant to an earlier plan to re-invest, if such proceeds are not intended to e invested subsequently. less: Capital expenditure, if any] dd/less: Any other item of non-cash expense / non cash income (net of actual cash ows for these items), including but not limited to any decrease/increase in carrying amount of an asset or a liability recognised in the tatement of profit and loss account on measurement of the asset or the liability at fair alue;					
directly attributable transaction costs; proceeds reinvested or planned to be reinvested as per Regulation 18(7)(a) of the InvIT regulations dd: Net proceeds (after applicable taxes) from sale of infrastructure assets not istributed pursuant to an earlier plan to re-invest, if such proceeds are not intended to e invested subsequently. ess: Capital expenditure, if any] dd/less: Any other item of non-cash expense / non cash income (net of actual cash ows for these items), including but not limited to any decrease/increase in carrying amount of an asset or a liability recognised in the tatement of profit and loss account on measurement of the asset or the liability at fair alue;					
proceeds reinvested or planned to be reinvested as per Regulation 18(7)(a) of the InvIT egulations dd: Net proceeds (after applicable taxes) from sale of infrastructure assets not istributed pursuant to an earlier plan to re-invest, if such proceeds are not intended to e invested subsequently. Less: Capital expenditure, if any] dd/less: Any other item of non-cash expense / non cash income (net of actual cash ows for these items), including but not limited to any decrease/increase in carrying amount of an asset or a liability recognised in the tatement of profit and loss account on measurement of the asset or the liability at fair alue;					
egulations dd: Net proceeds (after applicable taxes) from sale of infrastructure assets not istributed pursuant to an earlier plan to re-invest, if such proceeds are not intended to e invested subsequently. Less: Capital expenditure, if any] dd/less: Any other item of non-cash expense / non cash income (net of actual cash ows for these items), including but not limited to any decrease/increase in carrying amount of an asset or a liability recognised in the tatement of profit and loss account on measurement of the asset or the liability at fair alue;			:		
egulations dd: Net proceeds (after applicable taxes) from sale of infrastructure assets not istributed pursuant to an earlier plan to re-invest, if such proceeds are not intended to e invested subsequently. Less: Capital expenditure, if any] dd/less: Any other item of non-cash expense / non cash income (net of actual cash ows for these items), including but not limited to any decrease/increase in carrying amount of an asset or a liability recognised in the tatement of profit and loss account on measurement of the asset or the liability at fair alue;					
istributed pursuant to an earlier plan to re-invest, if such proceeds are not intended to e invested subsequently. ess: Capital expenditure, if any] dd/less: Any other item of non-cash expense / non cash income (net of actual cash ows for these items), including but not limited to any decrease/increase in carrying amount of an asset or a liability recognised in the tatement of profit and loss account on measurement of the asset or the liability at fair alue;					
e invested subsequently. Less: Capital expenditure, if any] dd/less: Any other item of non-cash expense / non cash income (net of actual cash ows for these items), including but not limited to any decrease/increase in carrying amount of an asset or a liability recognised in the tatement of profit and loss account on measurement of the asset or the liability at fair alue;					
e invested subsequently. Less: Capital expenditure, if any] dd/less: Any other item of non-cash expense / non cash income (net of actual cash ows for these items), including but not limited to any decrease/increase in carrying amount of an asset or a liability recognised in the tatement of profit and loss account on measurement of the asset or the liability at fair alue;				1	-
dd/less: Any other item of non-cash expense / non cash income (net of actual cash ows for these items), including but not limited to any decrease/increase in carrying amount of an asset or a liability recognised in the tatement of profit and loss account on measurement of the asset or the liability at fair alue;				- 1	
ows for these items), including but not limited to any decrease/increase in carrying amount of an asset or a liability recognised in the tatement of profit and loss account on measurement of the asset or the liability at fair alue;					
ows for these items), including but not limited to any decrease/increase in carrying amount of an asset or a liability recognised in the tatement of profit and loss account on measurement of the asset or the liability at fair alue;					
any decrease/increase in carrying amount of an asset or a liability recognised in the tatement of profit and loss account on measurement of the asset or the liability at fair alue;				-	-
ratement of profit and loss account on measurement of the asset or the liability at fair alue;		1			
alue;			I I		
interest cost as per offective interest may make a 17 175			LL - 24		
interest cost as per effective interest rate method [(difference between accrued and			-		
ctual paid)];					
deferred tax, lease rents etc.;				•	-
unwinding of interest cost on interest free loan or other debentures;					
portion reserve for major maintenance of InvIT assets which has not been accounted					
or in profit and loss statement;					
reserve for debenture/ loan redemption (Excluding any reserve required by any law or			-		
per lender's agreement)]					
any amount to be kept aside as required by lenders					
			-		(15.32)
Excess Liquidity Reserve credited post keeping aside buffer as required by lenders					
			-	-	•
Net amount kept aside/utilised for mitigating other obligations and contingencies	35.84	(0.07)	(33.94)	2020	(00.04)
ss: Repayment of external debt (principal) / redeemable preference shares /	30.01	(0.07)	(55.54)	36.36	(33.94)
ebentures, etc. [(Excluding refinancing) / net cash set aside to comply with DSRA					
quirement under loan agreements]					
dd/Less: Change in working capital excluding interest payable to Trust	(35.82)	0.06	21.24	(22.07)	
d: Interest on loans payable to Trust;	(55.52)	0.00	21.24	(33.97)	11,253.13
d: Change in Share Capital			-		0.69
			-		•
d: Net amount invested by the Trust in the project entity for service of debt or					
terest, through internal accruals to the extent allowed under the InvIT Regulations.					
d: Paid to the Trust for Interest and Contribution Expenses	0.03	0.06	0.99		
ld: Other items of Cash Receipts not eligible to be credited in Statement of Profit &	0.03	0.06	0.99	0.09	1.08
SS SS					
ss: Other items of Cash Payments not eligible to be debited in Statement of Profit &			-	-	•
SS					
			-	•	
d/lass: Any other item of non-each eveness / i / /					
d/less: Any other item of non-cash expense / non-cash income (net of actual cash ws for these items) or any other income/expense or adjustments not considered for	1				
a solutation of profit often tour if decreed a source but the first state of a solutation of profit often tour if decreed a source but the first state of the state of the source of the state of the st		1.00		- 11	
e calculation of profit after tax, if deemed necessary by the investment Manager, after		1 1			
Inter Closing Datej.				0.	
ss: GST on Interest received and several of 5					
ss: GST on Interest received and earmarked for mitigating obligation subsequently					•
d/Loss Not Amount resided from Arida - U. U.S. 6 . U. L.					
d/Less: Net Amount received from/paid to Hold Co. for discharge of any dues				•	(15,146.70)
tal Adjustments (B)	0.04	0.06	(11.71)	2.48	(3,941.08)
t Distributable Cash Flows (C)=(A+B)	0.03	0.06	(11.69)	0.10	(3,941.28)
e of Opening Balance	-				266.66
t Paid to InvIT	0.03	0.06	(11.69)	0.10	(3,674.62)



Shrem Infraventure Private Limited (Subsidiary)

Description	Quarter ended 31 March, 2023	Quarter ended 31 December 2022	Quarter ended 31 March, 2022	Year ended 31st March, 2023	Year ended 31st March, 2022
Profit after tax as per Statement of profit and loss/income and expenditure (standalone) (A)	(2.21)	(0.45)			
Add: Depreciation and amortisation as per Statement of profit and loss/income and expenditure	17.7	(9.45)	40.63	(26.85)	4,384.76
Add/less: Loss/gain on sale of infrastructure assets	0.53	0.55	0.54	2.18	1.18
Add: Net proceeds (after applicable taxes) from sale of infrastructure assets adjusted for		•			
the following: - related debts settled or due to be settled from sale proceeds;					
directly attributable transaction costs;			-		
proceeds reinvested or planned to be reinvested as per Regulation 18(7)(a) of the InvIT			•		-
Regulations					
Add: Net proceeds (after applicable taxes) from sale of infrastructure assets not distributed pursuant to an earlier plan to re-invest, if such proceeds are not intended to be invested subsequently.					•
[Less: Capital expenditure, if any]			•	•	
Add/less: Any other item of non-cash expense / non cash income (net of actual cash			•	•	*
flows for these items), including but not limited to					
 any decrease/increase in carrying amount of an asset or a liability recognised in the statement of profit and loss account on measurement of the asset or the liability at fair value; 					•
 interest cost as per effective interest rate method [(difference between accrued and actual paid)]; 					
deferred tax, lease rents etc.;					•
 unwinding of interest cost on interest free loan or other debentures; 					•
 portion reserve for major maintenance of InvIT assets which has not been accounted for in profit and loss statement; 					•
 reserve for debenture/ loan redemption (Excluding any reserve required by any law or as per lender's agreement)] 				•	•
any amount to be kept aside as required by lenders		•			•
, and a first the second secon		-		• 1	(15.64)
Excess Liquidity Reserve credited post keeping aside buffer as required by lenders		-			
Net amount kept aside/utilised for mitigating other obligations and contingencies	1.48	5.66	(35.24)	(4.37)	(35.24)
Less: Repayment of external debt (principal) / redeemable preference shares /				()	(33.24)
debentures, etc. [(Excluding refinancing) / net cash set aside to comply with DSRA					
requirement under loan agreements]					(340.25)
Add/Less: Change in working capital excluding interest payable to Trust	0.20	3.24	(10.39)	29.04	2,099.68
Add: Interest on loans payable to Trust;			,	25.04	0.61
Add: Change in Share Capital					-
Add: Net amount invested by the Trust in the project entity for service of debt or					
nterest, through internal accruals to the extent allowed under the InvIT Regulations. Add: Paid to the Trust for Interest and Contribution Expenses		-			20/
Add: Other items of Cash Respires not elicible to be asset in the second of the second	0.03	0.03	0.85	0.06	0.93
Add: Other items of Cash Receipts not eligible to be credited in Statement of Profit & oss			171.00		(4,179.00)
ess: Other items of Cash Payments not eligible to be debited in Statement of Profit &			2,2,00		(4,179.00)
OSS			(171.00)	-	(171.00)
add/less: Any other item of non-cash expense / non-cash income (net of actual cash ows for these items) or any other income/expense or adjustments not considered for					
he calculation of profit after tax, if deemed necessary by the Investment Manager, after he [InvIT Closing Date].					
ess: GST on Interest received and earmarked for mitigating obligation subsequently					•
dd/Less: Net Amount received from/paid to Hold Co. for discharge of any dues					•
otal Adjustments (B)	2.24	9.48	(44.24)		(3,531.77)
et Distributable Cash Flows (C)=(A+B)	0.03	0.03	(44.24)	26.91	(6,170.49)
Jse of Opening Balance	0.03	0.03	(3.62)	0.06	(1,785.73)
et Paid to InvIT	0.03	0.03	(2.50)		1.87
	0.03	0.03	(3.62)	0.06	(1,783.86)



Prepared for: Shrem InvIT ("the Trust")

Shrem Financial Private Limited ("the Investment Manager")

Valuation as per SEBI (Infrastructure Investment Trusts) Regulations, 2014 as amended

Fair Enterprise Valuation

Valuation Date: 31st March 2023

Mr. S Sundararaman, Registered Valuer, IBBI Registration No - IBBI/RV/06/2018/10238

S. SUNDARARAMAN

Registered Valuer Registration No - IBBI/RV/06/2018/10238

> RV/SSR/R/2024/04 Date: 6th May 2023

Shrem InvIT

(acting through Axis Trustee Services Limited (in its capacity as "the Trustee" of the Trust) 1101, Viraj Towers,
Junction off Andheri Kurla Road,
W.E. Highway, Near Landmark Building,
Andheri (E), Mumbai 400 069.

Shrem Financial Private Limited

(acting as the Investment Manager to Shrem InvIT) 1101, Viraj Towers,
Junction off Andheri Kurla Road,
W.E. Highway, Near Landmark Building,
Andheri (E), Mumbai 400 069.

Sub: Valuation as per SEBI (Infrastructure Investment Trusts) Regulations, 2014, as amended ("the SEBI InvIT Regulations")

Dear Sir(s)/Madam(s),

I, Mr. S. Sundararaman ("Registered Valuer" or "RV" or "I" or "My" or "Me") bearing IBBI registration number IBBI/RV/06/2018/10238, have been appointed vide letter dated 5th April 2023 as an independent valuer, as defined as per Regulation 2(zzf) of the SEBI InvIT Regulations, by **Shrem Financial Private Limited** ("SFPL" or "the Investment Manager") acting as the investment manager for **Shrem InvIT** ("the Trust" or "Shrem InvIT"), an infrastructure investment trust, registered with the **Securities Exchange Board of India** ("SEBI") with effect from 4th February 2021, bearing registration number IN/InvIT/20-21/0017 and **Axis Trustee Services Limited** ("the Trustee") acting on behalf of the Trust for the purpose of the financial valuation of the special purpose vehicles and the associates (defined hereinafter below) as per the requirements of the Securities and Exchange Board of India (Infrastructure Investment Trusts) Regulations, 2014, as amended ("SEBI InvIT Regulations").

The Trust operates and maintains the following special purpose vehicles:

Sr. No.	Name of the SPV	Term	Term	Group
	NHAI Hybrid Annuity Model Assets			
1	DBL Lucknow Sultanpur Highways Limited	DLSHL		
2	DBL Kalmath Zaraph Highways Limited	DKZHL		
3	DBL Yavatmal Wardha Highways Private Limited	DYWHPL		
4	DBL Tuljapur Ausa Highways Limited	DTAHL		
5	DBL Wardha Butibori Highways Private Limited	DWBHPL		
6	DBL Mahagaon Yavatmal Highways Private Limited	DMYHPL	NHAI/	
7	DBL Gorhar Khairatunda Highways Private Limited	DGKHL	MoRTH	A
8	DBL Anandapuram Anakapalli Highways Private Limited	DAAHL	HAM SPVs	Annuity SPVs
9	DBL Bellary Byrapura Highways Private Limited	DBBHL		3F V S
10	DBL Sangli Borgaon Highways Private Limited	DSBHL		
11	DBL Byrapura Challakere Highways Private Limited	DBCHL		
12	DBL Chandikhole Bhadrak Highways Private Limited*	DCBHL		
13	DBL Rewa Sidhi Highways Private Limited*	DRSHL		
14	DBL Bangalore Nidagatta Highways Private Limited*	DBNHL		
	State Annuity and Toll Model		State ATM	
12	DBL Ashoknagar – Vidisha Tollways Limited	DAVTL	SPVs	

Mr. S Sundararaman, Registered Valuer

Registered Valuer Registration No - IBBI/RV/06/2018/10238

5B, "A" Block, 5th Floor, Mena Kampala Arcade, New #18 & 20, Thiagaraya Road, T.Nagar, Chennai - 600 017, India

Telephone No.: +91 44 2815 4192

S. SUNDARARAMAN

Registered Valuer

Registration No - IBBI/RV/06/2018/10238

13 DBL Betul – Sarni Tollways Limited DBSTL 14 DBL Hata – Dargawon Tollways Limited DHDTL 15 DBL Silwani – Sultanganj Tollways Limited DSSTL 16 DBL Sitamau – Suwasara Tollways Limited Sitamau 17 DBL Mundi – Sanawad Tollways Limited DMSTL 18 DBL Uchera – Nagod Tollways Limited DUNTL 19 DBL Sardarpur Badnawar Tollways Limited DBL Patan Rehli Tollways Limited DPRTL 20 DBL Patan Rehli Tollways Limited DPRTL 21 DBL Tikamgarh – Nowgaon Tollways Limited DTNTL State Annuity Model 22 DBL Nadiad Modasa Tollways Limited DBDTL 23 DBL Bankhlafata – Dogawa Tollways Limited DBDTL 24 DBL Jaora – Sailana Tollways Limited DBDTL 25 DBL Mundargi Harapanahalli Tollways Limited DBDTL DBL Hirekerur Ranibennur Tollways Limited DHPTL DTOIL Model 28 Jalpa Devi Tollways Limited DJDTL STAL NHAI Toll SPVs					
15 DBL Silwani – Sultanganj Tollways Limited DSSTL 16 DBL Sitamau– Suwasara Tollways Limited Sitamau 17 DBL Mundi – Sanawad Tollways Limited DMSTL 18 DBL Uchera – Nagod Tollways Limited DUNTL 19 DBL Sardarpur Badnawar Tollways Limited DSBTL 20 DBL Patan Rehli Tollways Limited DPRTL 21 DBL Tikamgarh – Nowgaon Tollways Limited DTNTL State Annuity Model 22 DBL Nadiad Modasa Tollways Limited DNMTL 23 DBL Bankhlafata – Dogawa Tollways Limited DBDTL 24 DBL Jaora – Sailana Tollways Limited DJSTL 25 DBL Mundargi Harapanahalli Tollways Limited DMHTL 26 DBL Hassan Periyapatna Tollways Limited DHPTL 27 DBL Hirekerur Ranibennur Tollways Limited DHRTL Toll Model 28 Jalpa Devi Tollways Limited JDTL NHAI Toll	13	DBL Betul – Sarni Tollways Limited	DBSTL		
16 DBL Sitamau— Suwasara Tollways Limited 17 DBL Mundi – Sanawad Tollways Limited 18 DBL Uchera – Nagod Tollways Limited 19 DBL Sardarpur Badnawar Tollways Limited 20 DBL Patan Rehli Tollways Limited 21 DBL Tikamgarh – Nowgaon Tollways Limited 22 DBL Nadiad Modasa Tollways Limited 23 DBL Bankhlafata – Dogawa Tollways Limited 24 DBL Jaora – Sailana Tollways Limited 25 DBL Mundargi Harapanahalli Tollways Limited 26 DBL Hassan Periyapatna Tollways Limited 27 DBL Hirekerur Ranibennur Tollways Limited 28 Jalpa Devi Tollways Limited 3 JDTL 4 DBL JDTL 5 DBL Mundargi Harapanahalli Tollways Limited 4 DHPTL 5 DBL Hirekerur Ranibennur Tollways Limited 5 DHRTL 6 DHRTL 7 Toll Model 7 DHAI Toll	14	DBL Hata – Dargawon Tollways Limited	DHDTL		
17 DBL Mundi – Sanawad Tollways Limited DMSTL 18 DBL Uchera – Nagod Tollways Limited DUNTL 19 DBL Sardarpur Badnawar Tollways Limited DSBTL 20 DBL Patan Rehli Tollways Limited DPRTL 21 DBL Tikamgarh – Nowgaon Tollways Limited DTNTL State Annuity Model 22 DBL Nadiad Modasa Tollways Limited DNMTL 23 DBL Bankhlafata – Dogawa Tollways Limited DBDTL 24 DBL Jaora – Sailana Tollways Limited DJSTL 25 DBL Mundargi Harapanahalli Tollways Limited DMHTL 26 DBL Hassan Periyapatna Tollways Limited DHPTL 27 DBL Hirekerur Ranibennur Tollways Limited DHRTL Toll Model 28 Jalpa Devi Tollways Limited JDTL NHAI Toll	15	DBL Silwani – Sultanganj Tollways Limited	DSSTL		
18 DBL Uchera – Nagod Tollways Limited DBL Sardarpur Badnawar Tollways Limited DBL Patan Rehli Tollways Limited DPRTL DBL Tikamgarh – Nowgaon Tollways Limited DTNTL State Annuity Model DBL Nadiad Modasa Tollways Limited DBL Bankhlafata – Dogawa Tollways Limited DBL Jaora – Sailana Tollways Limited DBL DBL Jaora – Sailana Tollways Limited DBL Hassan Periyapatna Tollways Limited DBL Hassan Periyapatna Tollways Limited DHPTL DBL Hirekerur Ranibennur Tollways Limited DHRTL Toll Model NHAI Toll Serve	16	DBL Sitamau– Suwasara Tollways Limited	Sitamau		
19 DBL Sardarpur Badnawar Tollways Limited DSBTL 20 DBL Patan Rehli Tollways Limited DPRTL 21 DBL Tikamgarh – Nowgaon Tollways Limited DTNTL State Annuity Model 22 DBL Nadiad Modasa Tollways Limited DNMTL 23 DBL Bankhlafata – Dogawa Tollways Limited DBDTL 24 DBL Jaora – Sailana Tollways Limited DJSTL 25 DBL Mundargi Harapanahalli Tollways Limited DMHTL 26 DBL Hassan Periyapatna Tollways Limited DHPTL 27 DBL Hirekerur Ranibennur Tollways Limited DHRTL Toll Model 28 Jalpa Devi Tollways Limited JDTL NHAI Toll	17	DBL Mundi – Sanawad Tollways Limited	DMSTL		
DBL Patan Rehli Tollways Limited DPRTL DBL Tikamgarh – Nowgaon Tollways Limited DTNTL State Annuity Model DBL Nadiad Modasa Tollways Limited DBL Nadiad Modasa Tollways Limited DBDTL DBL Bankhlafata – Dogawa Tollways Limited DBDTL DBL Jaora – Sailana Tollways Limited DJSTL DBL Mundargi Harapanahalli Tollways Limited DBL Hassan Periyapatna Tollways Limited DBL Hirekerur Ranibennur Tollways Limited DHPTL DBL Hirekerur Ranibennur Tollways Limited DHRTL Toll Model JDTL NHAI Toll SBV6	18	DBL Uchera – Nagod Tollways Limited	DUNTL		
21 DBL Tikamgarh – Nowgaon Tollways Limited State Annuity Model 22 DBL Nadiad Modasa Tollways Limited DNMTL DBL Bankhlafata – Dogawa Tollways Limited DBDTL DBL Jaora – Sailana Tollways Limited DJSTL DBL Mundargi Harapanahalli Tollways Limited DMHTL DBL Hassan Periyapatna Tollways Limited DHPTL DBL Hirekerur Ranibennur Tollways Limited DHRTL Toll Model 28 Jalpa Devi Tollways Limited JDTL NHAI Toll Toll SPVo	19	DBL Sardarpur Badnawar Tollways Limited	DSBTL		
State Annuity Model 22 DBL Nadiad Modasa Tollways Limited DNMTL 23 DBL Bankhlafata – Dogawa Tollways Limited DBDTL 24 DBL Jaora – Sailana Tollways Limited DJSTL 25 DBL Mundargi Harapanahalli Tollways Limited DMHTL 26 DBL Hassan Periyapatna Tollways Limited DHPTL 27 DBL Hirekerur Ranibennur Tollways Limited DHRTL Toll Model 28 Jalpa Devi Tollways Limited JDTL NHAI Toll	20	DBL Patan Rehli Tollways Limited	DPRTL		
DBL Nadiad Modasa Tollways Limited DBDTL DBL Bankhlafata – Dogawa Tollways Limited DBDTL DBL Jaora – Sailana Tollways Limited DJSTL DBL Mundargi Harapanahalli Tollways Limited DBL Hassan Periyapatna Tollways Limited DHPTL DBL Hirekerur Ranibennur Tollways Limited DHRTL Toll Model JDTL NHAI Toll Spyce	21	DBL Tikamgarh – Nowgaon Tollways Limited	DTNTL		
DBL Bankhlafata – Dogawa Tollways Limited DBDTL DBL Jaora – Sailana Tollways Limited DJSTL DBL Mundargi Harapanahalli Tollways Limited DMHTL DBL Hassan Periyapatna Tollways Limited DHPTL DBL Hirekerur Ranibennur Tollways Limited DHRTL Toll Model JDTL NHAI Toll SPVe		State Annuity Model			
24 DBL Jaora – Sailana Tollways Limited DJSTL 25 DBL Mundargi Harapanahalli Tollways Limited DMHTL 26 DBL Hassan Periyapatna Tollways Limited DHPTL 27 DBL Hirekerur Ranibennur Tollways Limited DHRTL Toll Model 28 Jalpa Devi Tollways Limited JDTL NHAI Toll	22	DBL Nadiad Modasa Tollways Limited	DNMTL		
24 DBL Jaora – Sailana Tollways Limited DJSTL 25 DBL Mundargi Harapanahalli Tollways Limited DMHTL 26 DBL Hassan Periyapatna Tollways Limited DHPTL 27 DBL Hirekerur Ranibennur Tollways Limited DHRTL Toll Model 28 Jalpa Devi Tollways Limited JDTL NHAI Toll	23	DBL Bankhlafata - Dogawa Tollways Limited	DBDTL	0	
25 DBL Mundargi Harapanahalli Tollways Limited DMHTL 26 DBL Hassan Periyapatna Tollways Limited DHPTL 27 DBL Hirekerur Ranibennur Tollways Limited DHRTL Toll Model 28 Jalpa Devi Tollways Limited JDTL NHAI Toll	24	DBL Jaora – Sailana Tollways Limited	DJSTL		
27 DBL Hirekerur Ranibennur Tollways Limited DHRTL Toll Model 28 Jalpa Devi Tollways Limited JDTL NHAI Toll SBVo	25	DBL Mundargi Harapanahalli Tollways Limited	DMHTL	SPVS	
Toll Model 28 Jalpa Devi Tollways Limited JDTL NHAI Toll SBVo	26	DBL Hassan Periyapatna Tollways Limited	DHPTL		
28 Jalpa Devi Tollways Limited JDTL NHAI Toll SPVo	27	DBL Hirekerur Ranibennur Tollways Limited	DHRTL		
20 dapa Bovi Toliwayo Elilintoa		Toll Model			
29 Suryavanshi Infrastructure Private Limited SUIPL State Toll SPVs	28	Jalpa Devi Tollways Limited	JDTL	NHAI Toll	Toll
	29	Suryavanshi Infrastructure Private Limited	SUIPL	State Toll	SPVs

(Herein after all the 29 companies mentioned above are together referred to as "the SPVs")

The Trust operates and maintains the following associates:

Sr. No.	Name of the Associates NHAI Hybrid Annuity Model Assets	Term
1	DBL Chandikhole Bhadrak Highways Private Limited*	DCBHL
2	DBL Rewa Sidhi Highways Private Limited*	DRSHL
3	DBL Bangalore Nidagatta Highways Private Limited*	DBNHL

(Herein after all the 3 companies mentioned above are together referred to as "the Associate" where 49% stake is held by the InvIT)

These SPVs and Associates were acquired by the Trust and are to be valued as per Regulation 21(4) contained in the Chapter V of the SEBI InvIT Regulations.

I have relied on explanations and information provided by the Investment Manager. Although, I have reviewed such data for consistency, those are not independently investigated or otherwise verified. My team and I have no present or planned future interest in the Trust, the SPVs, the Associates or the Investment Manager except to the extent of this appointment as an independent valuer and the fee for this Valuation Report ("Report") which is not contingent upon the values reported herein. The valuation analysis should not be construed as investment advice, specifically, I do not express any opinion on the suitability or otherwise of entering into any financial or other transaction with the Trust.

I am enclosing the Report providing opinion on the fair enterprise value of the SPVs and the Associates on a going concern basis as at 31st March 2023 ("**Valuation Date**"). Enterprise Value ("**EV**") is described as the total value of the equity in a business plus the value of its debt and debt related liabilities, minus any cash or cash equivalents to meet those liabilities. The attached Report details the valuation methodologies used, calculations performed and the conclusion reached with respect to this valuation.

The analysis must be considered as a whole. Selecting portions of any analysis or the factors that are considered in this Report, without considering all factors and analysis together could create a misleading view of the process underlying the valuation conclusions. The preparation of a valuation is a complex process and is not necessarily susceptible to partial analysis or summary description. Any attempt to do so could lead to undue emphasis on any particular factor or analysis.

S. SUNDARARAMAN

Registered Valuer Registration No - IBBI/RV/06/2018/10238

The information provided to me by the Investment Manager in relation to the SPVs/ Associates included but not limited to historical financial statements, forecasts/projections, other statements and assumptions about future matters like forward-looking financial information prepared by the Investment Manager. The forecasts and projections as supplied to me are based upon assumptions about events and circumstances which are yet to occur.

I have not tested individual assumptions or attempted to substantiate the veracity or integrity of such assumptions in relation to the forward-looking financial information, however, I have made sufficient enquiry to satisfy myself that such information has been prepared on a reasonable basis.

Notwithstanding anything above, I cannot provide any assurance that the forward looking financial information will be representative of the results which will actually be achieved during the cash flow forecast period.

The valuation provided by RV and the valuation conclusion are included herein and the Report complies with the SEBI InvIT Regulations and guidelines, circular or notification issued by the Securities and Exchange Board of India ("SEBI") thereunder.

Please note that all comments in the Report must be read in conjunction with the caveats to the Report, which are contained in Section 10 of this Report. This letter, the Report and the summary of valuation included herein can be provided to Trust's advisors and may be made available for the inspection to the public and with the SEBI, the stock exchanges and any other regulatory and supervisory authority, as may be required.

RV draws your attention to the limitation of liability clauses in Section 10 of this Report including the clause on Limitation on account of COVID-19 and Uncertainty in Valuation.

This letter should be read in conjunction with the attached Report.

Yours faithfully,

S. Sundararaman

Registered Valuer

IBBI Registration No.: IBBI/RV/06/2018/10238 Asset Class: Securities or Financial Assets

Place: Chennai

UDIN: 23028423BGYWGQ7889

Contents

Section	Particulars	Page No.
1	Executive Summary	8
2	Procedures adopted for current valuation exercise	16
3	Overview of the InvIT, the SPVs and the Associates	17
4	Overview of the Industry	83
5	Valuation Methodology and Approach	92
6	Valuation of the SPVs and Associates	96
7	Valuation Conclusion	103
8	Additional procedures for compliance with InvIT Regulations	107
9	Sources of Information	111
10	Exclusion & Limitations	112
	Appendices	
11	Appendix 1: Valuation of SPVs and Associates as on 31st March 2023	116
12	Appendix 2: Weighted Average Cost of Capital of the SPVs and the Associate	141
13	Appendix 3: Summary of Approvals and Licenses	146
14	Appendix 4: Summary of Ongoing Arbitrations and Litigations	185

Definition, abbreviation & glossary of terms

Abbreviations	Meaning	
AM	Annuity Model	
ATM	Annuity & Toll Model	
BOT	Build, Operate and Transfer	
Capex	Capital Expenditure	
CCIL	Clearing Corporation of India Limited	
CCM	Comparable Companies Multiples	
COD	Commercial Operation Date	
Cr	Crores	
CTM	Comparable Transactions Multiples	
DAAHL	DBL Anandapuram Anakapalli Highways Private Limited	
DAVTL	DBL Ashoknagar - Vidisha Tollways Limited	
DBBHL	DBL Bellary Byrapura Highways Private Limited	
DBCHL	DBL Byrapura Challakere Highways Private Limited	
DBDTL	DBL Bankhlafata - Dogawa Tollways Limited	
DBFOT	Design, Build, Finance, Operate and Transfer	
DBL	Dilip Buildcon Limited	
DBNHL	DBL Bangalore Nidagatta Highways Private Limited	
DBSTL	DBL Betul - Sarni Tollways Limited	
DCF	Discounted Cash Flow	
DCBHL	DBL Chandikhole Bhadrak Highways Private Limited	
DGKHL	DBL Gorhar Khairatunda Highways Private Limited	
DHDTL	DBL Hata - Dargawon Tollways Limited	
DHPTL	DBL Hassan Periyapatna Tollways Limited	
DHRTL	DBL Hirekerur Ranibennur Tollways Limited	
DJSTL	DBL Jaora - Sailana Tollways Limited	
DKZHL	DBL Kalmath Zaraph Highways Limited	
DLSHL	DBL Lucknow Sultanpur Highways Limited	
DMHTL	DBL Mundargi Harapanahalli Tollways Limited	
DMSTL	DBL Mundi - Sanawad Tollways Limited	
DMYHL	DBL Mahagaon Yavatmal Highways Private Limited	
DNMTL	DBL Nadiad Modasa Tollways Limited	
DPRTL	DBL Patan Rehli Tollways Limited	
DRSHL	DBL Rewa Sidhi Highways Private Limited	
DSBHL	DBL Sangli Borgaon Highways Private Limited	
DSBTL	DBL Sardarpur Badnawar Tollways Limited	
DSSTL	DBL Silwani - Sultanganj Tollways Limited	
DTAHL	DBL Tuljapur Ausa Highways Limited	
DTNTL	DBL Tikamgarh - Nowgaon Tollways Limited	
DUNTL	DBL Uchera - Nagod Tollways Limited	
DWBHL	DBL Wardha Butibori Highways Private Limited	
DYWHL	DBL Yavatmal Wardha Highways Private Limited	
EBITDA	Earnings Before Interest, Taxes, Depreciation and Amortization	
ERP	Equity Risk Premium	

Definition, abbreviation & glossary of terms

ETC Electronic Toll Collection EV Enterprise Value FCFF Free Cash Flow to the Firm FDI Foreign Direct Investment FY Financial Year Ended 31st March GQ Golden Quadrilateral GSRDC Gujarat State Road Development Corporation Limited HAM Hybrid Annuity Model Ind AS Indian Accounting Standards INR Indian Rupees Investment Manager/SFPL Shrem Financial Private Limited IVS ICAI Valuation Standards 2018 JDTL Jajap Devi Tollways Limited Kms Kilometres KRDC Karnataka Road Development Corporation Limited MoRTH Ministry of Road Transport and Highways MMR Major Maintenance and Repairs MPRDC Madhya Pradesh Road Development Corporation Limited Mn Million NAV Net Asset Value NCA Net Current Assets Excluding Cash and Bank Balances NH National Highways Development Project NS-EW North- South and East-West Corridors O&M Operation & Maintenance PCU Passenger Car Unit PPP Public Private Partnership RFID Radio Frequency Identification RV Registered Valuer SEBI Securities and Exchange Board of India SEBI InvIT Regulations SEBI (Infrastructure Investment Trusts) Regulations, 2014, as amended SHE State Highway SIPL Shrem Infrastructure Investment Trusts) Regulations, 2014, as amended SHE State Highway SIPL Shrem Infrastructure Private Limited STPL Shrem Tollways Private Limited STPL Shrem Tollways Private Limited SUIPL Axis Trustee Services Limited	Abbreviations	Meaning	
FCFF Free Cash Flow to the Firm FDI Foreign Direct Investment FY Financial Year Ended 31st March GQ Golden Quadrilateral GSRDC Gujarat State Road Development Corporation Limited HAM Hybrid Annuity Model Ind AS Indian Accounting Standards INR Indian Rupees Investment Manager/SFPL Shrem Financial Private Limited IVS ICAI Valuation Standards 2018 JDTL Jalpa Devi Tollways Limited Kms Kilometres KRDC Karnataka Road Development Corporation Limited MoRTH Ministry of Road Transport and Highways MMR Major Maintenance and Repairs MPRDC Madhya Pradesh Road Development Corporation Limited Mn Million NAV Net Asset Value NCA Net Current Assets Excluding Cash and Bank Balances NH National Highways Authority of India NHDP National Highways Development Project NS-EW North- South and East-West Corridors O&M Operation & Maintenance PCU Passenger Car Unit PPP Public Private Partnership RFID Radio Frequency Identification RV Registered Valuer SEBI InvIT Regulations SEBI (Infrastructure Investment Trusts) Regulations, 2014, as amended SH State Highway SIPL Shrem Infraventure Private Limited STPL Shrem Tollways Private Limited SRPL Shrem Tollways Private Limited SUIPL Suryavanshi Infrastructure Private Limited SUIPL Special Purpose Vehicle	ETC	Electronic Toll Collection	
FDI Foreign Direct Investment FY Financial Year Ended 31st March GQ Golden Quadrilateral GSRDC Gujarat State Road Development Corporation Limited HAM Hybrid Annuity Model Ind AS Indian Accounting Standards INR Indian Rupees Investment Manager/SFPL Shrem Financial Private Limited IVS ICAI Valuation Standards 2018 JDTL Jalpa Devi Tollways Limited Krms Kilometres KRDC Karnataka Road Development Corporation Limited MoRTH Ministry of Road Transport and Highways MMR Major Maintenance and Repairs MPRDC Madhya Pradesh Road Development Corporation Limited Mn Million NAV Net Asset Value NCA Net Current Assets Excluding Cash and Bank Balances NH National Highways Authority of India NHDP National Highways Development Project NS-EW North- South and East-West Corridors O&M Operation & Maintenance PCU Passenger Car Unit PPP Public Private Partnership RFID Radio Frequency Identification RV Registered Valuer SEBI Securities and Exchange Board of India SEBI InvIT Regulations SH State Highway SIPL Shrem Infrastructure Investment Trusts) Regulations, 2014, as amended STPL Shrem Roadways Private Limited SUIPL Suryavanshi Infrastructure Private Limited	EV	Enterprise Value	
FY Financial Year Ended 31st March GQ Golden Quadrilateral GSRDC Gujarat State Road Development Corporation Limited HAM Hybrid Annuity Model Ind AS Indian Accounting Standards INR Indian Rupees Investment Manager/SFPL Shrem Financial Private Limited IVS ICAI Valuation Standards 2018 JDTL Jalpa Devi Tollways Limited Kms Kilometres KRDC Karnataka Road Development Corporation Limited MoRTH Ministry of Road Transport and Highways MMR Major Maintenance and Repairs MPRDC Madhya Pradesh Road Development Corporation Limited Mn Million NAV Net Asset Value NCA Net Current Assets Excluding Cash and Bank Balances NH National Highway NHAI National Highways Authority of India NHDP National Highways Development Project NS-EW North-South and East-West Corridors O&M Operation & Maintenance PCU Passenger Car Unit PPP Public Private Partnership RFID Radio Frequency Identification RV Registered Valuer SEBI Securities and Exchange Board of India SEBI InvIT Regulations SEBI (Infrastructure Investment Trusts) Regulations, 2014, as amended STPL Shrem Infraventure Private Limited Stamau DBL Sitamau- Suwasara Tollways Limited SRPL Shrem Tollways Private Limited SUIPL Suryavanshi Infrastructure Private Limited	FCFF	Free Cash Flow to the Firm	
GQ Golden Quadrilateral GSRDC Gujarat State Road Development Corporation Limited HAM Hybrid Annuity Model Ind AS Indian Accounting Standards INR Indian Accounting Standards INR Indian Rupees Investment Manager/SFPL Shrem Financial Private Limited IVS ICAI Valuation Standards 2018 JDTL Jalpa Devi Tollways Limited Kms Kilometres KRDC Karnataka Road Development Corporation Limited MoRTH Ministry of Road Transport and Highways MMR Major Maintenance and Repairs MPRDC Madhya Pradesh Road Development Corporation Limited Mn Million NAV Net Asset Value NCA Net Current Assets Excluding Cash and Bank Balances NH National Highways NHAI National Highways Development Project NS-EW North- South and East-West Corridors O&M Operation & Maintenance PCU Passenger Car Unit PPP Public Private Partnership RFID Radio Frequency Identification RV Registered Valuer SEBI Securities and Exchange Board of India SEBI InvIT Regulations SEBI (Infrastructure Investment Trusts) Regulations, 2014, as amended SH State Highway SIPL Shrem Infraventure Private Limited Stanau DBL Stamau- Suwasara Tollways Limited SRPL Shrem Tollways Private Limited STPL Shrem Tollways Private Limited SUIPL Suryavanshi Infrastructure Private Limited SUIPL Suryavanshi Infrastructure Private Limited SPV Special Purpose Vehicle	FDI	Foreign Direct Investment	
GSRDC Gujarat State Road Development Corporation Limited HAM Hybrid Annuity Model Ind AS Indian Accounting Standards INR Indian Rupees Investment Manager/SFPL Shrem Financial Private Limited IVS ICAI Valuation Standards 2018 JDTL Jalpa Devi Tollways Limited Kms Kilometres KRDC Karnataka Road Development Corporation Limited MoRTH Ministry of Road Transport and Highways MMR Major Maintenance and Repairs MPRDC Madhya Pradesh Road Development Corporation Limited Mn Million NAV Net Asset Value NCA Net Current Assets Excluding Cash and Bank Balances NH National Highway NHAI National Highways Development Project NS-EW North- South and East-West Corridors O&M Operation & Maintenance PCU Passenger Car Unit PPP Public Private Partnership RFID Radio Frequency Identification RV Registered Valuer SEBI Securities and Exchange Board of India SEBI (Infrastructure Investment Trusts) Regulations, 2014, as amended SH State Highway SIPL Shrem Infrasventure Private Limited Stamau DBL Sitamau Suwasara Tollways Limited STPL Shrem Roadways Private Limited STPL Shrem Roadways Private Limited SUIPL Suryavanshi Infrastructure Private Limited SUIPL Shrem Tollways Private Limited SUIPL Suryavanshi Infrastructure Private Limited SUIPL Suryavanshi Infrastructure Private Limited SUIPL Shrem Tollways Private Limited SUIPL Suryavanshi Infrastructure Private Limited	FY	Financial Year Ended 31st March	
HAM Hybrid Annuity Model Ind AS Indian Accounting Standards INR Indian Rupees Investment Manager/SFPL Shrem Financial Private Limited IVS ICAI Valuation Standards 2018 JDTL Jalpa Devi Tollways Limited Kms Kilometres KRDC Karnataka Road Development Corporation Limited MoRTH Ministry of Road Transport and Highways MMR Major Maintenance and Repairs MPRDC Madhya Pradesh Road Development Corporation Limited Mn Million NAV Net Asset Value NCA Net Current Assets Excluding Cash and Bank Balances NH National Highway NHAI National Highways Authority of India NHDP National Highways Development Project NS-EW North- South and East-West Corridors O&M Operation & Maintenance PCU Passenger Car Unit PPP Public Private Partnership RFID Radio Frequency Identification RV Registered Valuer SEBI Securities and Exchange Board of India SEBI InvIT Regulations SEBI InvIT Regulations SH State Highway SIPL Shrem Infraventure Private Limited STPL Shrem Tollways Private Limited STPL Shrem Tollways Private Limited SUIPL Suryavanshi Infrastructure Private Limited	GQ	Golden Quadrilateral	
Ind AS Indian Accounting Standards INR Indian Rupees Investment Manager/SFPL Shrem Financial Private Limited IVS ICAI Valuation Standards 2018 JDTL Jalpa Devi Tollways Limited Kms Kilometres KRDC Karnataka Road Development Corporation Limited MoRTH Ministry of Road Transport and Highways MMR Major Maintenance and Repairs MPRDC Madhya Pradesh Road Development Corporation Limited Mn Million NAV Net Asset Value NCA Net Current Assets Excluding Cash and Bank Balances NH National Highways Authority of India NHDP National Highways Development Project NS-EW North- South and East-West Corridors O&M Operation & Maintenance PCU Passenger Car Unit PPP Public Private Partnership RFID Radio Frequency Identification RV Registered Valuer SEBI InvIT Regulations SEBI (Infrastructure Investment Trusts) Regulations, 2014, as amended SH State Highway SIPL Shrem Infra Structure Private Limited SRPL Shrem Roadways Private Limited STPL Shrem Tollways Private Limited SUIPL Suryavanshi Infrastructure Private Limited SUIPL Suryavanshi Infrastructure Private Limited SUIPL Suryavanshi Infrastructure Private Limited SPV Special Purpose Vehicle	GSRDC	Gujarat State Road Development Corporation Limited	
INR Indian Rupees Investment Manager/SFPL Shrem Financial Private Limited IVS ICAI Valuation Standards 2018 JDTL Jalpa Devi Tollways Limited Kms Kilometres KRDC Karnataka Road Development Corporation Limited MoRTH Ministry of Road Transport and Highways MMR Major Maintenance and Repairs MPRDC Madhya Pradesh Road Development Corporation Limited Mn Million NAV Net Asset Value NCA Net Current Assets Excluding Cash and Bank Balances NH National Highway NHAI National Highways Authority of India NHDP National Highways Development Project NS-EW North- South and East-West Corridors O&M Operation & Maintenance PCU Passenger Car Unit PPP Public Private Partnership RFID Radio Frequency Identification RV Registered Valuer SEBI (Infrastructure Investment Trusts) Regulations, 2014, as amended SH State Highway SIPL Shrem Infraventure Private Limited StepL Shrem Infra Structure Private Limited SRPL Shrem Roadways Private Limited SUIPL Suryavanshi Infrastructure Private Limited SPV Special Purpose Vehicle	HAM	Hybrid Annuity Model	
Investment Manager/SFPL Shrem Financial Private Limited IVS ICAI Valuation Standards 2018 JDTL Jalpa Devi Tollways Limited Kms Kilometres KRDC Karnataka Road Development Corporation Limited MoRTH Ministry of Road Transport and Highways MMR Major Maintenance and Repairs MPRDC Madhya Pradesh Road Development Corporation Limited Mn Million NAV Net Asset Value NCA Net Current Assets Excluding Cash and Bank Balances NH National Highway NHAI National Highways Authority of India NHDP National Highways Development Project NS-EW North- South and East-West Corridors O&M Operation & Maintenance PCU Passenger Car Unit PPP Public Private Partnership RFID Radio Frequency Identification RV Registered Valuer SEBI Securities and Exchange Board of India SEBI InvIT Regulations SEBI (Infrastructure Investment Trusts) Regulations, 2014, as amended SH State Highway SIPL Shrem Infraventure Private Limited Sitamau DBL Sitamau- Suwasara Tollways Limited SRPL Shrem Roadways Private Limited STPL Shrem Tollways Private Limited SUIPL Suryavanshi Infrastructure Private Limited SUIPL Suryavanshi Infrastructure Private Limited SUIPL Suryavanshi Infrastructure Private Limited SPV Special Purpose Vehicle	Ind AS	Indian Accounting Standards	
IVS ICAI Valuation Standards 2018 JDTL Jalpa Devi Tollways Limited Kms Kilometres KRDC Karnataka Road Development Corporation Limited MoRTH Ministry of Road Transport and Highways MMR Major Maintenance and Repairs MPRDC Madhya Pradesh Road Development Corporation Limited Mn Million NAV Net Asset Value NCA Net Current Assets Excluding Cash and Bank Balances NH National Highway NHAI National Highways Development Project NS-EW North- South and East-West Corridors O&M Operation & Maintenance PCU Passenger Car Unit PPP Public Private Partnership RFID Radio Frequency Identification RV Registered Valuer SEBI Securities and Exchange Board of India SEBI InvIT Regulations SH State Highway SIPL Shrem Infraventure Private Limited Sitamau DBL Sitamau- Suwasara Tollways Limited STPL Shrem Roadways Private Limited STPL Shrem Tollways Private Limited SUIPL Suryavanshi Infrastructure Private Limited SPV Special Purpose Vehicle	INR	Indian Rupees	
JDTL Jalpa Devi Tollways Limited Kms Kilometres KRDC Karnataka Road Development Corporation Limited MoRTH Ministry of Road Transport and Highways MMR Major Maintenance and Repairs MPRDC Madhya Pradesh Road Development Corporation Limited Mn Million NAV Net Asset Value NCA Net Current Assets Excluding Cash and Bank Balances NH National Highway NHAI National Highways Authority of India NHDP National Highways Development Project NS-EW North- South and East-West Corridors O&M Operation & Maintenance PCU Passenger Car Unit PPP Public Private Partnership RFID Radio Frequency Identification RV Registered Valuer SEBI Securities and Exchange Board of India SEBI InvIT Regulations SH State Highway SIPL Shrem Infraventure Private Limited Sitamau DBL Sitamau- Suwasara Tollways Limited the Sponsor Shrem Infra Structure Private Limited SRPL Shrem Roadways Private Limited SUIPL Suryavanshi Infrastructure Private Limited SPV Special Purpose Vehicle	Investment Manager/SFPL	Shrem Financial Private Limited	
Kms Kilometres KRDC Karnataka Road Development Corporation Limited MoRTH Ministry of Road Transport and Highways MMR Major Maintenance and Repairs MPRDC Madhya Pradesh Road Development Corporation Limited Mn Million NAV Net Asset Value NCA Net Current Assets Excluding Cash and Bank Balances NH National Highway NHAI National Highways Authority of India NHDP National Highways Development Project NS-EW North- South and East-West Corridors O&M Operation & Maintenance PCU Passenger Car Unit PPP Public Private Partnership RFID Radio Frequency Identification RV Registered Valuer SEBI Securities and Exchange Board of India SEBI InvIT Regulations SEBI (Infrastructure Investment Trusts) Regulations, 2014, as amended SH State Highway SIPL Shrem Infraventure Private Limited Sitamau DBL Sitamau- Suwasara Tollways Limited the Sponsor Shrem Infra Structure Private Limited SRPL Shrem Roadways Private Limited STPL Shrem Tollways Private Limited SUIPL Suryavanshi Infrastructure Private Limited SUIPL Suryavanshi Infrastructure Private Limited SUIPL Suryavanshi Infrastructure Private Limited SPV Special Purpose Vehicle	IVS	ICAI Valuation Standards 2018	
KRDC Karnataka Road Development Corporation Limited MoRTH Ministry of Road Transport and Highways MMR Major Maintenance and Repairs MPRDC Madhya Pradesh Road Development Corporation Limited Mn Million NAV Net Asset Value NCA Net Current Assets Excluding Cash and Bank Balances NH National Highway NHAI National Highways Authority of India NHDP National Highways Development Project NS-EW North- South and East-West Corridors O&M Operation & Maintenance PCU Passenger Car Unit PPP Public Private Partnership RFID Radio Frequency Identification RV Registered Valuer SEBI Securities and Exchange Board of India SEBI InvIT Regulations SEBI (Infrastructure Investment Trusts) Regulations, 2014, as amended SH State Highway SIPL Shrem Infraventure Private Limited Sitamau DBL Sitamau- Suwasara Tollways Limited the Sponsor Shrem Infra Structure Private Limited SRPL Shrem Roadways Private Limited STPL Shrem Tollways Private Limited SUIPL Suryavanshi Infrastructure Private Limited SUIPL Suryavanshi Infrastructure Private Limited SUIPL Suryavanshi Infrastructure Private Limited SPV Special Purpose Vehicle	JDTL	Jalpa Devi Tollways Limited	
MoRTH Ministry of Road Transport and Highways MMR Major Maintenance and Repairs MPRDC Madhya Pradesh Road Development Corporation Limited Mn Million NAV Net Asset Value NCA Net Current Assets Excluding Cash and Bank Balances NH National Highway NHAI National Highways Authority of India NHDP National Highways Development Project NS-EW North- South and East-West Corridors O&M Operation & Maintenance PCU Passenger Car Unit PPP Public Private Partnership RFID Radio Frequency Identification RV Registered Valuer SEBI Securities and Exchange Board of India SEBI InvIT Regulations SH State Highway SIPL Shrem Infraventure Private Limited Sitamau DBL Sitamau- Suwasara Tollways Limited the Sponsor Shrem Infra Structure Private Limited SRPL Shrem Roadways Private Limited STPL Shrem Tollways Private Limited SUIPL Suryavanshi Infrastructure Private Limited SUIPL Suryavanshi Infrastructure Private Limited SUIPL Suryavanshi Infrastructure Private Limited SPV Special Purpose Vehicle	Kms	Kilometres	
MMR Major Maintenance and Repairs MPRDC Madhya Pradesh Road Development Corporation Limited Mn Million NAV Net Asset Value NCA Net Current Assets Excluding Cash and Bank Balances NH National Highway NHAI National Highways Authority of India NHDP National Highways Development Project NS-EW North- South and East-West Corridors O&M Operation & Maintenance PCU Passenger Car Unit PPP Public Private Partnership RFID Radio Frequency Identification RV Registered Valuer SEBI Securities and Exchange Board of India SEBI InvIT Regulations SH State Highway SIPL Shrem Infraventure Private Limited Sitamau DBL Sitamau- Suwasara Tollways Limited the Sponsor Shrem Infra Structure Private Limited SRPL Shrem Roadways Private Limited STPL Shrem Tollways Private Limited SUIPL Suryavanshi Infrastructure Private Limited SPV Special Purpose Vehicle	KRDC	Karnataka Road Development Corporation Limited	
MPRDC Madhya Pradesh Road Development Corporation Limited Mn Million NAV Net Asset Value NCA Net Current Assets Excluding Cash and Bank Balances NH National Highway NHAI National Highways Authority of India NHDP National Highways Development Project NS-EW North- South and East-West Corridors O&M Operation & Maintenance PCU Passenger Car Unit PPP Public Private Partnership RFID Radio Frequency Identification RV Registered Valuer SEBI Securities and Exchange Board of India SEBI InvIT Regulations SH State Highway SIPL Shrem Infraventure Private Limited Sitamau DBL Sitamau- Suwasara Tollways Limited the Sponsor Shrem Infra Structure Private Limited SRPL Shrem Roadways Private Limited STPL Shrem Tollways Private Limited SUIPL Suryavanshi Infrastructure Private Limited SUIPL Suryavanshi Infrastructure Private Limited SPV Special Purpose Vehicle	MoRTH	Ministry of Road Transport and Highways	
Mn Million NAV Net Asset Value NCA Net Current Assets Excluding Cash and Bank Balances NH National Highway NHAI National Highways Authority of India NHDP National Highways Development Project NS-EW North- South and East-West Corridors O&M Operation & Maintenance PCU Passenger Car Unit PPP Public Private Partnership RFID Radio Frequency Identification RV Registered Valuer SEBI Securities and Exchange Board of India SEBI InvIT Regulations SH State Highway SIPL Shrem Infraventure Investment Trusts) Regulations, 2014, as amended Sitamau DBL Sitamau- Suwasara Tollways Limited Strey Shrem Infra Structure Private Limited SRPL Shrem Roadways Private Limited STPL Shrem Tollways Private Limited SUIPL Suryavanshi Infrastructure Private Limited SUIPL Suryavanshi Infrastructure Private Limited SPV Special Purpose Vehicle	MMR	Major Maintenance and Repairs	
NAV Net Asset Value NCA Net Current Assets Excluding Cash and Bank Balances NH National Highway NHAI National Highways Authority of India NHDP National Highways Development Project NS-EW North- South and East-West Corridors O&M Operation & Maintenance PCU Passenger Car Unit PPP Public Private Partnership RFID Radio Frequency Identification RV Registered Valuer SEBI Securities and Exchange Board of India SEBI InvIT Regulations SEBI (Infrastructure Investment Trusts) Regulations, 2014, as amended SH State Highway SIPL Shrem Infraventure Private Limited Sitamau DBL Sitamau- Suwasara Tollways Limited SRPL Shrem Roadways Private Limited STPL Shrem Tollways Private Limited SUIPL Suryavanshi Infrastructure Private Limited SUIPL Suryavanshi Infrastructure Private Limited SPV Special Purpose Vehicle	MPRDC	Madhya Pradesh Road Development Corporation Limited	
NCA Net Current Assets Excluding Cash and Bank Balances NH National Highway NHAI National Highways Authority of India NHDP National Highways Development Project NS-EW North- South and East-West Corridors O&M Operation & Maintenance PCU Passenger Car Unit PPP Public Private Partnership RFID Radio Frequency Identification RV Registered Valuer SEBI Securities and Exchange Board of India SEBI (Infrastructure Investment Trusts) Regulations, 2014, as amended SH State Highway SIPL Shrem Infraventure Private Limited Sitamau DBL Sitamau- Suwasara Tollways Limited the Sponsor Shrem Infra Structure Private Limited SRPL Shrem Roadways Private Limited STPL Shrem Tollways Private Limited SUIPL Suryavanshi Infrastructure Private Limited SUIPL Suryavanshi Infrastructure Private Limited SPV Special Purpose Vehicle	Mn	Million	
NHAI National Highway NHAI National Highways Authority of India NHDP National Highways Development Project NS-EW North- South and East-West Corridors O&M Operation & Maintenance PCU Passenger Car Unit PPP Public Private Partnership RFID Radio Frequency Identification RV Registered Valuer SEBI Securities and Exchange Board of India SEBI InvIT Regulations SH State Highway SIPL Shrem Infraventure Private Limited Sitamau DBL Sitamau- Suwasara Tollways Limited the Sponsor Shrem Infra Structure Private Limited SRPL Shrem Roadways Private Limited STPL Shrem Tollways Private Limited STPL Shrem Tollways Private Limited SUIPL Suryavanshi Infrastructure Private Limited SUIPL Suryavanshi Infrastructure Private Limited SPV Special Purpose Vehicle	NAV	Net Asset Value	
NHAI National Highways Authority of India NHDP National Highways Development Project NS-EW North- South and East-West Corridors O&M Operation & Maintenance PCU Passenger Car Unit PPP Public Private Partnership RFID Radio Frequency Identification RV Registered Valuer SEBI Securities and Exchange Board of India SEBI (Infrastructure Investment Trusts) Regulations, 2014, as amended SH State Highway SIPL Shrem Infraventure Private Limited Sitamau DBL Sitamau- Suwasara Tollways Limited the Sponsor Shrem Infra Structure Private Limited SRPL Shrem Roadways Private Limited STPL Shrem Tollways Private Limited SUIPL Suryavanshi Infrastructure Private Limited SPV Special Purpose Vehicle	NCA	Net Current Assets Excluding Cash and Bank Balances	
NHDP National Highways Development Project NS-EW North- South and East-West Corridors O&M Operation & Maintenance PCU Passenger Car Unit PPP Public Private Partnership RFID Radio Frequency Identification RV Registered Valuer SEBI Securities and Exchange Board of India SEBI (Infrastructure Investment Trusts) Regulations, 2014, as amended SH State Highway SIPL Shrem Infraventure Private Limited Sitamau DBL Sitamau- Suwasara Tollways Limited the Sponsor Shrem Infra Structure Private Limited SRPL Shrem Roadways Private Limited STPL Shrem Tollways Private Limited SUIPL Suryavanshi Infrastructure Private Limited SUIPL Suryavanshi Infrastructure Private Limited SPV Special Purpose Vehicle	NH	National Highway	
NS-EW North- South and East-West Corridors O&M Operation & Maintenance PCU Passenger Car Unit PPP Public Private Partnership RFID Radio Frequency Identification RV Registered Valuer SEBI Securities and Exchange Board of India SEBI (Infrastructure Investment Trusts) Regulations, 2014, as amended SH State Highway SIPL Shrem Infraventure Private Limited Sitamau DBL Sitamau- Suwasara Tollways Limited SRPL Shrem Roadways Private Limited STPL Shrem Roadways Private Limited STPL Shrem Tollways Private Limited SUIPL Suryavanshi Infrastructure Private Limited SUIPL Suryavanshi Infrastructure Private Limited SPV Special Purpose Vehicle	NHAI	National Highways Authority of India	
O&M Operation & Maintenance PCU Passenger Car Unit PPP Public Private Partnership RFID Radio Frequency Identification RV Registered Valuer SEBI Securities and Exchange Board of India SEBI InvIT Regulations SEBI (Infrastructure Investment Trusts) Regulations, 2014, as amended SH State Highway SIPL Shrem Infraventure Private Limited Sitamau DBL Sitamau- Suwasara Tollways Limited the Sponsor Shrem Infra Structure Private Limited SRPL Shrem Roadways Private Limited STPL Shrem Tollways Private Limited STPL Shrem Tollways Private Limited SUIPL Suryavanshi Infrastructure Private Limited SPV Special Purpose Vehicle	NHDP	National Highways Development Project	
PCU Passenger Car Unit PPP Public Private Partnership RFID Radio Frequency Identification RV Registered Valuer SEBI Securities and Exchange Board of India SEBI (Infrastructure Investment Trusts) Regulations, 2014, as amended SH State Highway SIPL Shrem Infraventure Private Limited Sitamau DBL Sitamau- Suwasara Tollways Limited the Sponsor Shrem Infra Structure Private Limited SRPL Shrem Roadways Private Limited STPL Shrem Tollways Private Limited STPL Shrem Tollways Private Limited SUIPL Suryavanshi Infrastructure Private Limited SPV Special Purpose Vehicle	NS-EW	North- South and East-West Corridors	
PPP Public Private Partnership RFID Radio Frequency Identification RV Registered Valuer SEBI Securities and Exchange Board of India SEBI InvIT Regulations SEBI (Infrastructure Investment Trusts) Regulations, 2014, as amended SH State Highway SIPL Shrem Infraventure Private Limited Sitamau DBL Sitamau- Suwasara Tollways Limited the Sponsor Shrem Infra Structure Private Limited SRPL Shrem Roadways Private Limited STPL Shrem Tollways Private Limited SUIPL Suryavanshi Infrastructure Private Limited SUIPL Suryavanshi Infrastructure Private Limited SPV Special Purpose Vehicle	O&M	Operation & Maintenance	
RFID Radio Frequency Identification RV Registered Valuer SEBI Securities and Exchange Board of India SEBI (Infrastructure Investment Trusts) Regulations, 2014, as amended SH State Highway SIPL Shrem Infraventure Private Limited Sitamau DBL Sitamau- Suwasara Tollways Limited the Sponsor Shrem Infra Structure Private Limited SRPL Shrem Roadways Private Limited STPL Shrem Tollways Private Limited SUIPL Suryavanshi Infrastructure Private Limited SUIPL Suryavanshi Infrastructure Private Limited SPV Special Purpose Vehicle	PCU	Passenger Car Unit	
RV Registered Valuer SEBI Securities and Exchange Board of India SEBI InvIT Regulations SEBI (Infrastructure Investment Trusts) Regulations, 2014, as amended SH State Highway SIPL Shrem Infraventure Private Limited Sitamau DBL Sitamau- Suwasara Tollways Limited the Sponsor Shrem Infra Structure Private Limited SRPL Shrem Roadways Private Limited STPL Shrem Tollways Private Limited STPL Shrem Tollways Private Limited SUIPL Suryavanshi Infrastructure Private Limited SPV Special Purpose Vehicle	PPP	Public Private Partnership	
SEBI InvIT Regulations SEBI (Infrastructure Investment Trusts) Regulations, 2014, as amended SH State Highway SIPL Shrem Infraventure Private Limited Sitamau DBL Sitamau- Suwasara Tollways Limited the Sponsor Shrem Infra Structure Private Limited SRPL Shrem Roadways Private Limited STPL Shrem Tollways Private Limited STPL Shrem Tollways Private Limited SUIPL Suryavanshi Infrastructure Private Limited SPV Special Purpose Vehicle	RFID	Radio Frequency Identification	
SEBI InvIT Regulations SEBI (Infrastructure Investment Trusts) Regulations, 2014, as amended SH State Highway SIPL Shrem Infraventure Private Limited Sitamau DBL Sitamau- Suwasara Tollways Limited the Sponsor Shrem Infra Structure Private Limited SRPL Shrem Roadways Private Limited STPL Shrem Tollways Private Limited SUIPL Suryavanshi Infrastructure Private Limited SPV Special Purpose Vehicle	RV	Registered Valuer	
SH State Highway SIPL Shrem Infraventure Private Limited Sitamau DBL Sitamau- Suwasara Tollways Limited the Sponsor Shrem Infra Structure Private Limited SRPL Shrem Roadways Private Limited STPL Shrem Tollways Private Limited SUIPL Suryavanshi Infrastructure Private Limited SPV Special Purpose Vehicle	SEBI	Securities and Exchange Board of India	
SIPL Shrem Infraventure Private Limited Sitamau DBL Sitamau- Suwasara Tollways Limited the Sponsor Shrem Infra Structure Private Limited SRPL Shrem Roadways Private Limited STPL Shrem Tollways Private Limited SUIPL Suryavanshi Infrastructure Private Limited SPV Special Purpose Vehicle	SEBI InvIT Regulations	, -	
Sitamau DBL Sitamau- Suwasara Tollways Limited the Sponsor Shrem Infra Structure Private Limited SRPL Shrem Roadways Private Limited STPL Shrem Tollways Private Limited SUIPL Suryavanshi Infrastructure Private Limited SPV Special Purpose Vehicle	SH	State Highway	
the Sponsor Shrem Infra Structure Private Limited SRPL Shrem Roadways Private Limited STPL Shrem Tollways Private Limited SUIPL Suryavanshi Infrastructure Private Limited SPV Special Purpose Vehicle	SIPL	Shrem Infraventure Private Limited	
SRPL Shrem Roadways Private Limited STPL Shrem Tollways Private Limited SUIPL Suryavanshi Infrastructure Private Limited SPV Special Purpose Vehicle	Sitamau	DBL Sitamau- Suwasara Tollways Limited	
STPL Shrem Tollways Private Limited SUIPL Suryavanshi Infrastructure Private Limited SPV Special Purpose Vehicle	the Sponsor	Shrem Infra Structure Private Limited	
SUIPL Suryavanshi Infrastructure Private Limited SPV Special Purpose Vehicle	SRPL	Shrem Roadways Private Limited	
SPV Special Purpose Vehicle	STPL	Shrem Tollways Private Limited	
- '	SUIPL	Suryavanshi Infrastructure Private Limited	
the Trustee Axis Trustee Services Limited	SPV	Special Purpose Vehicle	
	the Trustee	Axis Trustee Services Limited	

1. Executive Summary

1.1. Background

- 1.1.1. Shrem InvIT ("the **Trust**" or "**InvIT**") was established on 31st December 2020 as an irrevocable trust pursuant to the trust deed under the provisions of the Indian Trusts Act, 1882. The Trust is registered as an Indian infrastructure investment trust with the Securities and Exchange Board of India ("**SEBI**") with effect from 4th February 2021, bearing registration number IN/InvIT/20-21/0017, pursuant to the SEBI (Infrastructure Investment Trusts) Regulations, 2014, as amended from time to time ("the **SEBI InvIT Regulations**").
- 1.1.2. The InvIT has been mainly formed to invest in infrastructure assets primarily being in the road sector in India. All of the Fund's road projects are implemented and held through special purpose vehicles and associates. The InvIT currently involved in owning, operating and maintaining a portfolio of 32 road projects in the Indian states of Maharashtra, Gujarat, Madhya Pradesh, Andhra Pradesh, Jharkhand, Odisha, Karnataka and Uttar Pradesh pursuant to the concessions granted by the National Highways Authority of India ("NHAI"), Ministry of Road Transport and Highway Government of India, Government of State of Gujarat, Madhya Pradesh Road Development Corporation of India and Karnataka Road Development Corporation Limited of India. The units issued by the Trust are listed on the National Stock Exchange of India Limited ("NSE") since 22nd September 2021.
- 1.1.3. Unitholding of the Trust as on 31st March 2023 is as under:

Sr. No.	Particulars	No. of Units	%
1	Sponsor & Sponsor Group	36,98,41,381	66.50%
2	Foreign Portfolio Investors	-	0.00%
3	Domestic Institutional investors	-	0.00%
4	Non-institutional investors	18,62,83,336	33.50%
	Total	55,61,24,717	100.00%

Source: NSE

The Sponsor

1.1.4. Shrem Infra Structure Private Limited ("the Sponsor") is a part of the Shrem group. The Shrem group was founded in 2010 by Nitan Chhatwal, and has diverse investment management experience in real estate, hospitality, health care, telecommunication and infrastructure sectors.

Shareholding of the Sponsor as on 31st March 2023 is as under:

Sr. No.	Particulars	No. of Shares	%
1	Chhatwal Group Trust	7,50,00,000	93.75%
2	Shrem Impex Private Limited	50,00,000	6.25%
	Total	8,00,00,000	100.00%

Source: Investment Manager

Investment Manager

- 1.1.5. Shrem Financial Private Limited ("SFPL" or "the Investment Manager") has been appointed as the Investment Manager to the Trust by the Trustee and will be responsible to carry out the duties of such person as mentioned under the SEBI InvIT Regulations.
- 1.1.6. Shareholding of the Investment Manager as on 31st March 2023 is as under:

Sr. No.	Particulars	No. of Shares	%
1	Mr. Nitan Chhatwal	5,000	0.05%
2	Mr. Hitesh Chhatwal	5,000	0.05%
3	Chhatwal Group Trust (Nitan Chhatwal Trustee Beneficial Owner)	99,90,000	99.90%
	Total	1,00,00,000	100.00%

Source: Investment Manager

1.1.7. Financial Assets to be Valued

Enterprise Value ("EV") is described as the total value of the equity in a business plus the value of its debt and debt related liabilities, minus any cash or cash equivalents to meet those liabilities. The financial assets under consideration are valued at Enterprise Value.

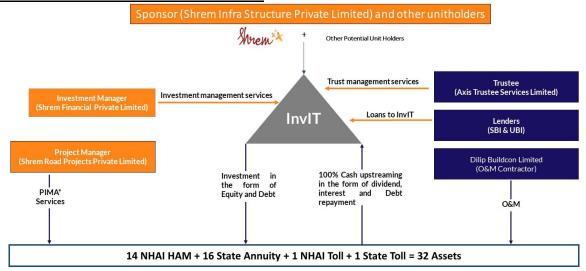
	cial assets under consideration are valued at Enterprise value.		
Sr. No.	Name of the SPV		
	NHAI Hybrid Annuity Model Assets ("NHAI HAM SPVs")		
1	DBL Lucknow Sultanpur Highways Limited		
2	DBL Kalmath Zaraph Highways Limited		
3	DBL Yavatmal Wardha Highways Private Limited		
4	DBL Tuljapur Ausa Highways Limited		
5	DBL Wardha Butibori Highways Private Limited		
6	DBL Mahagaon Yavatmal Highways Private Limited		
7	DBL Gorhar Khairatunda Highways Private Limited		
8	DBL Bellary Byrapura Highways Private Limited		
9	DBL Anandapuram Anakapalli Highways Private Limited		
10	DBL Sangli Borgaon Highways Private Limited		
11	DBL Byrapura Challakere Highways Private Limited		
	State Annuity and Toll Model ("State ATM SPVs")		
12	DBL Ashoknagar – Vidisha Tollways Limited		
13	DBL Betul – Sarni Tollways Limited		
14	DBL Hata – Dargawon Tollways Limited		
15	DBL Silwani – Sultanganj Tollways Limited		
16	DBL Sitamau– Suwasara Tollways Limited		
17	DBL Mundi – Sanawad Tollways Limited		
18	DBL Uchera – Nagod Tollways Limited		
19	DBL Sardarpur Badnawar Tollways Limited		
20	DBL Patan Rehli Tollways Limited		
21	DBL Tikamgarh – Nowgaon Tollways Limited		
	State Annuity Model ("State AM SPVs")		
22	DBL Nadiad Modasa Tollways Limited		
23	DBL Bankhlafata – Dogawa Tollways Limited		
24	DBL Jaora – Sailana Tollways Limited		
25	DBL Mundargi Harapanahalli Tollways Limited		
26	DBL Hassan Periyapatna Tollways Limited		
27	DBL Hirekerur Ranibennur Tollways Limited		
	Toll Model ("Toll SPVs")		
28	Jalpa Devi Tollways Limited		
29	Suryavanshi Infrastructure Private Limited		
(Togethe	r referred to as "the SPVs")		

(Together referred to as "the SPVs")

Name of the Associates		
NHAI Hybrid Annuity Model Assets ("Associates")		
DBL Chandikhole Bhadrak Highways Private Limited		
DBL Rewa Sidhi Highways Private Limited		
DBL Bangalore Nidagatta Highways Private Limited		

(Together referred to as "the Associates")

Structure of the Trust as at 31st March 2023:



^{*}Project Implementation and Management Agreement Source: Investment Manager

1.2. Purpose and Scope of Valuation

Purpose of Valuation

1.2.1. As per Regulation 21(4) of Chapter V of the SEBI InvIT Regulations,

"A full valuation shall be conducted by the valuer not less than once in every financial year: Provided that such full valuation shall be conducted at the end of the financial year ending March 31st within two months from the date of end of such year."

In this regard, the Investment Manager intends to undertake the fair enterprise valuation of the SPVs and the Associates as on 31st March 2023.

- 1.2.2. In this regard, the Investment Manager have appointed Mr. S. Sundararaman ("Registered Valuer" or "RV" or "I" or "My" or "Me") bearing IBBI registration number IBBI/RV/06/2018/10238 to undertake the fair valuation at the enterprise level of the SPVs and the Associates as per the SEBI InvIT Regulations as on 31st March 2023. Enterprise Value ("EV") is described as the total value of the equity in a business plus the value of its debt and debt related liabilities, minus any cash or cash equivalents to meet those liabilities.
- 1.2.3. Registered Valuer declares that:
 - i. The RV is competent to undertake financial valuation in terms of SEBI InvIT Regulations;
 - ii. The RV is independent and has prepared the Report on a fair and unbiased basis;
 - iii. RV has valued the SPVs and the Associates based on the valuation standards as specified / applicable as per the SEBI InvIT Regulations.
- 1.2.4. This Report covers all the disclosures required as per the SEBI InvIT Regulations and the valuation of the SPVs is impartial, true and fair and in compliance with the SEBI InvIT Regulations.

Scope of Valuation

1.2.5. Nature of the Asset to be Valued

The RV has been mandated by the Investment Manager to arrive at the Enterprise Value ("EV") of the SPVs and Associates. Enterprise Value is described as the total value of the equity in a business plus the value of its debt and debt related liabilities, minus any cash or cash equivalents to meet those liabilities.

126 Valuation Base

Valuation Base means the indication of the type of value being used in an engagement. In the present case, I have determined the fair value of the SPVs and Associates at the enterprise level. Fair Value Bases defined as under:

Fair Value

Fair value is the price that would be received to sell an asset or paid to transfer a liability in an orderly transaction between market participants at the valuation date. It is the price that would be received to sell an asset or paid to transfer a liability in an orderly transaction in the principal (or most advantageous) market at the measurement date under current market conditions (i.e. an exit price) regardless of whether that price is directly observable or estimated using another valuation technique. Fair value or Market value is usually synonymous to each other except in certain circumstances where characteristics of an asset translate into a special asset value for the party(ies) involved.

1.2.7. Valuation Date

Valuation Date is the specific date at which the value of the assets to be valued gets estimated or measured. Valuation is time specific and can change with the passage of time due to changes in the condition of the asset to be valued. Accordingly, valuation of an asset as at a particular date can be different from other date(s).

The Valuation Date considered for the fair enterprise valuation of the SPVs and Associates is 31st March 2023 ("**Valuation Date**"). The attached Report is drawn up by reference to accounting and financial information as on 31st March 2023. The RV is not aware of any other events having occurred since 31st March 2023 till date of this Report which he deems to be significant for his valuation analysis.

For the amount pertaining to the operating working capital, management of the Investment Manager has acknowledged to consider the provisional financial statements as on 31st March 2023 to carry out the valuation of the the SPVs and Associates.

1.2.8. Premise of Value

Premise of Value refers to the conditions and circumstances how an asset is deployed. In the present case, RV has determined the fair enterprise value of the SPVs and Associates on a Going Concern Value defined as under:

Going Concern Value

Going Concern value is the value of a business enterprise that is expected to continue to operate in the future. The intangible elements of going concern value result from factors such as having a trained work force, an operational plant, necessary licenses, systems, and procedures in place etc.

<<This space is intentionally left blank>>

1.3. Summary of Valuation

I have assessed the fair enterprise value of each of the SPV and Associate on a stand-alone basis by using the Discounted Cash Flow ("**DCF**") method under the income approach. Following table summarizes my explaination on the usage or non usage of different valuation methods:

Valuation Approach	Valuation Methodology	Used	Explanation
Cost Approach	Net Asset Value	No	NAV does not capture the future earning potential of the business.
Income Approach	Discounted Cash Flow	Yes	The revenue of all the Projects, except for the Toll SPVs, is mainly derived from the annuity fees that are typically pre-determined by the relevant government authority and cannot be modified to reflect prevailing circumstances, other than annual adjustments to account for inflation and interest rate changes wherever applicable, as specified in the concession agreements. The Toll SPVs derive almost all of their revenue from their toll-road operations. The Toll SPVs are substantially dependent on the accuracy of the traffic volume forecasts for their respective projects. Accordingly, since all the Assets are generating income based on pre-determined agreements / mechanism and since the Investment Manager has provided me the financial projections for the balance tenor of the concessions agreements, DCF Method under the income approach has been considered as the appropriate method for the present valuation exercise.
Market Approach	Market Price	No	The equity shares of the SPVs/ Associate are not listed on any recognized stock exchange in India. Hence, I was unable to apply the market price method.
	Comparable Companies	No	In the absence of any exactly comparable listed companies with characteristics and parameters similar to that of the SPVs/ Associate, I am unable to consider this method for the current valuation.
	Comparable Transactions	No	In the absence of adequate details about the Comparable Transactions, I was unable to apply the CTM method.

Under the DCF Method, the Free Cash Flow to Firm ("FCFF") has been used for the purpose of valuation of each of the SPV and Associate. In order to arrive at the fair EV of the individual SPV/ Associate under the DCF Method, I have relied on provisional financial statements as at 31st March 2023 prepared in accordance with the Indian Accounting Standards (Ind AS) and the financial projections of the respective SPV/ Associate prepared by the Investment Manager as at the Valuation Date based on their best judgement.

The discount rate considered for the respective SPV/ Associate for the purpose of this valuation exercise is based on the Weighted Average Cost of Capital ("WACC") for each of the SPV/ Associate. As all the SPV/ Associate under considerations have executed projects under the BOT /DBFOT model, the operating rights of the underlying assets shall be transferred after the expiry of the concession period. At the end of the agreed concession period, the operating rights in relation to the roads, the obligation to maintain the road and the right to collect tolls from the vehicles using the road revert to the government entity that granted the concession by the SPV/ Associate. Accordingly, terminal period value i.e. value on account of cash flows to be generated after the expiry of concession period has not been considered.

Based on the methodology and assumptions discussed further, RV has arrived at the fair enterprise value of the SPVs and the Associates as on the Valuation Date:

Below is the Fair Enterprise Value of SPV where the InvIT holds 100% Equity Ownership

Sr. No.	SPVs	Projection Period (Balance Concession Period)	WACC	Fair Enterprise Value (INR Mn)
1	DLSHL	~11 Years 1 Months	7.90%	10,106
2	DKZHL	~11 Years 0 Months	7.88%	3,985
3	DYWHL	~11 Years 4 Months	7.94%	3,791
4	DTAHL	~11 Years 8 Months	7.93%	3,568
5	DWBHL	~11 Years 8 Months	7.88%	4,449
6	DMYHL	~12 Years 2 Months	7.90%	4,861
7	DGKHL	~13 Years 7 Months	7.84%	4,138
8	DAAHL	~13 Years 8 Months	7.65%	9,697
9	DBBHL	~11 Years -32 Months	7.81%	4,699
10	DSBHL	~14 Years 1 Months	7.76%	6,453
11	DBCHL	~12 Years -15 Months	7.97%	3,126
12	DAVTL	~1 Years 7 Months	8.41%	375
13	DBSTL	~5 Years 1 Months	8.38%	1,469
14	DHDTL	~6 Years -1 Months	8.23%	583
15	DSSTL	~2 Years 0 Months	8.33%	480
16	Sitamau	~2 Years 0 Months	8.50%	226
17	DMSTL	~3 Years 2 Months	8.42%	487
18	DUNTL	~4 Years 2 Months	8.43%	673
19	DSBTL	~2 Years 2 Months	8.70%	201
20	DPRTL	~7 Years 0 Months	8.33%	1,797
21	DTNTL	~5 Years 2 Months	8.39%	787
22	DNMTL	~3 Years 3 Months	8.46%	849
23	DBDTL	~4 Years 0 Months	8.46%	528
24	DJSTL	~4 Years 1 Months	8.53%	684
25	DMHTL	~3 Years 6 Months	8.52%	631
26	DHPTL	~3 Years 6 Months	8.57%	1,036
27	DHRTL	~3 Years 6 Months	8.53%	767
28	JDTL	~19 Years 5 Months	9.75%	19,696
29	SUIPL	~10 Years 0 Months	10.02%	274
Total				90,419

Below is the Fair Enterprise Value of Associates where the InvIT holds 49% Equity Ownership

Sr. No.	SPVs	Projection Period (Balance Concession Period)	WACC	Fair Enterprise Value (INR Mn)
12	DCBHL	~14 Years 4 Months	7.83%	7,966
13	DRSHL	~14 Years 7 Months	7.86%	6,144
14	DBNHL	~14 Years 8 Months	7.91%	12,429
Total				26,539

(Refer Appendix 1 & 2 for the detailed workings)

Further to above considering that present valuation exercise is based on the future financial performance and based on opinions on the future credit risk, cost of debt assumptions, etc., which represent reasonable expectations at a particular point of time, but such information, estimates

or opinions are not offered as predictions or as assurances that a particular level of income or profit will be achieved, a particular event will occur or that a particular level of income or profit will be achieved, a particular event will occur or that a particular price will be offered or accepted. Actual results achieved during the period covered by the prospective financial analysis will vary from these estimates and variations may be material. Accordingly, a quantitative sensitivity analysis is considered on the following unobservable inputs:

- 1. WACC by increasing / decreasing it by 1.0%;
- 2. Expenses by increasing / decreasing it by 20%.

1. Fair Enterprise Valuation Range based on WACC parameter (1.0%)

							INR Mn
Sr. No.	SPVs	WACC +1.0%	EV	Base WACC	EV	WACC -1.0%	EV
1	DLSHL	8.90%	9,684	7.90%	10,106	6.90%	10,561
2	DKZHL	8.88%	3,812	7.88%	3,985	6.88%	4,171
3	DYWHL	8.94%	3,625	7.94%	3,791	6.94%	3,970
4	DTAHL	8.93%	3,413	7.93%	3,568	6.93%	3,735
5	DWBHL	8.88%	4,264	7.88%	4,449	6.88%	4,649
6	DMYHL	8.90%	4,652	7.90%	4,861	6.90%	5,087
7	DGKHL	8.84%	3,971	7.84%	4,138	6.84%	4,320
8	DAAHL	8.65%	9,297	7.65%	9,697	6.65%	10,129
9	DBBHL	8.81%	4,506	7.81%	4,699	6.81%	4,908
10	DSBHL	8.76%	6,181	7.76%	6,453	6.76%	6,747
11	DBCHL	8.97%	3,002	7.97%	3,126	6.97%	3,259
12	DAVTL	9.41%	368	8.41%	375	7.41%	383
13	DBSTL	9.38%	1,437	8.38%	1,469	7.38%	1,503
14	DHDTL	9.23%	566	8.23%	583	7.23%	601
15	DSSTL	9.33%	472	8.33%	480	7.33%	488
16	Sitamau	9.50%	222	8.50%	226	7.50%	229
17	DMSTL	9.42%	481	8.42%	487	7.42%	494
18	DUNTL	9.43%	661	8.43%	673	7.43%	686
19	DSBTL	9.70%	199	8.70%	201	7.70%	204
20	DPRTL	9.33%	1,740	8.33%	1,797	7.33%	1,857
21	DTNTL	9.39%	770	8.39%	787	7.39%	806
22	DNMTL	9.46%	835	8.46%	849	7.46%	862
23	DBDTL	9.46%	517	8.46%	528	7.46%	539
24	DJSTL	9.53%	672	8.53%	684	7.53%	697
25	DMHTL	9.52%	617	8.52%	631	7.52%	646
26	DHPTL	9.57%	1,014	8.57%	1,036	7.57%	1,058
27	DHRTL	9.53%	750	8.53%	767	7.53%	785
28	JDTL	10.75%	18,189	9.75%	19,696	8.75%	21,396
29	SUIPL	11.02%	262	10.02%	274	9.02%	286
Total	of all SPVs		86,180		90,419		95,060

							INR Mn
Sr. No.	Associates	WACC +1.0%	EV	Base WACC	EV	WACC -1.0%	EV
1	DCBHL	8.83%	7,609	7.83%	7,966	6.83%	8,356
2	DRSHL	8.86%	5,863	7.86%	6,144	6.86%	6,448
3	DBNHL	8.91%	11,870	7.91%	12,429	6.91%	13,037
Total of	all Associates		25,341		26,539		27,841

2. Fair Enterprise Valuation Range based on Expense parameter (20%)

				INR Mn
Sr. No.	SPVs	EV at Expenses	EV at Base	EV at Expenses
1	DI CHI	+20.0%	Expenses	-20.0%
	DLSHL	9,748	10,106	10,464
2	DKZHL	3,718	3,985	4,251
3	DYWHL	3,388	3,791	4,192
4	DTAHL	3,265	3,568	3,866
5	DWBHL	4,080	4,449	4,818
6	DMYHL	4,453	4,861	5,268
7	DGKHL	4,011	4,138	4,265
8	DAAHL	9,468	9,697	9,925
9	DBBHL	4,545	4,699	4,851
10	DSBHL	6,326	6,453	6,579
11	DBCHL	2,956	3,126	3,296
12	DAVTL	360	375	391
13	DBSTL	1,404	1,469	1,535
14	DHDTL	543	583	623
15	DSSTL	459	480	501
16	Sitamau	216	226	236
17	DMSTL	461	487	513
18	DUNTL	649	673	698
19	DSBTL	189	201	214
20	DPRTL	1,742	1,797	1,852
21	DTNTL	747	787	828
22	DNMTL	809	849	888
23	DBDTL	504	528	552
24	DJSTL	643	684	725
25	DMHTL	538	631	718
26	DHPTL	927	1,036	1,139
27	DHRTL	668	767	860
28	JDTL	18,805	19,696	20,587
29	SUIPL	252	274	295
	f all SPVs	85,874	90,419	94,932

				INR Mn
Sr. No.	SPVs	EV at Expenses +20.0%	EV at Base Expenses	EV at Expenses -20.0%
1	DCBHL	7,755	7,966	8,176
2	DRSHL	5,972	6,144	6,305
3	DBNHL	12,242	12,429	12,615
Total of al	I Associates	25,969	26,539	27,096

The above represents reasonable range of fair enterprise valuation of the SPVs and the Associates.

2. Procedures adopted for current valuation exercise

- 2.1. I have performed the valuation analysis, to the extent applicable, in accordance with ICAI Valuation Standards 2018 ("IVS") issued by the Institute of Chartered Accountants of India.
- 2.2. In connection with this analysis, I have adopted the following procedures to carry out the valuation analysis:
 - 2.2.1. Requested and received financial and qualitative information relating to the SPVs/ Associates;
 - 2.2.2. Obtained and analyzed data available in public domain, as considered relevant by me;
 - 2.2.3. Discussions with the Investment Manager on:
 - Understanding of the business of the SPVs/Associates business and fundamental factors that affect its earning-generating capacity including strengths, weaknesses, opportunities and threats analysis and historical and expected financial performance;
 - 2.2.4. Undertook industry analysis:
 - Research publicly available market data including economic factors and industry trends that may impact the valuation;
 - Analysis of key trends and valuation multiples of comparable companies/comparable transactions, if any, using proprietary databases subscribed by me;
 - 2.2.5. Analysis of other publicly available information;
 - 2.2.6. Selection of valuation approach and valuation methodology/(ies), in accordance with IVS, as considered appropriate and relevant by me;
 - 2.2.7. Conducted physical site visit of the road stretch of all the projects;
 - 2.2.8. Determination of fair EV of the SPVs and the Associates.

<<This space is intentionally left blank>>

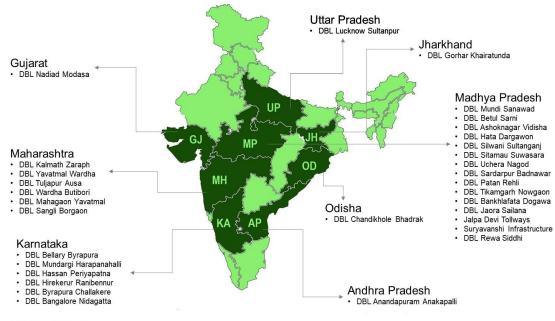
3. Overview of InvIT, the SPVs and the Associates

The Trust

- 3.1. The Trust is registered with SEBI pursuant to the SEBI InvIT Regulations. The Trust was established on 31st December 2020 by Shrem Infra Structure Private Limited as the Sponsor.
- 3.2. It is mainly established to invest in infrastructure assets primarily being in the road sector in India. The units of the Trust are listed on the National Stock Exchange Limited since 22nd September 2021.
- 3.3. Shrem InvIT had acquired 3 companies for a total consideration of INR 2732.70 Mn comprising of following companies:
 - Shrem Tollway Private Limited which consisted of 1 SPV JDTL for a consideration of INR 1084.90 Mn.
 - Shrem Infraventure Private Limited which consisted of 6 SPVs (DLSHL, DKZHL, DMYHPL, DWBHPL and DTAHL for a consideration of INR 1143.52 Mn.
 - Shrem Roadways Private Limited which consisted of 17 SPVs for a total consideration of INR 504.28 Mn comprising of DJSTL, DBDTL, DNMTL, DMHTL, DHPTL, DHRTL, DAVTL, DSSTL, Sitamau, DHDTL, DPRTL, DMSTL, DUNTL, DBSTL, DTNTL and DSBTL.
- 3.4. The InvIT had acquired the following SPVs in FY23:

SPV Name	Purchare Price (INR Mn)
DBCHL	907
DGKHL	452
DAAHL	1,147
DSBHL	905
DBBHL	547

- 3.5. There are 3 more projects which are acquired to the extent of 49% and further 51% is proposed to be acquired.
- 3.6. The InvIT comprises of 32 operational road projects having a total length of 9,586 lane Kms. The projects have a presence across eight states in India. Following is a map of India showing the area covered by the SPVs and the Associates of the Trust:



Source: Investment Manager

Background of the SPVs and the Associates

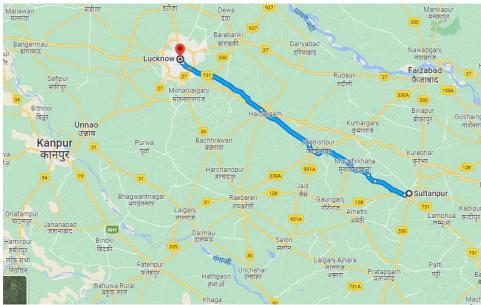
3.4. DBL Lucknow Sultanpur Highways Limited ("DLSHL")

3.4.1. Summary of details of DLSHL are as follows:

Parameters	Details
Total Length	666.77 Lane Kms
Nos. of Lanes	4
NH / SH	NH 56 (New NH 731)
State Covered	Uttar Pradesh
Area (Start and End)	Lucknow - Sultanpur
Bid Project Cost	INR 2016 Cr
PPP Model	DBFOT
Project Type	HAM
Concession Granted by	NHAI
COD Date	30-Apr-19
Nos. of Annuities	30
Annuity Amount	As per Concession Agreement
Concession Period (CP)	910 days from Appointed date i.e. 08th May
	2017 plus 15 years
Trust's Stake	100% economic ownership

Source: Investment Manager

3.4.2. The map below illustrates the location of the project and the corridor it covers:



Source: Investment Manager

3.4.3. The corridor forms a part of the existing road from 11.500 kilometer to 134.700 kilometer (approximately 127.425 kilometer) on the Lucknow - Sultanpur section of NH 56 (new NH 731).

Sr. No.	Salient Features	As per Site
1	Total Length of the Project Highway	127.425 Km
2	No of Bypass Roads	4 Nos.
3	Flexible Pavement for Main carriageway (2 Lane)	
4	Slip Roads with 5.5 m Width	14.824 Km
5	Toll Plaza	2 Nos
6	Bus Bays / Bus Shelters	43 Nos .
7	Truck Lay Bays	2 Nos
8	Major Junction	14 Nos.
9	Minor Junctions	110 Nos .

10	Vehicle Underpass	4 Nos.
11	Pedestrian/Cattle Underpass	6 Nos.
12	ROB	1 No
13	Major Bridges	1 No
14	Minor Bridges for Main Carriageway	13 Nos.
15	Box/Slab Culverts	75 Nos.
16	Pipe Culverts	184 Nos.

- 3.4.4. Dilip Buildcon Limited ("**DBL/Sub Contractor**") was the original bidder for the Project SPVs, and was also responsible as the EPC contractor for the construction and development of each of the Projects. Pursuant to a master agreement dated 18th December 2017 and share acquisition agreements dated 26th March 2018, the Shrem group has acquired shareholding in the Project SPVs.
- 3.4.5. The O&M Contract for this project is signed between SPV, Project Manager and Dilip Buildcon Limited whereby DBL will be responsible for discharging all the O&M functions (routine operation and maintenance as well as major maintenance and repairs) required to be discharged under the Concession Agreement.
- 3.4.6. For DLSHL, physical site visit was carried out by my team on 29th April 2023. Refer below for pictures of the road stretch of the Project:





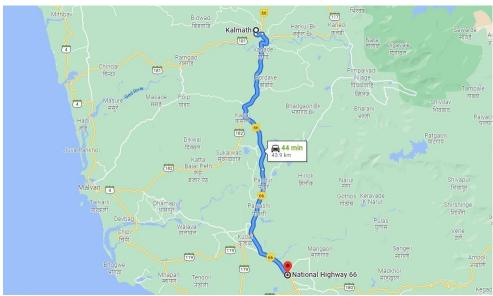
3.5. DBL Kalmath Zaraph Highways Limited ("DKZHL")

3.5.1. Summary of details of DKZHL are as follows:

Parameters	Details
Total Length	267.40 Lane Kms
Nos. of Lanes	4
NH / SH	NH 17 (new NH 66)
State Covered	Maharashtra
Area (Start and End)	Kalmath - Zaraph
Bid Project Cost	INR 914 Cr
PPP Model	DBFOT
Project Type	НАМ
Concession Granted by	MoRTH
COD Date	23 March 2020
Nos. of Annuities	30
Annuity Amount	As per Concession Agreement
Concession Period (CP)	730 days from Appointed date i.e. 01st February 2018 plus 15 years
Trust's stake	100% economic ownership

Source: Investment Manager

3.5.2. The map below illustrates the location of the project and the corridor it covers:



Source: Investment Manager

3.5.3. The corridor forms a part of the existing road from kilometer 406.030 to kilometer 450.170 (43.905 kilometer) on the Kalmath - Zarap section of NH 17 (new NH 66).

Sr. No.	Salient Features	As per Site
1	Total Length of Main Carriageway with Rigid Pavement (Considering both sides)	67.121 Km
2	Total Length of Main Carriageway with Flexible Pavement (Considering both sides)	20.799 Km
3	Total length of Service Roads	23.530 Km
4	Total length of Slip Roads	
5	No of Toll Plazas	1 No
6	No of Bus Bays with Bus Shelters	33Nos. Completed 13 Nos. Construction Pending

7	Number of Truck Lay Bays	274+020 on LHS Completed 274+280 on RHS Construction Pending
8	No of Rest Areas	
9	No of Major Junctions	5 Nos.
10	No of Minor Junctions	61 Nos.
11	No of Vehicular underpasses	10 Nos.
12	No of Light Vehicular underpasses	10 Nos.
13	No of Pedestrian underpasses	2 No.
14	No of Subways	2 No.
15	No of Flyovers	2 No.
16	No of Major Bridges	13 Nos.
17	No of Minor Bridges	24 Nos.
18	No of Hume Pipe Culverts	252 Nos.
19	No of Box / Slab Culverts	40 Nos.

- 3.5.4. DBL was the original bidder for the Project SPVs, and was also responsible as the EPC contractor for the construction and development of each of the Projects. Pursuant to a master agreement dated 18th December 2017 and share acquisition agreements dated 26th March 2018, the Shrem group has acquired shareholding in the Project SPVs.
- 3.5.5. The O&M Contract for this project is signed between SPV, Project Manager and Dilip Buildcon Limited whereby DBL will be responsible for discharging all the O&M functions (routine operation and maintenance as well as major maintenance and repairs) required to be discharged under the Concession Agreement.
- 3.5.6. For DKZHL, physical site visit was carried out by my team on 18th March 2023. Refer below for pictures of the road stretch of the Project:





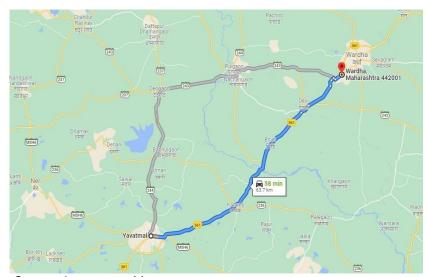
3.6. DBL Yavatmal Wardha Highways Private Limited ("DYWHL")

3.6.1. Summary of details of DYWHL are as follows:

Parameters	Details
Total Length	370.55 Lane Kms
Nos. of Lanes	4
NH / SH	NH 361
State Covered	Maharashtra
Area (Start and End)	Yavatmal - Wardha
Bid Project Cost	INR 1,043 Cr
PPP Model	DBFOT
Project Type	HAM
Concession Granted by	NHAI
COD Date	02 August 2019
Nos. of Annuities	30
Annuity Amount	As per Concession Agreement
Concession Period (CP)	910 days from Appointed date i.e. 05 th February 2018 plus 15 years
Trust's stake	100% economic ownership

Source: Investment Manager

3.6.2. The map below illustrates the location of the project and the corridor it covers:



Source: Investment Manager

3.6.3. The corridor forms a part of the existing road kilometer 400.575 to kilometer 465.500 of Yavatmal-Wardha section of NH 361.

Sr. No.	Salient Features	As per Site
1	Total Length of the Project Highway	64.925 Km
2	Widening	47.115 Km
3	New Alignment including bypass	6.995 Km
4	Approaches to underpasses	10.815 Km
5	No of Bypass Roads	2 Nos.
6	Service Roads with 7.5 m Width	9.490 Km
7	Slip Roads with 5.5 m Width	13.470 Km
8	Toll Plaza	1 No.
9	Bus Bays / Bus Shelters	32 Nos.
10	Truck Lay Bays	1 No.
11	Rest Area	1 No.
12	Major Junction	3 Nos.

13	Minor Junctions	26 Nos.
14	Vehicle Underpass	3 Nos.
15	Light Vehicle Underpass	6 Nos.
16	Pedestrian Underpass	2 Nos.
17	Cattle Underpass	1 No.
18	Vehicle Overpass	1 No. with 2 Lane Width
19	Flyover	2 Nos.
20	Major Bridges	3 Nos.
21	Minor Bridges for Main Carriageway	30 Nos.
22	Minor Bridges for Service Road- 2 Lane width	16 Nos.
23	Box/Slab Culverts	39 No.
24	Pipe Culverts	76 Nos.

- 3.6.4. DBL was the original bidder for the Project SPVs, and was also responsible as the EPC contractor for the construction and development of each of the Projects. Pursuant to a master agreement dated 18th December 2017 and share acquisition agreements dated 26th March 2018, the Shrem group has acquired shareholding in the Project SPVs.
- 3.6.5. The O&M Contract for this project is signed between SPV, Project Manager and Dilip Buildcon Limited whereby DBL will be responsible for discharging all the O&M functions (routine operation and maintenance as well as major maintenance and repairs) required to be discharged under the Concession Agreement.
- 3.6.6. For DYWHL, physical site visit was carried out by my team on 22nd April 2023. Refer below for pictures of the road stretch of the Project:



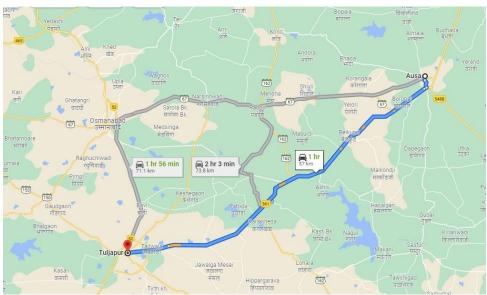
3.7. DBL Tuljapur Ausa Highways Limited ("DTAHL")

3.7.1. Summary of details of DTAHL are as follows:

Parameters	Details
Total Length	376.96 Lane Kms
Nos. of Lanes	4
NH / SH	NH 361
State Covered	Maharashtra
Area (Start and End)	Tuljapur - Ausa
Bid Project Cost	INR 911 Cr
PPP Model	DBFOT
Project Type	HAM
Concession Granted by	NHAI
COD Date	18 November 2019
Nos. of Annuities	30
Annuity Amount	As per Concession Agreement
Concession Period (CP)	910 from Appointed date i.e. 22 nd
Concession Fenou (CF)	November 2017 plus 15 years
Trust's stake	100% economic ownership

Source: Investment Manager

3.7.2. The map below illustrates the location of the project and the corridor it covers:



Source: Investment Manager

3.7.3. The corridor forms a part of the existing road from kilometer 0.000 to kilometer 55.835 (existing chainage: kilometer 416.000 to kilometer 470.000) (approximately 67.428 kilometer) on the Tuljapur-Ausa (including Tuljapur bypass) section of NH 361.

Sr. No.	Salient Features	As per Site
1	Total Length of Main Carriageway 4 Lane with Rigid Pavement	67.428 Km
2	Total length of Service Roads	18.85 Km
3	Total length of Slip Roads	0.96 Km
4	No of Toll Plazas	1 No.
5	No of Bus Bays with Bus Shelters	34 Nos.
6	Number of Truck Lay Bays	1 No
7	No of Rest Areas	1 No
8	No of Major Junctions	8 Nos.
9	No of Minor Junctions	49 Nos.

10	No of Vehicular underpasses	8 Nos.
11	No of Light Vehicular underpasses	6 Nos.
12	No of Pedestrian underpasses	6 Nos.
13	No of Minor Bridges	29 Nos.
14	No of Hume Pipe Culverts	115 Nos.
15	No of Box / Slab Culverts	35 Nos.

- 3.7.4. DBL was the original bidder for the Project SPVs, and was also responsible as the EPC contractor for the construction and development of each of the Projects. Pursuant to a term sheet dated 24th August 2017, master agreement dated 18th December 2017 and share acquisition agreements dated 26th March 2018, the Shrem group has acquired shareholding in the Project SPVs.
- 3.7.5. The O&M Contract for this project is signed between SPV, Project Manager and Dilip Buildcon Limited whereby DBL will be responsible for discharging all the O&M functions (routine operation and maintenance as well as major maintenance and repairs) required to be discharged under the Concession Agreement.
- 3.7.6. For DTAHL, physical site visit was carried out by my team on 19th March 2023. Refer below for pictures of the road stretch of the Project:





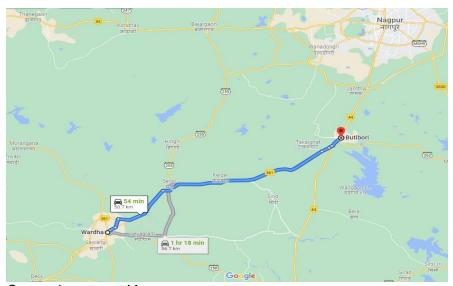
3.8. DBL Wardha Butibori Highways Private Limited ("DWBHL")

3.8.1. Summary of details of DWBHL are as follows:

Parameters	Details
Total Length	352.67 Lane Kms
Nos. of Lanes	4
NH / SH	NH 361
State Covered	Maharashtra
Area (Start and End)	Wardha - Butibori
Bid Project Cost	INR 1066 Cr
PPP Model	DBFOT
Project Type	HAM
Concession Granted by	NHAI
COD Date	20 November 2019
Nos. of Annuities	30
Annuity Amount	As per Concession Agreement
Concession Period (CP)	910 days from appointed date i.e. 30th November 2017 plus 15 years
Trust's stake	100% economic ownership
Course Investment Manager	

Source: Investment Manager

3.8.2. The map below illustrates the location of the project and the corridor it covers:



Source: Investment Manager

3.8.3. The corridor forms a part of the existing road from kilometer 28.800 to kilometer 85.374 (approximately 59.374 kilometer) on the Wardha-Butibori section of NH 361.

Sr. No.	Salient Features	As per Site
1	Total Length of Main Carriageway 4 Lane with Rigid Pavement	59.190 Km
2	Total length of Service Roads	8.80 Km
3	Total length of Slip Roads	19.10 Km
4	No of Toll Plazas	1 No.
5	No of Bus Bays with Bus Shelters	28 Nos.
6	Number of Truck Lay Bays	2 No
7	No of Rest Areas	Nil
8	No of Major Junctions	Nil

9	No of Minor Junctions	26 Nos.
10	No of Vehicular underpasses	18 Nos.
11	No of Light Vehicular underpasses	4 Nos.
12	No of Pedestrian underpasses	2 Nos.
13	No of Grade Separators	2 Nos.
14	No of Major Bridges	3 Nos.
15	No of Minor Bridges	22 Nos.
16	No of ROBs	2 Nos.
17	No of Hume Pipe Culverts	85 Nos.
18	No of Box / Slab Culverts	44 Nos.

- 3.8.4. DBL was the original bidder for the Project SPVs, and was also responsible as the EPC contractor for the construction and development of each of the Projects. Pursuant to a term sheet dated 24th August 2017, master agreement dated 18th December 2017 and share acquisition agreements dated 26th March 2018, the Shrem group has acquired shareholding in the Project SPVs.
- 3.8.5. The O&M Contract for this project is signed between SPV, Project Manager and Dilip Buildcon Limited whereby DBL will be responsible for discharging all the O&M functions (routine operation and maintenance as well as major maintenance and repairs) required to be discharged under the Concession Agreement.
- 3.8.6. For DWBHL, physical site visit was carried out by my team on 22nd April 2023. Refer below for pictures of the road stretch of the Project:





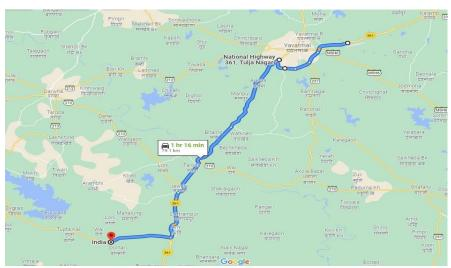
3.9. DBL Mahagaon Yavatmal Highways Private Limited ("DMYHL")

3.9.1. Summary of details of DMYHL are as follows:

Parameters	Details
Total Length	451.24 Lane Kms
Nos. of Lanes	4
NH / SH	NH 361
State Covered	Maharashtra
Area (Start and End)	Mahagaon - Yavatmal
Bid Project Cost	INR 1161 Cr
PPP Model	DBFOT
Project Type	HAM
Concession Granted by	NHAI
COD Date	23 May 2020
Nos. of Annuities	30
Annuity Amount	As per Concession Agreement
Concession Period (CP)	910 days from appointed date i.e. 28th February 2018 plus 15 years
Trust's stake	100% economic ownership

Source: Investment Manager

3.9.2. The map below illustrates the location of the project and the corridor it covers:



Source: Investment Manager

3.9.3. The corridor forms a part of the existing road from kilometer 320.580 to kilometer 400.575 (approximately 80.195 kilometer) on the Mahagaon to Yavatmal section of NH 361.

Sr. No.	Salient Features	As per Site
1	Total Length of Main Carriageway	79.99 Km
2	Total length of Service Roads	15.340 Km
3	Total length of Slip Roads	10.54 Km
4	No of Toll Plazas	1 No.
5	No of Bus Bays with Bus Shelters	38 Nos.
6	Number of Truck Lay Bays	1 No
7	No of Rest Areas	1 No
8	No of Major Junctions	07 Nos.
9	No of Minor Junctions	45 Nos.
10	No of Vehicular underpasses	5 Nos.
11	No of Light Vehicular underpasses	5 Nos.
12	No of Small Vehicular Underpass	1 No

13	No of Pedestrian underpasses	3 Nos.
14	No of Subways	Nil
15	No of Flyovers	Nil
16	No of Major Bridges	2 Nos.
17	No of Minor Bridges	39 Nos.
18	No of Hume Pipe Culverts	133 Nos.
19	No of Box / Slab Culverts	24 Nos.

- 3.9.4. DBL was the original bidder for the Project SPVs, and was also responsible as the EPC contractor for the construction and development of each of the Projects. Pursuant to a term sheet dated 24th August 2017, master agreement dated 18th December 2017 and share acquisition agreements dated 26th March 2018, the Shrem group has acquired shareholding in the Project SPVs.
- 3.9.5. The O&M Contract for this project is signed between SPV, Project Manager and Dilip Buildcon Limited whereby DBL will be responsible for discharging all the O&M functions (routine operation and maintenance as well as major maintenance and repairs) required to be discharged under the Concession Agreement.
- 3.9.6. For DMYHL, physical site visit was carried out by my team on 22nd April 2023. Refer below for pictures of the road stretch of the Project:





3.10. DBL Gorhar Khairatunda Highways Private Limited ("DGKHL")

3.10.1. Summary of details of DGKHL are as follows:

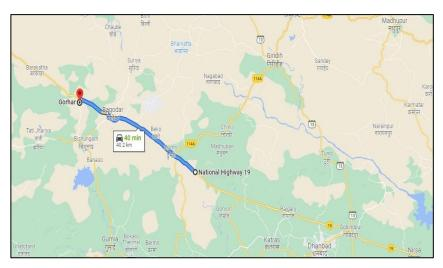
Parameters	Details
Total Length	329.37 Lane Kms
Nos. of Lanes	6
NH / SH	NH 2
State Covered	Jharkhand
Area (Start and End)	Gorhar - Khairatunda
Bid Project Cost	INR 917.00 Cr
Revised Bid Project Cost	INR 811.16 Cr
PPP Model	DBFOT
Project Type	HAM
Concession Granted by	NHAI
PCOD Date	16-Oct-21
COD Date	31-Mar-22
Nos. of Annuities	30
Construction Period	730 days from Appointment Date
Operational Period	15 years commencing from COD
Trust's stake	100% economic ownership

Source: Investment Manager

- 3.10.2. DBL Gorhar Khairatunda Highways Private Limited (DGKHL) was incorporated on 4th April 2018. DGKHPL entered into a Concession Agreement dated 27th April 2018 with NHAI The DGKHPL project was awarded to Dilip Buildcon Limited (DBL) by NHAI on 5th March 2018 for 15 years of Operation & Maintenance period along with Construction period of 2 Years from the Appointed Date i.e. 19th July 2019 of the DGKHL Project, on a Hybrid Annuity Model (HAM). The Project has successfully achieved its PCOD on 16th October 2021.
- 3.10.3. The corridor forms a part of the existing road from existing chainage kilometer 320.000 to kilometer 359.390 (design chainage: kilometer 326.020 to kilometer 360.300) (approximately 35.02 kilometer) on the Gorhar Khairatunda section of NH 2.

Sr. No.	Salient Features	As per Site
1	Total Length of Main Carriageway 6 Lane with Flexible Pavement	35.02 Km
2	Total length of Service Roads	33.584 Km
3	Total length of Slip Roads	0 Km
4	No of Toll Plazas	1 No.
5	No of Bus Bays with Bus Shelters	8 Nos.
6	Number of Truck Lay Bays	2 Nos.
7	No of Rest Areas	2 Nos.
8	No of Major Junctions	2 Nos.
9	No of Minor Junctions	48 Nos.
10	No of Vehicular underpasses	7 Nos.
11	No of Light Vehicular underpasses	1 No.
12	No of Pedestrian underpasses	4 Nos.
13	No of Minor Bridges	12 Nos.
14	No of Hume Pipe Culverts	23 Nos.
15	No of Box / Slab Culverts	24 Nos.

3.10.4. The map below illustrates the location of the project and the corridor it covers:



Source: Investment Manager

3.10.5. For DGKHL, physical site visit was carried out by my team on 20th March 2023. Refer below for pictures of the road stretch of the Project:





3.11. DBL Anandapuram Anakapalli Highways Private Limited ("DAAHL")

3.11.1. Summary of details of DAAHL are as follows:

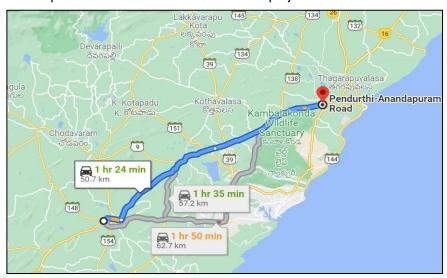
Parameters	Details
Total Length	524.14 Lane Kms
Nos. of Lanes	6
NH / SH	NH 5 (New NH 16)
State Covered	Andhra Pradesh
Area (Start and End)	Anandapuram - Anakapalli
Bid Project Cost	INR 2,013.00 Cr
Revised Bid Project Cost	INR 1,897.85 Cr
PPP Model	DBFOT
Project Type	HAM
Concession Granted by	NHAI
PCOD Date	08-Nov-21
Nos. of Annuities	30
Construction Period	910 days from Appointment Date
Operational Period	15 years commencing from COD
Trust's stake	100% economic ownership

Source: Investment Manager

- 3.11.2. DBL Anandapuram Anakapalli Highways Private Limited (DAAHL) was incorporated on March 26, 2018. DAAHL entered into a Concession Agreement dated April 13, 2018 with NHAI The DAAHL project was awarded to Dilip Buildcon Limited (DBL) by NHAI on February 28, 2018 for 15 years of Operation & Maintenance period along with Construction period of 2.5 Years from the Appointed Date i.e. 04th January 2019 of the DAAHL Project, on a Hybrid Annuity Model (HAM). The Project has successfully achieved its PCOD on 8th November 2021.
- 3.11.3. The corridor forms a part of the existing road from 681.000 kilometres to 742.400 kilometres (approximately 50.78 kilometres) on the Anandapuram Anakapalli section of NH 5 (new NH 16).

Sr. No.	Salient Features	As per Site
1	Total Length of the Project Highway	50.78 Km
2	No of Bypass Roads	4 Nos.
3	Slip Roads/Service Roads	96.944 Km
4	Toll Plaza	4 Nos
5	Bus Bays / Bus Shelters	36 Nos .
6	Truck Lay Bays	2 Nos
7	Major Junction	1 Nos.
8	Minor Junctions	17 Nos .
9	Vehicle Underpass	20 Nos.
10	ROB	2 Nos.
11	Major Bridges	4 No
12	Minor Bridges for Main Carriageway	23 Nos.
13	Box/Slab Culverts	53 Nos.
14	Pipe Culverts	49 Nos.

3.11.4. The map below illustrates the location of the project and the corridor it covers:



Source: Investment Manager

3.11.5. For DAAHL, physical site visit was carried out by my team on 22nd April 2023. Refer below for pictures of the road stretch of the Project::





3.12. DBL Bellary Byrapura Highways Private Limited ("DBBHL")

3.12.1. Summary of details of DBBHL are as follows:

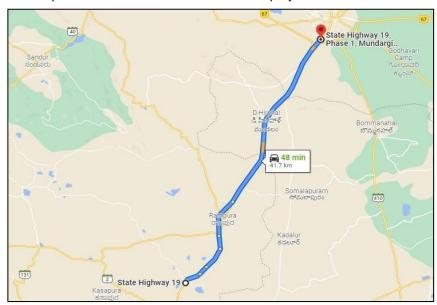
Parameters	Details
Total Length	293.91 Lane Kms
Nos. of Lanes	4
NH / SH	NH 150 A
State Covered	Karnataka
Area (Start and End)	Bellary - Byrapura
Bid Project Cost	INR 1,313.90 Cr
Revised Bid Project Cost	INR 969.01 Cr
PPP Model	DBFOT
Project Type	HAM
Concession Granted by	NHAI
PCOD Date	19-Jan-22
Nos. of Annuities	30
Construction Period	730 days from Appointment Date
Operational Period	15 years commencing from COD
Trust's stake	100% economic ownership

Source: Investment Manager

- 3.12.2. DBL Bellary Byrapura Highways Private Limited (DBBHL) was incorporated on July 10, 2018. DBBHL entered into a Concession Agreement dated July 16, 2018 with NHAI. The DBBHL project was awarded to Dilip Buildcon Limited (DBL) by NHAI on June 01, 2018 for 15 years of Operation & Maintenance period along with Construction period of 2 Years from the Appointed Date i.e. 24th October 2019 of the DBBHL Project, on a Hybrid Annuity Model (HAM). The Project has successfully achieved its PCOD on 19th January 2022.
- 3.12.3. The corridor forms a part of the existing road from kilometres 253.600 to kilometres 308.550 (54.95 kilometres) on the Bellary Byrapura section of NH 150A:

Sr. No.	Salient Features	As per Site
1	Total Length of Main Carriageway with Flexible Pavement (Considering both sides)	41.68 Km
2	Total length of Service Roads	5.700 Km
3	Total length of Slip Roads	18.800 Km
4	No of Toll Plazas	1 No
5	No of Bus Bays with Bus Shelters	34 Nos.
6	Number of Truck Lay Bays	2
7	No of Rest Areas	1
8	No of Major Junctions	0 Nos.
9	No of Minor Junctions	12 Nos.
10	No of Vehicular underpasses	4 Nos.
11	No of Light Vehicular underpasses	3 Nos.
12	No of Pedestrian underpasses	0 No.
13	No of Flyovers	3 No.
14	No of Major Bridges	2 Nos.
15	No of Minor Bridges	35 Nos.
16	No of Hume Pipe Culverts	5 Nos.
17	No of Box / Slab Culverts	70 Nos.

3.12.4. The map below illustrates the location of the project and the corridor it covers:



Source: Investment Manager

3.12.5. For DBBHL, physical site visit was carried out by my team on 19th March 2023. Refer below for pictures of the road stretch of the Project:





3.13. DBL Sangli Borgaon Highways Private Limited ("DSBHL")

3.13.1. Summary of details of DSBHL are as follows:

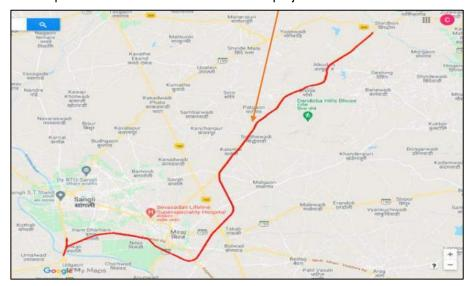
Parameters	Details
Total Length	284.59 Lane Kms
Nos. of Lanes	4
NH / SH	NH 166
State Covered	Maharashtra
Area (Start and End)	Sangli - Borgaon
Bid Project Cost	INR 1,102.40 Cr
Revised Bid Project Cost	INR 1,059.03 Cr
PPP Model	DBFOT
Project Type	HAM
Concession Granted by	NHAI
PCOD Date	25-Apr-22
Nos. of Annuities	30
Construction Period	730 days from Appointment Date
Operational Period	15 years commencing from COD
Trust's stake	100% economic ownership

Source: Investment Manager

- 3.13.2. DBL Sangli Borgaon Highways Private Limited (DSBHL) was incorporated on April 11, 2018. DSBHL entered into a Concession Agreement dated May 10, 2018 with NHAI The DSBHL project was awarded to Dilip Buildcon Limited (DBL) by NHAI on March 27, 2018 for 15 years of Operation & Maintenance period along with Construction period of 2 Years from the Appointed Date i.e. 23rd May 2019 of the DSBHL Project, on a Hybrid Annuity Model (HAM). The Project has successfully achieved its PCOD on 25th April 2022.
- 3.13.3. The corridor forms a part of the existing road from kilometres 182.556 to kilometres 224.000 (41.44 kilometres) on the Sangli Borgaon section of NH 166


Sr. No.	Salient Features	As per Site
1	Total Length of Main Carriageway with Rigid Pavement	41.44 Kms
2	Total length of Service Roads	15.20 Kms
3	Total length of Slip Roads	23.47 Kms
4	No of Toll Plazas	01 No
5	No of Bus Bays with Bus Shelters	28 Nos.
6	Number of Truck Lay Bays	02 Nos.
7	No of Rest Areas	Nil
8	No of Major Junctions	Nil
9	No of Minor Junctions	29 Nos.
10	No of Vehicular underpasses	09 Nos.
11	No of Light Vehicular underpasses	13 Nos.
12	No of Major Bridges	Nil
13	No of Minor Bridges	14 Nos.
14	No of Pipe Culverts	71 Nos.
15	No of Box / Slab Culverts	20 nos.
16	No of Road Over Bridges (ROBs)	03 Nos.

3.13.4. The map below illustrates the location of the project and the corridor it covers:



3.13.5. For DSBHL, physical site visit was carried out by my team on 19th March 2023. Refer below for pictures of the road stretch of the Project:





3.14. DBL Byrapura Challakere Highways Private Limited ("DBCHL")

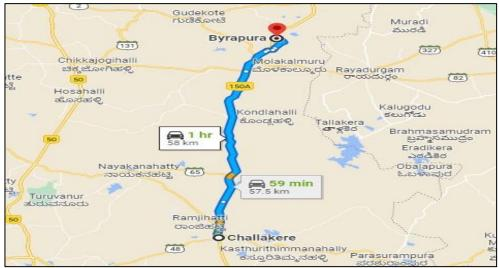
3.14.1. Summary of details of DBCHL are as follows:

Parameters	Details
Total Length	297.71 Lane Kms
Nos. of Lanes	4
NH / SH	NH 150 A
State Covered	Karnataka
Area (Start and End)	Byrapura - Challakere
Bid Project Cost	INR 841.70 Cr
Project Type	HAM Annuity
Concession Granted by	NHAI
PCOD Date	15-Dec-20
Nos. of Annuities	30
Construction Period	730 days from Appointment Date
Operational Period	15 years commencing from COD
Trust's stake	100% economic ownership

- 3.14.2. DBL Byrapura Challakere Highways Private Limited (DBCHL) was incorporated on April 11, 2018. DBCHL entered into a Concession Agreement dated May 09, 2018 with NHAI The DBCHL project was awarded to Dilip Buildcon Limited (DBL) by NHAI on June 01, 2018 for 15 years of Operation & Maintenance period along with Construction period of 2 Years from the Appointed Date i.e. 31st December 2018 of the DBCHL Project, on a Hybrid Annuity Model (HAM). The Project has successfully achieved its PCOD on 15th December 2020.
- 3.14.3. The corridor forms a part of the existing road from kilometres 308.550 to kilometres 358.500 (49.95 kilometres) on the Byrapura to Challakere section of National Highway No.150A:

`	, , , , , , , , , , , , , , , , , , , ,	0 ,
Sr. No.	Salient Features	As per Site
1	Total Length of Main Carriageway with Flexible Pavement (Considering both sides)	49.95 Km
2	Total length of Service Roads	14.01 Km
3	Total length of Slip Roads	9.97 Km
4	No of Toll Plazas	1 No
5	No of Bus Bays with Bus Shelters	34 Nos.
6	Number of Truck Lay Bays	4
7	No of Rest Areas	2
8	No of Major Junctions	0 Nos.
9	No of Minor Junctions	14 Nos.
10	No of Vehicular underpasses	0 Nos.
11	No of Light Vehicular underpasses	6 Nos.
12	No of Pedestrian underpasses	2 No.
13	No of Flyovers	4 No.
14	No of Major Bridges	0 Nos.
15	No of Minor Bridges	30 Nos.
16	No of Hume Pipe Culverts	32 Nos.
17	No of Box / Slab Culverts	44 Nos.

3.14.4. The map below illustrates the location of the project and the corridor it covers:



Source: Investment Manager

3.14.5. For DBCHL, physical site visit was carried out by my team on 19th March 2023. Refer below for pictures of the road stretch of the Project:





3.15. DBL Chandikhole Bhadrak Highways Private Limited ("DCBHL")

3.15.1. Summary of details of DCBHL are as follows:

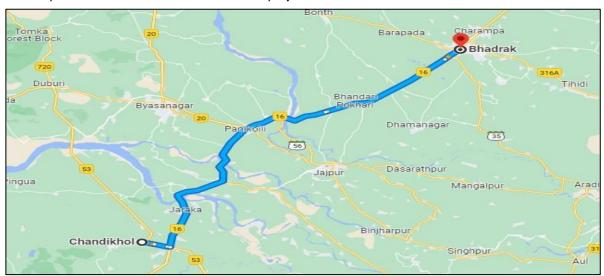
Parameters	Details
Total Length	710.98 Lane Kms
Nos. of Lanes	6
NH / SH	NH 16
State Covered	Odisha
Area (Start and End)	Chandikhole - Bhadrak
Bid Project Cost	INR 1,522 Cr
PPP Model	DBOT Annuity
Project Type	HAM
Concession Granted by	NHAI
PCOD Date	24-July-22
Nos. of Annuities	30
Construction Period	910 days from Appointment Date
Operational Period	15 years commencing from COD

Source: Investment Manager

- 3.15.2. DBL Chandikhole Bhadrak Highways Private Limited (DCBHL) was incorporated on 6th February 2018. DCBHL entered into a Concession Agreement dated 09th April 2018 with NHAI. The DCBHL project was awarded to Dilip Buildcon Limited (DBL) by NHAI on 12th December 2017 for 15 years of Operation & Maintenance period along with Construction period of 2.5 Years from the Appointed Date i.e. 16th December 2018 of the DCBHL Project, on a Hybrid Annuity Model (HAM). The Project has successfully achieved its PCOD on 24th November 2022.
- 3.15.3. As on the Valuation Date, the Trust holds only 49% of the equity stake in DCBHL due to regulatory restrictions on change in ownership under the Concession Agreement. Considering the current valuation of associates, being conducted at the enterprise value level, where the Trust has rights to acquire the balance equity stake at an agreed mechanism, I find it appropriate to not provide consider any discount for lack of control.
- 3.15.4. The corridor forms a part of the existing road from existing kilometre 62.000 to kilometre 136.500 (approximately 74.500 km) on the Chandikhole-Bhadrak section of National Highway No. 5 (New NH 16) (hereinafter called the "NH 5 (New NH 16)"in the state of Odisha.

Sr. No.	Salient Features	As per Site
1	Total Length of Main Carriageway 6 Lane with Flexible Pavement	74.50 Km
2	Total length of Service Roads	94.738 Km
3	Total length of Slip Roads	0 Km
4	No of Toll Plazas	1 No.
5	No of Bus Bays with Bus Shelters	18 Nos.
6	Number of Truck Lay Bays	0 Nos.
7	No of Rest Areas	1 Nos.
8	No of Major Junctions	0 Nos.
9	No of Minor Junctions	35 Nos.
10	No of Vehicular underpasses	17 Nos.
11	No of Light Vehicular underpasses	0 No.
12	No of Pedestrian underpasses	24 Nos.
13	No of Minor Bridges	45 Nos.
14	No of Hume Pipe Culverts	5 Nos.
15	No of Box / Slab Culverts	54 Nos.


3.15.5. The map below illustrates the location of the project and the corridor it covers:



Source: Investment Manager

3.15.6. For DCBHL, physical site visit was carried out by my team on 21st March 2023. Refer below for pictures of the road stretch of the Project:





3.16. BL Rewa Sidhi Highways Private Limited ("DRSHL")

3.16.1. Summary of details of DRSHL are as follows:

Parameters	Details
Total Length	83.78 Lane Kms
Nos. of Lanes	4
NH / SH	NH- 75E
State Covered	Madhya Pradesh
Area (Start and End)	Rewa – Sidhi
Bid Project Cost	INR 1,004.00 Cr
PPP Model	DBOT Annuity
Project Type	HAM
Concession Granted by	NHAI
PCOD Date	10-Nov-22
Nos. of Annuities	30
Construction Period	1460 days from Appointment Date
Operational Period	15 years commencing from COD

Source: Investment Manager

- 3.16.2. DBL Rewa Sidhi Highways Private Limited (DRSHL) was incorporated on April 11, 2018. DRSHL entered into a Concession Agreement dated May 11, 2018 with NHAI the DRSHL project was awarded to Dilip Buildcon Limited (DBL) by NHAI on 28th March, 2018 for 15 years of Operation & Maintenance period along with Construction period of 4 Years from the Appointed Date i.e. 14th December 2018 of the DRSHL Project, on a Hybrid Annuity Model (HAM). The Project has successfully achieved its PCOD on 10th November 2022.
- 3.16.3. As on the Valuation Date, the Trust holds only 49% of the equity stake in DRSHL due to regulatory restrictions on change in ownership under the Concession Agreement. Considering the current valuation of associates, being conducted at the enterprise value level, where the Trust has rights to acquire the balance equity stake at an agreed mechanism, I find it appropriate to not provide consider any discount for lack of control.
- 3.16.4. The corridor forms a part of the existing road from kilometre 33.200 to kilometre 55.400, Churhat Bypass including tunnel on the Rewa Sidhi section of National Highway No. 75E (New NH 39)

Sr. No.	Salient Features	As per Site
1	Total Length of the Project Highway	15.35 Km
2	Slip Roads/Service Roads	1.2 Km
3	Toll Plaza	0 Nos
4	Bus Bays / Bus Shelters	6 Nos .
5	Truck Lay Bays	0 Nos
6	Major Junction	0 Nos.
7	Minor Junctions	2 Nos .
8	Vehicle Underpass	1 Nos.
9	Major Bridges	1 No
10	Minor Bridges	2 Nos.
11	Box/Slab Culverts	5 Nos.
12	Pipe Culverts	14 Nos.

3.16.5. The map below illustrates the location of the project and the corridor it covers:



Source: Investment Manager

3.16.6. For DRSHL, physical site visit was carried out by my team on 19th March 2023. Refer below for pictures of the road stretch of the Project:





3.17. DBL Bangalore Nidagatta Highways Private Limited ("DBNHL")

3.17.1. Summary of details of DBNHL are as follows:

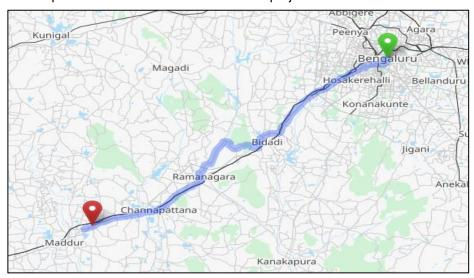
Parameters	Details
Total Length	616.44 Lane Kms
Nos. of Lanes	6
NH / SH	NH 275
State Covered	Karnataka
Area (Start and End)	Bangalore – Nidagatta
Bid Project Cost	INR 2,190 Cr
Project Type	HAM
Concession Granted by	NHAI
PCOD Date	12-Dec-22
Nos. of Annuities	30
Construction Period	910 days from Appointment Date
Operational Period	15 years commencing from COD

Source: Investment Manager

- 3.17.2. DBL Bangalore Nidagatta Highways Private Limited (DBNHL) was incorporated on April 11, 2018. DBNHL entered into a Concession Agreement dated April 20, 2018 with NHAI. The DBNHL project was awarded to Dilip Buildcon Limited (DBL) by NHAI on 18th December, 2017 for 15 years of Operation & Maintenance period along with Construction period of 2 Years from the Appointed Date i.e. 14th May 2019 of the DBNHL Project, on a Hybrid Annuity Model (HAM). The Project has successfully achieved its PCOD on 12th December 2022.
- 3.17.3. As on the Valuation Date, the Trust holds only 49% of the equity stake in DBNHL due to regulatory restrictions on change in ownership under the Concession Agreement. Considering the current valuation of associates, being conducted at the enterprise value level, where the Trust has rights to acquire the balance equity stake at an agreed mechanism, I find it appropriate to not provide consider any discount for lack of control.
- 3.17.4. The corridor forms a part of the existing road from kilometres 18.000 to kilometres 74.200(56.200 kilometres) on the Bangalore Nidagatta section of NH 275.

Sr. No.	Salient Features	As per Site
1	Total Length of Main Carriageway with Flexible Pavement (Considering both sides)	56.20 Kms
2	Total length of Service/Slip Roads	111.52 Kms
3	No of Toll Plazas	1 No
4	No of Bus Bays with Bus Shelters	27 Nos.
5	Number of Truck Lay Bays	0 Nos.
6	No of Rest Areas	1 No
7	No of Major Junctions	1 No
8	No of Minor Junctions	48 Nos.
9	No of Vehicular underpasses	14 Nos.
10	No of Light Vehicular underpasses	7 Nos.
11	No of Major Bridges	4 Nos.
12	No of Minor Bridges	17 Nos.
13	No of Pipe Culverts	33 Nos.
14	No of Box / Slab Culverts	43 nos.

3.17.5. The map below illustrates the location of the project and the corridor it covers:



3.17.6. For DBNHL, physical site visit was carried out by my team on 18th March 2023. Refer below for pictures of the road stretch of the Project:





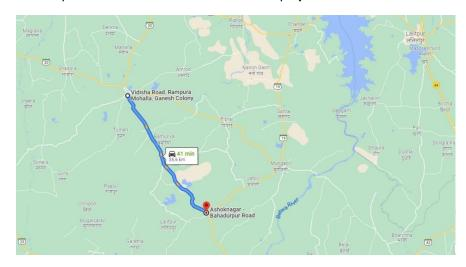
3.18. DBL Ashoknagar - Vidisha Tollways Limited ("DAVTL")

3.18.1. Summary of details of DAVTL are as follows:

Parameters	Details
Total Length	107.04 Lane Kms
Nos. of Lanes	2
NH / SH	NA (Major District Road)
State Covered	Madhya Pradesh
Area (Start and End)	Ashoknagar - Vidisha
Project Cost	INR 89 Cr
PPP Model	DBFOT
Project Type	Toll + Annuity
Concession Granted by	MPRDC
COD Date	26 July 2014
Nos. of Annuities	26
Annuity Amount	INR 50.4 Mn
Concession Period (CP)	15 years from Appointed Date i.e. 09th November 2013
Trust's stake	100% economic ownership

Source: Investment Manager

3.18.2. The map below illustrates the location of the project and the corridor it covers:



3.18.3. The corridor forms a part of the existing road from bypass junction of Ashoknagar (kilometer 0/10) to Bangla Chauraha (kilometer 35.68) (approximately 35.68 kilometer), on the section of major district road in Madhya Pradesh.

Sr. No.	Salient Features	As per Site
1	Total Length	35.57 Km
2	Total Length of 2 Lane (Flexible)	33.77 Km
3	Total Length of 4 Lane (Flexible)	1.80 Km
4	Toll Plaza	1 No.
5	Bus Shelters	16 Nos.
6	Truck Lay Bays (Both sides)	2 Nos.
7	Major Junction	2 Nos.
8	Minor Junctions	9 Nos.
9	ROB	Nil
10	Major Bridges	1 No.
11	Minor Bridges	10 Nos.
12	Pipe Culverts	15 Nos.

- 13 Slab/Box Culverts
- 3.18.4. DBL was the original bidder for the Project SPVs, and was also responsible as the EPC contractor for the construction and development of each of the Projects. Pursuant to a term sheet dated 24th August 2017, master agreement dated 18th December 2017 and share acquisition agreements dated 26th March 2018, the Shrem group has acquired shareholding in the Project SPVs.
- 3.18.5. The O&M Contract for this project is signed between SPV, Project Manager and Dilip Buildcon Limited whereby DBL will be responsible for discharging all the O&M functions (routine operation and maintenance as well as major maintenance and repairs) required to be discharged under the Concession Agreement.
- 3.18.6. For DAVTL, physical site visit was carried out by my team on 18th March 2023. Refer below for pictures of the road stretch of the Project:





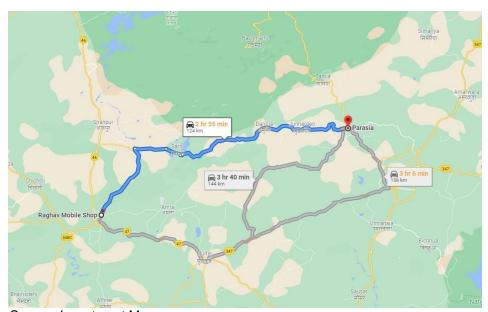
3.19. DBL Betul - Sarni Tollways Limited ("DBSTL")

3.19.1. Summary of details of DBSTL are as follows:

Parameters	Details
Total Length	373.30 Lane Kms
Nos. of Lanes	2
NH / SH	SH 43
State Covered	Madhya Pradesh
Area (Start and End)	Betul - Sarni
Project Cost	INR 324 Cr
PPP Model	DBFOT
Project Type	Toll + Annuity
Concession Granted by	MPRDC
COD Date	12 May 2015
Nos. of Annuities	26
Annuity Amount	INR 154.8 Mn
Concession Period (CP)	15 years from Appointed Date i.e. 07th April 2014
Trust's stake	100% economic ownership

Source: Investment Manager

3.19.2. The map below illustrates the location of the project and the corridor it covers:



Source: Investment Manager

3.19.3. The corridor forms a part of the existing road from kilometer 0.00 (Kamani Gate Betul) to kilometer 124.10 (approximately 124.10 kilometer) on the section of SH 43.

Sr. No.	Salient Features	As per Site
1	Two lane length with earthen shoulder	86.656 Km
2	Two lane with paved shoulder	27.51 Km
3	Four Lane	5.25 Km
4	Two lane Rigid Pavement	4.684 Km
5	Bypasses	Nil
6	Junctions	15 Nos.
7	Toll Plaza	2 Nos.
8	Bus Bays	22 Nos.

9	Truck Lay bye	2 Nos.
10	ROB	Nil
11	Major Bridges	9 Nos.
12	Minor Bridges	36 Nos.
13	Pipe Culverts	245 Nos.
14	Slab/Box Culverts	36 Nos.

- 3.19.4. DBL was the original bidder for the Project SPVs, and was also responsible as the EPC contractor for the construction and development of each of the Projects. Pursuant to a term sheet dated 24th August 2017, master agreement dated 18th December 2017 and share acquisition agreements dated 26th March 2018, the Shrem group has acquired shareholding in the Project SPVs.
- 3.19.5. The O&M Contract for this project is signed between SPV, Project Manager and Dilip Buildcon Limited whereby DBL will be responsible for discharging all the O&M functions (routine operation and maintenance as well as major maintenance and repairs) required to be discharged under the Concession Agreement.
- 3.19.6. For DSBTL, physical site visit was carried out by my team on 19th March 2023. Refer below for pictures of the road stretch of the Project:





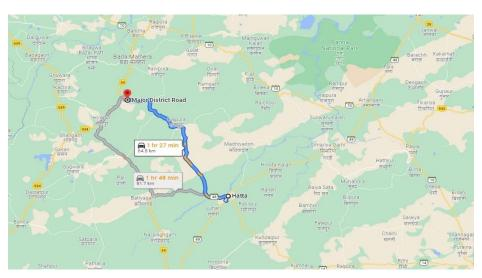
3.20. DBL Hata - Dargawon Tollways Limited ("DHDTL")

3.20.1. Summary of details of DHDTL are as follows:

Parameters	Details
Total Length	193.20 Lane Kms
Nos. of Lanes	2
NH / SH	SH 48
State Covered	Madhya Pradesh
Area (Start and End)	Hata - Dargawon
Project Cost	INR 101 Cr
PPP Model	DBFOT
Project Type	Toll + Annuity
Concession Granted by	MPRDC
COD Date	06 March 2017
Nos. of Annuities	26
Annuity Amount	INR 70.2 Mn
Concession Period (CP)	15 years from Appointed Date i.e. 10th April 2016
Trust's stake	100% economic ownership

Source: Investment Manager

3.20.2. The map below illustrates the location of the project and the corridor it covers:




Source: Investment Manager

3.20.3. The corridor forms a part of the existing road from kilometer 0.00 (Damoh naka in Ilatta town) to kilometer 64.40 (at Dargawan Tiraha) (approximately 64.40 kilometer), section of the SH 48.

Sr. No.	Salient Features	As per Site
1	Total Length of 2 Lane (Flexible)	64.40 Kms.
2	Toll Plaza	1 No.
3	Bus Bays / Bus Shelters	14 Nos.
4	Truck Lay Bays	Nil
5	Major Junction	3 Nos.
6	Minor Junctions	11 Nos.
7	ROB	Nil
8	Major Bridges	02Nos.
9	Minor Bridges	15 Nos.
10	Pipe Culverts	74 Nos.
11	Slab/Box Culverts	20 Nos.

- 3.20.4. DBL was the original bidder for the Project SPVs, and was also responsible as the EPC contractor for the construction and development of each of the Projects. Pursuant to a term sheet dated 24th August 2017, master agreement dated 18th December 2017 and share acquisition agreements dated 26th March 2018, the Shrem group has acquired shareholding in the Project SPVs.
- 3.20.5. The O&M Contract for this project is signed between SPV, Project Manager and Dilip Buildcon Limited whereby DBL will be responsible for discharging all the O&M functions (routine operation and maintenance as well as major maintenance and repairs) required to be discharged under the Concession Agreement.
- 3.20.6. For DHDTL, physical site visit was carried out by my team on 20th March 2023. Refer below for pictures of the road stretch of the Project:





3.21. DBL Silwani - Sultanganj Tollways Limited ("DSSTL")

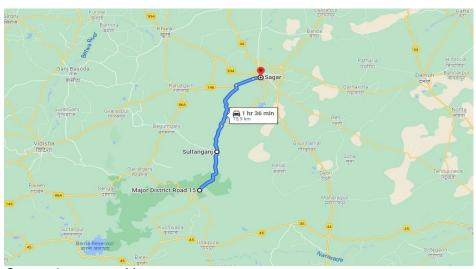
3.21.1. Summary of details of DSSTL are as follows:

Parameters	Details
Total Length	228 Lane Kms
Nos. of Lanes	2
NH / SH	SH 15
State Covered	Madhya Pradesh
Area (Start and End)	Silwani - Sultanganj
Project Cost	INR 134 Cr
PPP Model	DBFOT

Project Type	Toll + Annuity
Concession Granted by	MPRDC
COD Date	25 March 2013
Nos. of Annuities	26
Annuity Amount	INR 94.9 Mn
Concession Period (CP)	15 years from Appointed Date i.e. 27th February 2012
Trust's stake	100% economic ownership

Source: Investment Manager

3.21.2. The map below illustrates the location of the project and the corridor it covers:



Source: Investment Manager

3.21.3. The corridor forms a part of the existing road from kilometer 0.00 to kilometer 75.995 (approximately 76.00 kilometer) on the Silwani – Sultanganj – Jaisinghnagar - Sagar Road section of SH 15.

Sr. No.	Salient Features	As per Site
1	Total Length (Flexible)	75.995 Km
2	Two lanes with Paved Shoulder	3.700 Kms
3	Two lanes with Granular Shoulder	72.295 Kms
4	Reconstruction	75.995 Km
5	Realignment/Bypass	Nil
6	Toll Plaza	02 Nos.
7	Bus Bays / Bus Shelters	6 Nos.
8	Truck Lay Bays	Nil
9	Major Junction	3 Nos.
10	Minor Junctions	15 Nos.
11	ROB	Nil
12	Level Crossing	Nil
13	Major Bridges	01 No
14	Minor Bridges	17 Nos.
15	Box/ Slab Culverts	11 Nos.
16	Pipe Culverts	134 Nos.

3.21.4. DBL was the original bidder for the Project SPVs, and was also responsible as the EPC contractor for the construction and development of each of the Projects. Pursuant to a term sheet dated 24th August 2017, master agreement dated 18th December 2017 and share acquisition

- agreements dated 26th March 2018, the Shrem group has acquired shareholding in the Project SPVs.
- 3.21.5. The O&M Contract for this project is signed between SPV, Project Manager and Dilip Buildcon Limited whereby DBL will be responsible for discharging all the O&M functions (routine operation and maintenance as well as major maintenance and repairs) required to be discharged under the Concession Agreement.
- 3.21.6. For DSSTL, physical site visit was carried out by my team on 21st April 2023. Refer below for pictures of the road stretch of the Project:





3.22. DBL Sitamau- Suwasara Tollways Limited ("Sitamau")

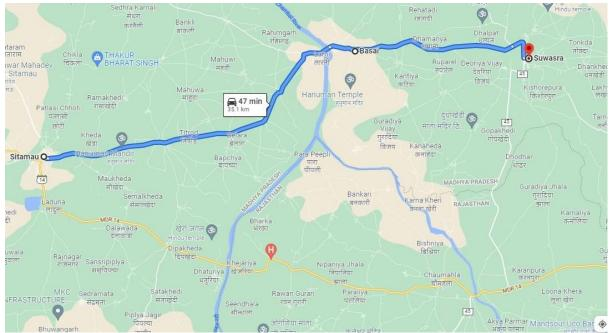
3.22.1. Summary of details of Sitamau are as follows:

Parameters	Details
Total Length	104.91 Lane Kms
Nos. of Lanes	2
NH / SH	NA (Major District Road)
State Covered	Madhya Pradesh
Area (Start and End)	Sitamau- Suwasara
Project Cost	INR 65 Cr
PPP Model	DBFOT
Project Type	Toll + Annuity

Concession Granted by	MPRDC
COD Date	28 March 2013
Nos. of Annuities	26
Annuity Amount	INR 36.9 Mn
Concession Period (CP)	15 years from Appointed Date i.e. 19th March 2012
Trust's stake	100% economic ownership
•	

Source: Investment Manager

3.22.2. The map below illustrates the location of the project and the corridor it covers:



Source: Investment Manager

3.22.3. The corridor forms a part of the existing road from kilometer 0/00 to kilometer 34/000 (approximately 34.97 kilometer) on the Sitamau – Basai - Suwasara section of major district road in Madhya Pradesh.

Sr. No.	Salient Features	As per Site
1	Total project length	34.959 Km
2	Four lane divided carriageway	0.550 Km
3	Two lane with paved shoulder	2.559 Km
4	Bypass realignment	0.200 Km
5	Intermediate lane with granular shoulder	31.650 Km
6	Rigid pavement-two lane with paved shoulder	2.109 Km
7	Flexible pavement	32.850 Km
8	Toll plaza	1 No.
9	Bus bays / Bus shelters	24 Nos.
10	Truck lay bays	
11	Major junction	1 No.
12	Minor Junctions	11 no.
13	Major Bridges	2 No.
14	Minor Bridges	7 No.
15	Pipe Culverts	25 Nos.
16	Slab/Box Culverts	5 Nos.

- 3.22.4. DBL was the original bidder for the Project SPVs, and was also responsible as the EPC contractor for the construction and development of each of the Projects. Pursuant to a term sheet dated 24th August 2017, master agreement dated 18th December 2017 and share acquisition agreements dated 26th March 2018, the Shrem group has acquired shareholding in the Project SPVs.
- 3.22.5. The O&M Contract for this project is signed between SPV, Project Manager and Dilip Buildcon Limited whereby DBL will be responsible for discharging all the O&M functions (routine operation and maintenance as well as major maintenance and repairs) required to be discharged under the Concession Agreement.
- 3.22.6. For Sitamau, physical site visit was carried out by my team on 21st April 2023. Refer below for pictures of the road stretch of the Project:





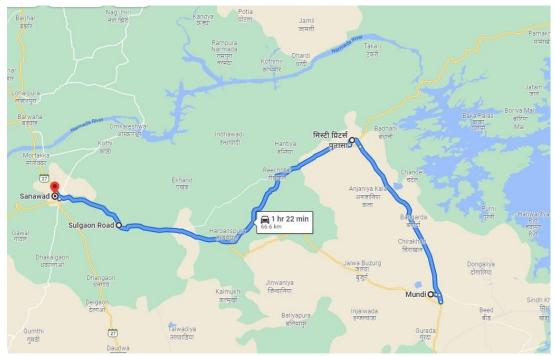
3.23. DBL Mundi - Sanawad Tollways Limited ("DMSTL")

3.23.1. Summary of details of DMSTL are as follows:

Parameters	Details
Total Length	202.89 Lane Kms
Nos. of Lanes	2
NH / SH	NA (Major District Road)
State Covered	Madhya Pradesh
Area (Start and End)	Mundi - Sanawad
Project Cost	INR 141 Cr
PPP Model	DBFOT
Project Type	Toll + Annuity
Concession Granted by	MPRDC
COD Date	15 May 2013
Nos. of Annuities	26
Annuity Amount	INR 82.8 Mn
Concession Period (CP)	15 years from Appointed Date i.e. 31st August 2012
Trust's stake	100% economic ownership

Source: Investment Manager

3.23.2. The map below illustrates the location of the project and the corridor it covers:



Source: Investment Manager

3.23.3. The corridor forms a part of the existing road from kilometer 0.00 (at Mundi) to kilometer 64.400 (at Sanawad town) (approximately 67.63 kilometer) on the Mundi – Punasa – Sulgaon - Sanawad section of the major district road in Madhya Pradesh.

Sr. No.	Salient Features	As per Site
1	Total Project Length	67.633 Km
2	Total Length of 2 Lane (Flexible)	65.397 Km
3	Total Length of 4 Lane (Flexible)	2.236 Km
4	Rigid Pavement	1.09 Km
5	Bypass/ Realignment	2.920Km./1.35 Km
6	Toll Plaza	1 No.

7	Bus Bays / Bus Shelters	56 nos.
8	Truck Lay Bays	Nil
9	Major Junction	1 No.
10	Minor Junctions	20 Nos.
11	ROB	Nil
12	Major Bridges	1 No.
13	Minor Bridges	24 Nos.
14	Pipe Culverts	88 Nos
15	Slab/Box Culverts	16 Nos

- 3.23.4. DBL was the original bidder for the Project SPVs, and was also responsible as the EPC contractor for the construction and development of each of the Projects. Pursuant to a term sheet dated 24th August 2017, master agreement dated 18th December 2017 and share acquisition agreements dated 26th March 2018, the Shrem group has acquired shareholding in the Project SPVs.
- 3.23.5. The O&M Contract for this project is signed between SPV, Project Manager and Dilip Buildcon Limited whereby DBL will be responsible for discharging all the O&M functions (routine operation and maintenance as well as major maintenance and repairs) required to be discharged under the Concession Agreement.
- 3.23.6. For DMSTL, physical site visit was carried out by my team on 21st April 2023. Refer below for pictures of the road stretch of the Project:





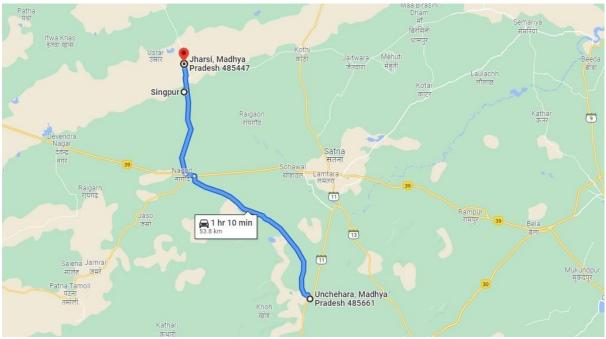
3.24. DBL Uchera - Nagod Tollways Limited ("DUNTL")

3.24.1. Summary of details of DUNTL are as follows:

Parameters	Details
Total Length	166.80 Lane Kms
Nos. of Lanes	2
NH / SH	SH 56
State Covered	Madhya Pradesh
Area (Start and End)	Uchera - Nagod
Project Cost	INR 116 Cr
PPP Model	DBFOT
Project Type	Toll + Annuity
Concession Granted by	MPRDC
Appointed Date	15 May 2014
Nos. of Annuities	26
Annuity Amount	INR 84.6 Mn
Concession Period (CP)	15 years from Appointed Date i.e. 20th November 2012
Trust's stake	100% economic ownership

Source: Investment Manager

3.24.2. The map below illustrates the location of the project and the corridor it covers:



Source: Investment Manager

3.24.3. The corridor forms a part of the existing road from kilometer 32.00 (near Nagod NH 75) to kilometer 87.00 (near Uttar Pradesh Border) including 1.70 kilometer Nagod bypass (approximately 55.60 kilometer) on the section of SH 56.

Sr. No.	Salient Features	As per Site
1	Length of 2-Lane without paved shoulder	50.100 Km
2	Length of 2-Lane with paved shoulder	2.600 Km
3	Length of 4-Lane road	1.2 Km
4	Length of Nagod Bypass	1.700 Km
5	Toll Plaza	1 No.
6	Bus Bays / Bus Shelters	7 Nos.

7	Truck Lay Bays	1 No.
8	Major Junction	4 Nos.
9	Minor Junctions	9 Nos.
10	Major Bridges	2 Nos.
11	Minor Bridges	10 Nos.
12	Box/Slab Culverts	30 Nos.
13	Pipe Culverts	92 Nos.

- 3.24.4. DBL was the original bidder for the Project SPVs, and was also responsible as the EPC contractor for the construction and development of each of the Projects. Pursuant to a term sheet dated 24th August 2017, master agreement dated 18th December 2017 and share acquisition agreements dated 26th March 2018, the Shrem group has acquired shareholding in the Project SPVs.
- 3.24.5. The O&M Contract for this project is signed between SPV, Project Manager and Dilip Buildcon Limited whereby DBL will be responsible for discharging all the O&M functions (routine operation and maintenance as well as major maintenance and repairs) required to be discharged under the Concession Agreement.
- 3.24.6. For DUNTL, physical site visit was carried out by my team on 19th March 2023. Refer below for pictures of the road stretch of the Project:





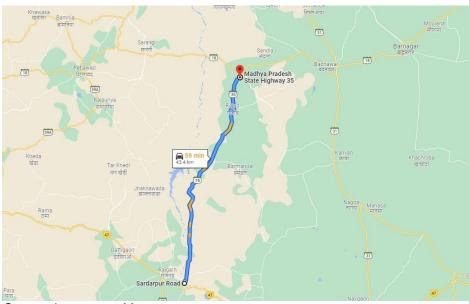
3.25. DBL Sardarpur Badnawar Tollways Limited ("DSBTL")

3.25.1. Summary of details of DSBTL are as follows:

Parameters	Details
Total Length	129 Lane Kms
Nos. of Lanes	2
NH / SH	SH 34
State Covered	Madhya Pradesh
Area (Start and End)	Sardarpur - Badnawar
Project Cost	INR 97 Cr
PPP Model	DBFOT
Project Type	Toll + Annuity
Concession Granted by	MPRDC
COD Date	09 June 2012
Nos. of Annuities	26
Annuity Amount	INR 47.1 Mn
Concession Period (CP)	15 years from Appointed Date i.e. 16 th December 2011
Trust's stake	100% economic ownership

Source: Investment Manager

3.25.2. The map below illustrates the location of the project and the corridor it covers:



Source: Investment Manager

3.25.3. The corridor forms a part of the existing road from kilometer 0/00 to kilometer 43/300 (approximately 43.00 kilometer) on the Sardarpur - Badnawar Road section of SH 34.

Sr. No.	Salient Features	As per Site
1	Total Length of 2 Lane (Flexible)	42.976 Km
2	Widening	Nil
3	Reconstruction	42.976 Km
4	Realignment/Bypass	Nil
5	Toll Plaza	Km8+600
6	Bus Bays / Bus Shelters	16 Nos.
7	Truck Lay Bays	01 No.
8	Rest Areas	Nil
9	Major Junction	02 Nos.
10	Minor Junctions	12 Nos.

11	ROB/RUB	01 No.
12	Under Passes(VUP/PUP/FO)	Nil
13	Total Major Bridges	-
14	Total Minor Bridges	17 Nos.
15	Total Pipe Culverts	22 Nos.
16	Total Slab Culverts	24 Nos.

- 3.25.4. DBL was the original bidder for the Project SPVs, and was also responsible as the EPC contractor for the construction and development of each of the Projects. Pursuant to a term sheet dated 24th August 2017, master agreement dated 18th December 2017 and share acquisition agreements dated 26th March 2018, the Shrem group has acquired shareholding in the Project SPVs.
- 3.25.5. The O&M Contract for this project is signed between SPV, Project Manager and Dilip Buildcon Limited whereby DBL will be responsible for discharging all the O&M functions (routine operation and maintenance as well as major maintenance and repairs) required to be discharged under the Concession Agreement.
- 3.25.6. For DSBTL, physical site visit was carried out by my team on 21st April 2023. Refer below for pictures of the road stretch of the Project:





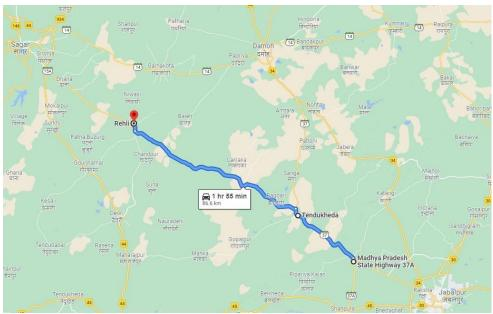
3.26. DBL Patan Rehli Tollways Limited ("DPRTL")

3.26.1. Summary of details of DPRTL are as follows:

Parameters	Details
Total Length	259.80 Lane Kms
Nos. of Lanes	2
NH / SH	SH 15
State Covered	Madhya Pradesh
Area (Start and End)	Patan - Rehli
Project Cost	INR 262 Cr
PPP Model	DBFOT
Project Type	Toll + Annuity
Concession Granted by	MPRDC
COD Date	31 March 2017
Nos. of Annuities	26
Annuity Amount	INR 176.4 Mn
Concession Period (CP)	15 years from Appointed Date i.e. 10 th April 2016
Trust's stake	100% economic ownership

Source: Investment Manager

3.26.2. The map below illustrates the location of the project and the corridor it covers:



Source: Investment Manager

3.26.3. The corridor forms a part of the existing road from kilometer 31/10 of SH 15 Rehli – Gorjhamar - Patan Chok and cross the junction of kilometer 113/00 of Rehli Gourjhamar SH 15 including bypass of Rehli which is about 4.4 kilometer and terminated at kilometer 38/10 (approximately 86.60 kilometer) on the section of SH 15.

Sr. No.	Salient Features	As per Site
1	Total Length of Stretch	86.600 Kms
1a	Built-up Location (4-Lane)	2.200 Kms
1b	Built-up Location (2-Lane with Paved Shoulder)	4.600 Kms
1c	Forest Area (Single Lane)	21.400 Kms
1d	Two Lane with Granular Shoulder including Bypass	58.400 Kms
2	Toll Plaza	02 Nos.
3	Bus Bays / Bus Shelters	16 Nos.

4	Truck Lay Bays	Nil
5	Major Junction	06 Nos.
6	Minor Junctions	14 Nos.
7	ROB	Nil
8	Major Bridges	05 Nos.
9	Minor Bridges	19 Nos.
10	Box/Slab Culverts	20 Nos.
11	Pipe Culverts	86 Nos.
12	CUP	4 Nos.

- 3.26.4. DBL was the original bidder for the Project SPVs, and was also responsible as the EPC contractor for the construction and development of each of the Projects. Pursuant to a term sheet dated 24th August 2017, master agreement dated 18th December 2017 and share acquisition agreements dated 26th March 2018, the Shrem group has acquired shareholding in the Project SPVs.
- 3.26.5. The O&M Contract for this project is signed between SPV, Project Manager and Dilip Buildcon Limited whereby DBL will be responsible for discharging all the O&M functions (routine operation and maintenance as well as major maintenance and repairs) required to be discharged under the Concession Agreement.
- 3.26.6. For DPRTL, physical site visit was carried out by my team on 21st April 2022. Refer below for pictures of the road stretch of the Project:





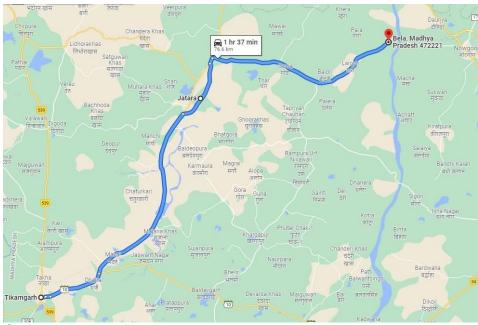
3.27. DBL Tikamgarh - Nowgaon Tollways Limited ("DTNTL")

3.27.1. Summary of details of DTNTL are as follows:

Parameters	Details
Total Length	229.20 Lane Kms
Nos. of Lanes	2
NH / SH	SH -10 and NH -76
State Covered	Madhya Pradesh
Area (Start and End)	Tikamgarh - Nowgaon
Project Cost	INR 130 Cr
PPP Model	DBFOT
Project Type	Toll + Annuity
Concession Granted by	MPRDC
COD Date	26 May 2015
Nos. of Annuities	26
Annuity Amount	INR 89.1 Mn
Concession Period (CP)	15 years from Appointed Date i.e. 8 th August 2014
Trust's stake	100% economic ownership

Source: Investment Manager

3.27.2. The map below illustrates the location of the project and the corridor it covers:



Source: Investment Manager

3.27.3. The corridor forms a part of the existing road from Y-junction in kilometer 10/8 at Tikamgarh-Malehra road (SH 10) to kilometer 107 of Jhansi-Nowgaon (NH 76) (approximately 76.40 kilometer), the section of major district road in Madhya Pradesh.

Sr. No.	Salient Features	As per Site
1	Total Length	77.515 km
2	Length of 2-Lane with earthen shoulder	64.115 km
3	Length of 2-Lane with paved shoulder	10.000 Km
4	Length of 4-Lane road	3.400 Km

5	Length of Jatara Bypass	8.400 Km
6	Toll Plaza	2 Nos.
7	Bus Shelters	8 No
8	Truck Lay Bays	Nil
9	Major Junction	6 Nos.
10	Minor Junctions	14 Nos.
11	Major Bridges	3 Nos.
12	Minor Bridges	12 Nos.
13	Box/Slab Culverts	36 Nos.
14	Pipe Culverts	60 Nos.

- 3.27.4. DBL was the original bidder for the Project SPVs, and was also responsible as the EPC contractor for the construction and development of each of the Projects. Pursuant to a term sheet dated 24th August 2017, master agreement dated 18th December 2017 and share acquisition agreements dated 26th March 2018, the Shrem group has acquired shareholding in the Project SPVs.
- 3.27.5. The O&M Contract for this project is signed between SPV, Project Manager and Dilip Buildcon Limited whereby DBL will be responsible for discharging all the O&M functions (routine operation and maintenance as well as major maintenance and repairs) required to be discharged under the Concession Agreement.
- 3.27.6. For DTNTL, physical site visit was carried out by my team on 19th March 2023. Refer below for pictures of the road stretch of the Project:





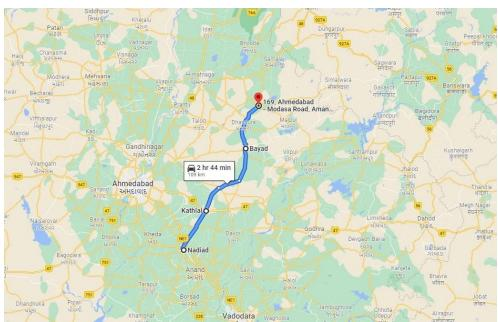
3.28. DBL Nadiad Modasa Tollways Limited ("DNMTL")

3.28.1. Summary of details of DNMTL are as follows:

Parameters	Details
Total Length	325.20 Lane Kms
Nos. of Lanes	2
NH / SH	SH 59
State Covered	Gujarat
Area (Start and End)	Nadiad - Modasa
Project Cost	INR 207 Cr
PPP Model	DBFOT
Project Type	Annuity
Concession Granted by	GSRDC
COD Date	31 December 2013
Nos. of Annuities	24
Annuity Amount	INR 174.6 Mn
Concession Period (CP)	14 years from Appointed date i.e. 03 rd July 2012
Trust's stake	100% economic ownership

Source: Investment Manager

3.28.2. The map below illustrates the location of the project and the corridor it covers:



Source: Investment Manager

3.28.3. The corridor forms a part of section Nadiad – Madhudha – Kathial – Kapadwanj – Bayad - Modasa from kilometer 0.60 to kilometer 109.00 on SH 59.

Sr. No.	Salient Features	As per Site
1	Total Length of 2 Lane Road	101.030 Kms
2	Total Length of 4 Lane Road	7.370 Kms.
3	Length of Project Highway in Widening	Nil
4	Length of Realignment/Bypass	4.400 Kms.
5	Number of Toll Plazas	1 No.
6	Number of Bus Shelters	36 Nos.
7	Number of Truck Lay Bays	0 Nos.
8	Number of Major Junction	9 Nos.

9	Number of Minor Junctions	58 Nos.	
10	Number of ROB structures	Nil	
11	Number of Bypasses	1 No.	
12	Number of Major Bridges (Retain & Repair)	7 Nos.	
13	Number of Minor Bridges	14 Nos.	
14	Number of Box/Slab Culverts	32 Nos.	
15	Number of Pipe Culverts	72 Nos.	

- 3.28.4. DBL was the original bidder for the Project SPVs, and was also responsible as the EPC contractor for the construction and development of each of the Projects. Pursuant to a term sheet dated 24th August 2017, master agreement dated 18th December 2017 and share acquisition agreements dated 26th March 2018, the Shrem group has acquired shareholding in the Project SPVs.
- 3.28.5. The O&M Contract for this project is signed between SPV, Project Manager and Dilip Buildcon Limited whereby DBL will be responsible for discharging all the O&M functions (routine operation and maintenance as well as major maintenance and repairs) required to be discharged under the Concession Agreement.
- 3.28.6. For DNMTL, physical site visit was carried out by my team on 19th March 2023. Refer below for pictures of the road stretch of the Project:





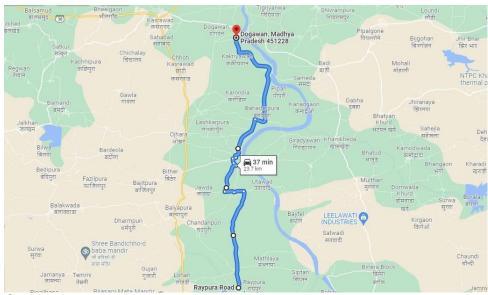
3.29. DBL Bankhlafata - Dogawa Tollways Limited ("DBDTL")

3.29.1. Summary of details of DBDTL are as follows:

Parameters	Details
Total Length	196.20 Lane Kms
Nos. of Lanes	2
NH / SH	NA (Major District Road)
State Covered	Madhya Pradesh
Area (Start and End)	Bankhlafata - Dogawa
Project Cost	INR 118 Cr
PPP Model	DBFOT
Project Type	Annuity
Concession Granted by	MPRDC
COD Date	31 March 2014
Nos. of Annuities	26
Annuity Amount	INR 99 Mn
Concession Period (CP)	15 years from Appointed Date i.e. 14th August 2013
Trust's stake	100% economic ownership

Source: Investment Manager

3.29.2. The map below illustrates the location of the project and the corridor it covers:



Source: Investment Manager

3.29.3. The corridor forms a part of the existing three major district roads under package - I comprising (i) Bankhalafata – Dogawa – via – Borawa - Savardevala (23.67 kilometer); (ii) Punasa – Mundi -Singhaji (thermal power plant) and Singhaji bridge approach road (13.30 kilometer); and (iii) Beed – Mundi – Devala – Khutala – Attoot - NVDA (28.43 kilometer) (total length of 65.40 kilometer).

Sr. No.	Salient Features	As per Site
1	Total Length of Project	65.4 Kms.
2	Total Length of 2 Lane(Flexible)	60.708 Kms
3	Total Length of 2 Lane (Rigid)	4.69 Kms.
4	Toll Plaza	Nil
5	Bus Bays / Bus Shelters	48 Nos.

6	Truck Lay Bays	Nil
7	Major Junction	7 Nos.
8	Minor Junctions	25 Nos.
9	ROB	Nil
10	Major Bridges	3 Nos.
11	Minor Bridges	13 Nos.
12	Pipe Culverts	96 Nos.
13	Slab/Box Culverts	12 Nos.

- 3.29.4. DBL was the original bidder for the Project SPVs, and was also responsible as the EPC contractor for the construction and development of each of the Projects. Pursuant to a term sheet dated 24th August 2017, master agreement dated 18th December 2017 and share acquisition agreements dated 26th March 2018, the Shrem group has acquired shareholding in the Project SPVs.
- 3.29.5. The O&M Contract for this project is signed between SPV, Project Manager and Dilip Buildcon Limited whereby DBL will be responsible for discharging all the O&M functions (routine operation and maintenance as well as major maintenance and repairs) required to be discharged under the Concession Agreement.
- 3.29.6. For DBDTL, physical site visit was carried out by my team on 20th March 2023. Refer below for pictures of the road stretch of the Project:





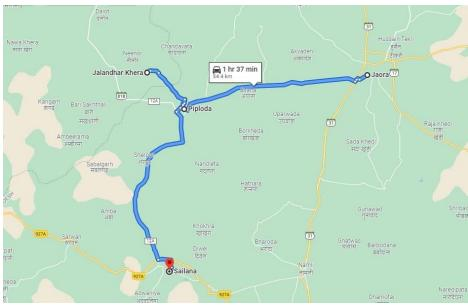
3.30. DBL Jaora - Sailana Tollways Limited ("DJSTL")

3.30.1. Summary of details of DJSTL are as follows:

Parameters	Details
Total Length	263.31 Lane Kms
Nos. of Lanes	2
NH / SH	SH 31 and SH 27
State Covered	Madhya Pradesh
Area (Start and End)	Jaora - Sailana
Project Cost	INR 136 Cr
PPP Model	DBFOT
Project Type	Annuity
Concession Granted by	MPRDC
COD Date	09 May 2014
Nos. of Annuities	26
Annuity Amount	INR 120.6 Mn
Concession Period (CP)	15 years from Appointed Date i.e. 29th June 2013
Trust's stake	100% economic ownership

Source: Investment Manager

3.30.2. The map below illustrates the location of the project and the corridor it covers:



Source: Investment Manager

3.30.3. The corridor forms a part of the existing four major district roads under package - IV comprising (i) Jaora - Piplodha - Jalandharkheda and Piploda - Sailana (42.27 kilometer); (ii) Raipururiya - Petlabad - Bamniya (18.18 kilometer); (iii) Jawad - Khoh (21.07 kilometer); and (iv) Soyat - Pidawa (6.25 kilometer) (total length of 87.77 kilometer).

Sr. No.	Salient Features	As per Site
	Jaora-Piplodha-Jalandharkheda and Piploda-Sailana - SH-31	
1	Total Project Length	42.235 kms.
2	Rigid Pavement	2.622 Kms
3	Bypass/ Realignment	0.00 Kms / 0.770 Kms
4	Toll Plaza	-
5	Bus Bays / Bus Shelters	36

6	Truck Lay Bays	_
7	Major Junction	2
8	Minor Junctions	14
9	ROB	
10	Major Bridges	_
11	Minor Bridges	4
11	Pipe Culverts	35
12	Slab/Box Culverts	17
	Total Culverts	52
	Raipururiya-Petlabad-Bamniya	
1	Total Project Length	18.400 kms
2	Rigid Pavement	-
3	Bypass/ Realignment	-
4	Toll Plaza	-
5	Bus Bays / Bus Shelters	18
6	Truck Lay Bays	-
7	Major Junction	1
8	Minor Junctions	10
9	ROB	-
10	Major Bridges	-
11	Minor Bridges	3
	Pipe Culverts	33
12	Slab/Box Culverts	9
	Total Culverts	42
	Neemuch - Jawad - Khoh - Nayagaon	
1	Total Project Length	21.030 kms
2	Rigid Pavement	-
3	Bypass/ Realignment	-
4	Toll Plaza	-
5	Bus Bays / Bus Shelters	10
6	Truck Lay Bays	-
7	Major Junction	2
8	Minor Junctions	11
9	ROB	-
10	Major Bridges	-
11	Minor Bridges	3
40	Pipe Culverts	12
12	Slab/Box Culverts Total Culverts	7 19
	Soyat - Pidawa - SH-27	13
1	Total Project Length	6.300 Kms
2	Rigid Pavement	-
3	Bypass/ Realignment	-
4	Toll Plaza	-
5	Bus Bays / Bus Shelters	1
6	Truck Lay Bays	-
7	Major Junction	-
8	Minor Junctions	1
9	ROB	_
10	Major Bridges	
11	Minor Bridges	
11	Pipe Culverts	9
12	Slab/Box Culverts	0
	Total Culverts	9
Course	Investment Manager	

- 3.30.4. DBL was the original bidder for the Project SPVs, and was also responsible as the EPC contractor for the construction and development of each of the Projects. Pursuant to a term sheet dated 24th August 2017, master agreement dated 18th December 2017 and share acquisition agreements dated 26th March 2018, the Shrem group has acquired shareholding in the Project SPVs.
- 3.30.5. The O&M Contract for this project is signed between SPV, Project Manager and Dilip Buildcon Limited whereby DBL will be responsible for discharging all the O&M functions (routine operation and maintenance as well as major maintenance and repairs) required to be discharged under the Concession Agreement.
- 3.30.6. For DJSTL, physical site visit was carried out by my team on 21st March 2023. Refer below for pictures of the road stretch of the Project:

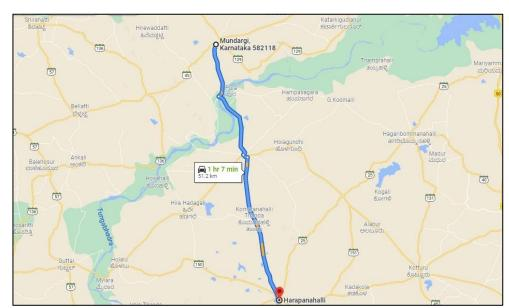




3.31. DBL Mundargi Harapanahalli Tollways Limited ("DMHTL")

3.31.1. Summary of details of DMHTL are as follows:

Parameters	Details
Total Length	153.63 Lane Kms
Nos. of Lanes	2
NH / SH	SH 45 and SH 47
State Covered	Karnataka
Area (Start and End)	Mundargi - Harapanahalli
Project Cost	INR 179 Cr
PPP Model	DBFOT
Project Type	Annuity
Concession Granted by	KRDC
COD Date	05 February 2018
Nos. of Annuities	16
Annuity Amount	INR 177.3 Mn
Concession Period (CP)	10 years from Appointed Date i.e. 29th September 2016
Trust's stake	100% economic ownership
Course Investment Manager	



3.31.2. The map below illustrates the location of the project and the corridor it covers:

Source: Investment Manager


3.31.3. The corridor forms a part of the existing State Highway from Mundargi – Hadagali - Harapanahalli (approximate length 51.21 kilometer).

Sr. No.	Salient Features	As per Site
1	Length of 2-Lane with paved and earthen shoulder	42.90 Kms.
1a	Length of 2-Lane with paved shoulder	5.12 Kms
1b	Length of 4-Lane road	3.18 Kms.
2	Toll Plaza	SH:45-Km.7+900 SH:47-Km.24+200
3	Bus Bays / Bus Shelters	1 Nos. & 2 Nos. not constructed due to LA issue
4	Truck Lay Bays	0 No.
5	Major Junction	10 Nos.
6	Minor Junctions	20 Nos.
7	RUB/ROB	Nil
8	Level Crossing	Nil
9	Bypass	Nil
10	Length of the Bypass	-
11	Major Bridges	1 Nos.
12	Minor Bridges	11 Nos.
13	Causeway	0 Nos.
14	Box/Slab Culverts	19 Nos.
15	Pipe Culverts	65 Nos.

- 3.31.4. DBL was the original bidder for the Project SPVs, and was also responsible as the EPC contractor for the construction and development of each of the Projects. Pursuant to a term sheet dated 24th August 2017, master agreement dated 18th December 2017 and share acquisition agreements dated 26th March 2018, the Shrem group has acquired shareholding in the Project SPVs.
- 3.31.5. The O&M Contract for this project is signed between SPV, Project Manager and Dilip Buildcon Limited whereby DBL will be responsible for discharging all the O&M functions (routine operation

and maintenance as well as major maintenance and repairs) required to be discharged under the Concession Agreement.

3.31.6. For DMHTL, physical site visit was carried out by my team on 19th March 2023. Refer below for pictures of the road stretch of the Project:





3.32. DBL Hassan Periyapatna Tollways Limited ("DHPTL")

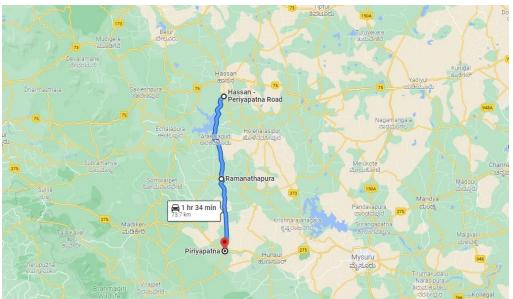
3.32.1. Summary of details of DHPTL are as follows:

Parameters	Details
Total Length	221.07 Lane Kms
Nos. of Lanes	2
NH / SH	SH-21
State Covered	Karnataka
Area (Start and End)	Hassan - Periyapatna
Project Cost	INR 255 Cr
PPP Model	DBFOT
Project Type	Annuity
Concession Granted by	KRDC
COD Date	28 February 2018
Nos. of Annuities	16
Annuity Amount	INR 262.8 Mn

Concession Period (CP)	10 years from Appointed Date i.e. 29th September 2016
Trust's stake	100% economic ownership

Source: Investment Manager

3.32.2. The map below illustrates the location of the project and the corridor it covers:



Source: Investment Manager

3.32.3. The corridor forms a part of the existing State Highway from Hassan-Ramanathapura-Periyapatna (approximate length of 73.69 kilometer).

Sr. No.	Salient Features	As per Site
1	Total Length of 2 Lane (Flexible)	71.080 Km
2	Total Length of 4 Lane (Flexible)	2.610 Km
3	Toll Plaza	3 Nos.
4	Bus Bays	24 Nos
5	Bus Shelters	21 Nos
6	Truck Lay Bays	Nil
7	Major Junction	5 Nos.
8	Minor Junctions	57 Nos.
9	Total Major Bridges	1 Nos.
10	Total Minor Bridges	13 Nos.
11	Total Pipe Culverts	139 Nos.
12	Total Box/ Slab Culverts	53 Nos.
13	Total Length of Drain	33,335 m

- 3.32.4. DBL was the original bidder for the Project SPVs, and was also responsible as the EPC contractor for the construction and development of each of the Projects. Pursuant to a term sheet dated 24th August 2017, master agreement dated 18th December 2017 and share acquisition agreements dated 26th March 2018, the Shrem group has acquired shareholding in the Project SPVs.
- 3.32.5. The O&M Contract for this project is signed between SPV, Project Manager and Dilip Buildcon Limited whereby DBL will be responsible for discharging all the O&M functions (routine operation and maintenance as well as major maintenance and repairs) required to be discharged under the Concession Agreement.

3.32.6. For DHPTL, physical site visit was carried out by my team on 18th March 2023. Refer below for pictures of the road stretch of the Project:

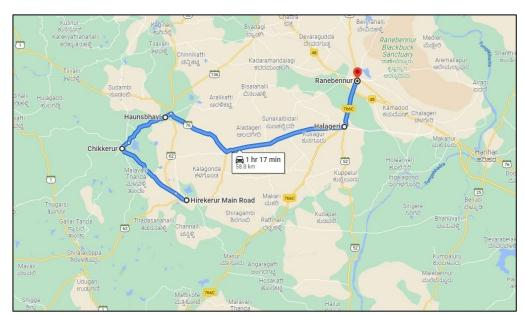




3.33. DBL Hirekerur Ranibennur Tollways Limited ("DHRTL")

3.33.1. Summary of details of DHRTL are as follows:

Parameters	Details
Total Length	167.07 Lane Kms
Nos. of Lanes	2
NH / SH	SH 62 and SH -76 and SH-57
State Covered	Karnataka
Area (Start and End)	Hirekerur - Ranibennur
Project Cost	INR 198 Cr
PPP Model	DBFOT
Project Type	Annuity
Concession Granted by	KRDC
COD Date	24 February 2018
Nos. of Annuities	16
Annuity Amount	INR 196.2 Mn
Concession Period (CP)	10 years from Appointed Date i.e. 29 th September 2016
Trust's stake	100% economic ownership



3.33.2. The map below illustrates the location of the project and the corridor it covers:

Source: Investment Manager

3.33.3. The corridor forms a part of the existing State Highway from Hirekerur - Ranibennur (approximate length 55.69 kilometers).

Salient Features	As per Site
Total Length of 2-Lane with paved & earthen shoulder	47.30 Kms.
Length of 2-Lane with paved shoulder	9.1 Kms
Length of 4-Lane road	0.0 Kms
Toll Plaza	1. Km. 19+050 (SH:76 Km.153+900) 2. Km. 43+660) (SH:62 Km.32+300)
Bus Bays / Bus Shelters	8 Nos both Bus shelters and Bus bays completed. 6Nos only bus bays completed. 8Nos descoped.
Truck Lay Bays	Nil
Major Junction	9 Nos.
Minor Junctions	21 Nos.
RUB/ROB	Nil
Level Crossing	Nil
Bypass	1.992
Realignment	Km.14+246- Km14+366(0.120Kms)
Realignment	Km.15+000 to 15+120(0.120Kms)
Major Bridges	0 Nos.
Minor Bridges	11
Causeway	0 Nos.
Box/Slab Culverts	18 Nos.
Pipe Culverts	76 Nos.
	Total Length of 2-Lane with paved & earthen shoulder Length of 2-Lane with paved shoulder Length of 4-Lane road Toll Plaza Bus Bays / Bus Shelters Truck Lay Bays Major Junction Minor Junctions RUB/ROB Level Crossing Bypass Realignment Realignment Major Bridges Minor Bridges Causeway Box/Slab Culverts

3.33.4. DBL was the original bidder for the Project SPVs, and was also responsible as the EPC contractor for the construction and development of each of the Projects. Pursuant to a term sheet dated 24th August 2017, master agreement dated 18th December 2017 and share acquisition

- agreements dated 26th March 2018, the Shrem group has acquired shareholding in the Project SPVs.
- 3.33.5. The O&M Contract for this project is signed between SPV, Project Manager and Dilip Buildcon Limited whereby DBL will be responsible for discharging all the O&M functions (routine operation and maintenance as well as major maintenance and repairs) required to be discharged under the Concession Agreement.
- 3.33.6. For DHRTL, physical site visit was carried out by my team on 20th March 2023. Refer below for pictures of the road stretch of the Project:





3.34. Jalpa Devi Tollways Limited ("JDTL")

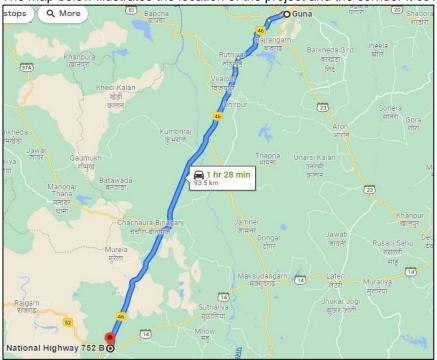
3.34.1. Summary of details of JDTL are as follows:

Parameters	Details
Total Length	506.70 Lane Kms
Nos. of Lanes	4
NH / SH	NH 3
State Covered	Madhya Pradesh
Area (Start and End)	Guna – Biaora
Project Cost	INR 901 Cr
PPP Model	DBFOT
Project Type	Toll

Concession Granted by	NHAI
COD Date	18 June 2018
Concession Period (CP)	26 years from Appointed Date i.e. 7 th September 2016
Concession End Date	6 September 2042
Trust's stake	100% economic ownership

Source: Investment Manager

3.34.2. The map below illustrates the location of the project and the corridor it covers:



Source: Investment Manager

3.34.3. The corridor forms a part of the existing NH 3 from kilometer 332.100 to kilometer 426.100 (approximately 93.500 kilometer) on the Guna-Biaora section of NH 3. Post the introduction of road, the time taken to cover this length of ~93.5 km has reduced from 5 hours to 1.5 hours.

Sr. No.	Salient Features	As per Site
1	Length of 4-Lane road	93.57 km
2	Service Road	23.90 Km
3	No and Length of Bypass	2 Nos., 7.95 Km
4	Toll Plaza	2 Nos.
5	Bus Bays / Bus Shelters	44 Nos.
6	Truck Lay Bays	4 Nos.
7	Rest Area	1 No.
8	Major Junction	7 Nos.
9	Minor Junctions	34 Nos.
10	Major Bridges	4 Nos.
11	Minor Bridges	34 Nos.
12	Box/Slab Culverts	18 Nos.
13	Pipe Culverts	84 Nos.
14	Flyovers	2 Nos.
15	Foot Over Bridge	2 Nos.
16	Public Under Pass/ Covered Under Pas	8 Nos
17	Vehicle Under Pass	4 Nos

- 3.34.4. DBL was the original bidder for the Project SPVs, and was also responsible as the EPC contractor for the construction and development of each of the Projects. Pursuant to a term sheet dated 24th August 2017, master agreement dated 18th December 2017 and share acquisition agreements dated 26th March 2018, the Shrem group has acquired shareholding in the Project SPVs.
- 3.34.5. The O&M Contract for this project is signed between SPV, Project Manager and Dilip Buildcon Limited whereby DBL will be responsible for discharging all the O&M functions (routine operation and maintenance as well as major maintenance and repairs) required to be discharged under the Concession Agreement.
- 3.34.6. For JDTL, physical site visit was carried out by my team on 21st April 2023. Refer below for pictures of the road stretch of the Project:





3.35. Suryavanshi Infrastructure Private Limited ("SUIPL")

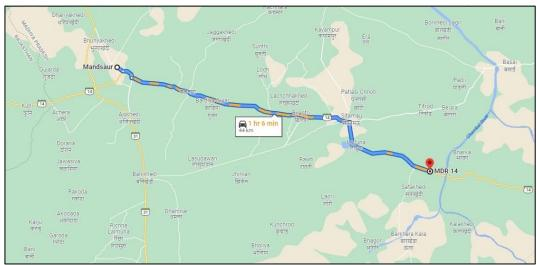
3.35.1. Summary of details of SUIPL are as follows:

Parameters	Details
Total Length	132 Lane Kms
Nos. of Lanes	2
NH / SH	SH 59
States Covered	Madhya Pradesh
Area (Start and End)	Mandsaur – Dipakheda
Project Cost	INR 29 Cr
PPP Model	DBFOT

Project Type	Toll
Concession Granted by	MPRDC
COD Date	05 February 2009
Concession Period (CP)	25 years from Appointed Date i.e. 27th November 2017
Concession End Date	30 March 2033
Trust's stake	100% economic ownership

Source: Investment Manager

3.35.2. The map below illustrates the location of the project and the corridor it covers:



Source: Investment Manager

3.35.3. The corridor forms a part of Mandsaur - Sitamau section from existing kilometer stone 18 and ends at the existing kilometer stone 62 at Chambal River (Rajasthan border) (total 44 kilometer) on SH 14.

Sr. No.	Salient Features	As per Site
1	Total Length of Intermediate (Flexible)	43 Km
2	Total Length of 5.5 to 7m wide (Flexible)	1 Km
3	Toll Plaza	1 No.
4	Bus Shelters	Nil
5	Truck Lay Bays (Both sides)	Nil
6	Major/Minor Junction	13 Nos.
7	ROB	Nil
8	Major Bridges	1 No.
9	Minor Bridges	4 Nos.
10	Pipe Culverts	27 Nos.
11	Slab Culverts	15 Nos.

- 3.35.4. DBL was the original bidder for the Project SPVs, and was also responsible as the EPC contractor for the construction and development of each of the Projects. Pursuant to a term sheet dated 24th August 2017 master agreement dated 18th December 2017 and share acquisition agreements dated 26th March 2018, the Shrem group has acquired shareholding in the Project SPVs.
- 3.35.5. The O&M Contract for this project is signed between SPV, Project Manager and Dilip Buildcon Limited whereby DBL will be responsible for discharging all the O&M functions (routine operation and maintenance as well as major maintenance and repairs) required to be discharged under the Concession Agreement.
- 3.35.6. For SUIPL, physical site visit was carried out by my team on 21st April 2023. Refer below for pictures of the road stretch of the Project:





<<This space is intentionally left blank>>

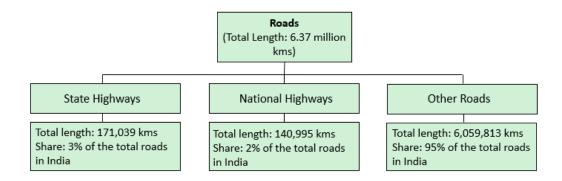
4. Overview of the Industry

4.1 Introduction

- 4.1.1 The road infrastructure is an important determinant of economic growth in India and it plays a significant role in the economy's overall development process.
- 4.1.2 Creation and operation of quality road infrastructure continue to be major requirements for enabling overall growth and development of India in a sustained manner.
- 4.1.3 Bridging of existing infrastructure gaps and creating additional facilities to cater to the increasing population are equally important. Apart from providing connectivity in terms of enabling movement of passengers and freight, roads act as force multipliers in the economy.
- 4.1.4 Further, roads play a significant role in times of natural calamities, wars and other such events in terms of timely evacuation of the impacted population, carriage of relief material and other associated movements. Government takes cognisance of this requirement and road infrastructure remains to be a focus area.

4.2 Road Network in India

4.2.1 India has the second largest road network in the world, spanning over 6.37 million kms. Over 64.5% of all goods in the country are transported through roads, while 90% of the total passenger traffic uses road network to commute.



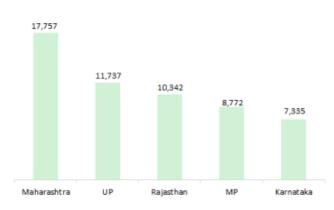
Source: IBEF Roads Report, November 2022

4.2.2 Out of this around 1.41 lakh km are National Highways ("NHs"). Significantly, NHs constitute around 2 per cent of the total road network in the country but carry about 40% of the road traffic. The density of India's highway network at 1.89 km of roads per square kilometer of land – is similar to that of the France (1.98) and much greater than China's (0.49) or USA's (0.68).

4.3 Government Agencies for Road Development

- 4.3.1 The Ministry of Road Transport & Highway ("**MoRTH**") is responsible for development of Road Transport and Highways in general and construction & maintenance of National Highways.
- 4.3.2 The National Highways Authority of India ("**NHAI**") is an autonomous agency of the Government of India, set up in 1988 and is responsible for implementation of National Highways Development Project ("**NHDP**").
- 4.3.3 The NHDP in the context of NHs is nearing completion- in seven phases. Later, the other highway development programmes like Special Accelerated Road Development Programme for Development of Road Network in North Eastern States (SARDP- NE) and National Highways Interconnectivity Improvement Project (NHIIP) were also taken up by MoRTH. Further, Bharatlmala Pariyojana is ongoing. For majority of the projects under NHDP and Bharatmala Pariyojana, NHAI is the implementation agency. Other NH related programmes/works are being implemented through agencies like National Highways Infrastructure Development Corporation

- Limited (NHIDCL), State Public Works Departments (PWDs), State Road Development Corporations and the Border Road Organization.
- 4.3.4 Roads in the jurisdiction of state governments are under different categories like State Highways ("SHs") and Major District Roads. They are being developed/ upgraded through State PWDs and State Road Development Corporations. Pradhan Mantri Gramm Sadak Yojana is being implemented for rural roads through the Ministry of Rural Affairs with active participation by state governments. Further, roads within urban areas are maintained/ developed mostly with PWDs and Urban Local Bodies.
- 4.3.5 State Governments have a significant role to play in developing the SHs, Major District Roads, Other District Roads to ensure the last mile connectivity. States have varying levels of maturity in terms of road infrastructure development due to issues such as inadequate identification and prioritization of projects, funding shortfall, limited institutional capacity to implement projects, etc.



Top 5 states by length of NHs in India (in Km)

Source: MoRTH, Government of India.

4.4 Trend of Road and Highways Construction

- 4.4.1 The length of National Highways awarded has almost doubled in the years FY15 to FY18 compared to FY11 to FY14. Length of NHs constructed has increased by 70% during the same period. This pace is expected to gain further ground, with the ambitious targets set by the ministry and the implementation of the Bharatmala Pariyojana as MORTH is planning to construct around 83,677 km of national highways at an estimated cost of Rs 10.63 trillion (US\$ 130 billion) after factoring in cost escalations up to December 2021.
- 4.4.2 India has become the fastest highway developer in the world with 28.64 kms of highways built each day in 2021-22 and plans to construct 18,000 kilometres of national highways in 2022-23 at a record speed of 50 kms per day.
- 4.4.3 Under the Union Budget 2022-23, the Government of India has allocated Rs. 199,107 crore (US\$ 26.04 billion) to the Ministry of Road Transport and Highways.
- 4.4.4 The GST on construction equipment has been reduced to 18% from 28%, which is expected to give a boost to infrastructure development in the country.
- 4.4.5 The NHDP is a program to upgrade, rehabilitate and widen major highways in India to a higher standard. The project was started in 1998 to be implemented in 7 phases.
- 4.4.6 With the launch of Bharatmala project, 10,000 km of highway construction left under NHDP was merged with Phase I of the Bharatmala project.
- 4.4.7 The Indian government launched Gati Shakti-National Master Plan, which has consolidated a list of 81 high impact projects, out of which road infrastructure projects were the top priority. The major highway projects include the Delhi-Mumbai expressway (1,350 kilometres), Amritsar-

- Jamnagar expressway (1,257 kilometres) and Saharanpur-Dehradun expressway (210 kilometres).
- 4.4.8 The main aim of this program is a faster approval process by digitizing the process through a dedicated Gati shakti portal.
- 4.4.9 In December 2021, the government set a highway monetization target of Rs. 2 trillion (US\$ 26.20 billion) for the next 3 years.
- 4.4.10 The Ministry of Road Transport and Highways awarded road projects with a total length of 12,731 kms in FY22 as against 10,964 km in FY 21.
- 4.4.11 In FY 22, 10,457 kms of highways have been constructed against 13,298 kms of highway constructed in FY 21 across India.
- 4.4.12 The Government of India has allocated Rs. 111 lakh crore (US\$ 13.14 billion) under the National Infrastructure Pipeline for FY 2019-25. The Roads sector is expected to account for 18% capital expenditure over FY 2019-25.
- 4.4.13 NHAI is planning to raise Rs. 40,000 crore (US\$ 5.72 billion) to monetise its highway assets through Infrastructure Investment Trust (InvIT). Launched in November 2021, NHAI InvIT had raised Rs 8,011 crore for NHAI in its maiden round, with initial portfolio of five operating toll roads of aggregate length of 390 km.
- 4.4.14 The development of market for roads and highways is projected to exhibit a CAGR of 36.16% during 2016-2025, on account of growing government initiatives to improve transportation infrastructure in the country.

Details of national highways awarded (by NHAI) and constructed in India (KMs):



4.5 Implementation of important projects and expressways:

4.5.1 Bharatmala Pariyojna

Bharatmala Pariyojana is a new umbrella program for the highways sector that focuses on optimizing efficiency of freight and passenger movement across the country by bridging critical infrastructure gaps through effective interventions like development of Economic Corridors, Inter Corridors and Feeder Routes, National Corridor Efficiency Improvement, Border and International connectivity roads, Coastal and Port connectivity roads and Green-field expressway.

The Bharatmala Pariyojana envisages development of about 26,000 km length of Economic Corridors, which along with Golden Quadrilateral (GQ) and North-South and East-West (NS-EW) Corridors are expected to carry majority of the Freight Traffic on roads.

A total length of 34,800 km in road projects have been proposed to be constructed with an estimated outlay of Rs 5.35 trillion (US\$ 74.15 billion) under Bharatmala Pariyojana Phase-I over a five year period (2017-18 to 2021-22). In Bharatmala Pariyojana, 60% projects on Hybrid Annuity Mode, 10% projects on BOT (Toll) Mode and 30% projects on EPC mode have been envisaged respectively.

Components under Bharatmala Pariyojana Phase-I are as given below:

Component	Length (Km)	Cost (INR Crore)
Economic corridors development	9,000	1,20,000
Inter-corridor & feeder roads	6,000	80,000
National Corridors Efficiency	5,000	1,00,000
Border & International connectivity	2,000	25,000
Coastal & port connectivity roads	2,000	20,000
Expressways	800	40,000
Sub Total	24,800	3,85,000
Other works - under NHDP	10,000	1,50,000
Total	34,800	5,35,000

Source: Ministry of Road Transport and Highways, Government of India

The completion cost of Phase-I is now estimated 10.63 trillion (US\$ 130 billion) after factoring in cost escalations up to December 2021 and is 99% higher than the initial estimates owing to substantial rise in land acquisition cost, and steep increase in input costs. It is expected to be completed in FY2028, a delay of six years from the initial envisaged completion date of FY2022. During the last seven years, around 60% (20,632 km vs 34,800 km) of highway length has been awarded as of December 2021, and ~23% of the total length completed till March 2022

4.5.2 Char Dham Vikas Mahamarg Pariyojna:

This project envisages development of easy access to the four dhams in India – Gangotri, Yamunotri, Kedarnath and Badrinath. Development of this route of 889 km route us expected at an estimated cost of INR 12,000 Crores.

4.5.3 <u>Eastern peripheral and western peripheral expressway</u>

These two projects will connect NH-1 and NH-2 from western and eastern side of Delhi.

4.5.4 Setu Bharatam:

This project aims to replace crossings on NHs with Road Over Bridges and Road Under Bridges. It is projected to construct 174 such structures.

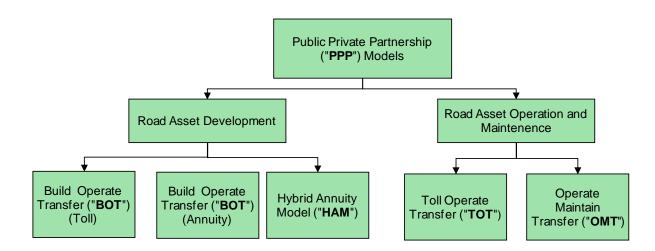
- 4.5.5 To further augment road infrastructure, more economic corridors are also being planned by Government of India as revealed in Budget 2021-22.
 - a. 3,500 km of National Highway works in the state of Tamil Nadu at an investment of INR
 1.03 lakh Crores. These include Madurai-Kollam corridor, Chittoor-Thatchur corridor.
 Construction will start next year.
 - 1,100 km of National Highway works in the State of Kerala at an investment of INR 65,000
 Crores including 600 km section of Mumbai Kanyakumari corridor in Kerala.
 - c. 675 km of highway works in the state of West Bengal at a cost of INR 25,000 Crores including upgradation of existing road-Kolkata –Siliguri.
 - d. National Highway works of around INR 19,000 Crores are currently in progress in the State of Assam. Further works of more than INR 34,000 Crores covering more than 1300 kms of National Highways will be undertaken in the State in the coming three years.
 - e. In the Union Budget of 2022-23, the increase in Budget was a whopping 68% compared to the last year and the government plans to complete 25,000 kilometres of National highways.

4.6 Opportunities in road development & maintenance in India

- a. India has joined the league of 15 of global alliance which will work towards the ethical use of smart city technologies
- b. The Government aims to construct 65,000 kms of national highways at a cost of Rs. 5.35 lakh crore (US\$ 741.51 billion).
- c. The government also aims to construct 23 new national highways by 2025.
- d. Road building in India is second least expensive in Asia.
- e. Andhra Pradesh will spend US\$ 296.05 million to build 8,970 kms of roads.
- f. In February 2022, NHAI rolled out a plan to construct 5,795 kilometres of highways that will connect 117 districts. The plan was worth Rs. 1 trillion (US\$ 13.09 billion).

4.7 Public Private Partnership ("PPP") Models of road development and maintenance in India

- 4.7.1 India has a well-developed framework for Public-Private-Partnerships (PPP) in the highway sector. PPP has been a major contributor to the success story of the roads and highway sector in India. With the emergence of private players over the last decade, the road construction market has become fragmented and competitive. Players bidding for projects also vary in terms of size. PPP modes have been used in India for both development and operation & maintenance of road assets.
 - NHAI is planning to award 500 km of the 6,500 km target for FY23 through BOT mode. It may give minimum toll revenue guarantee to make it easier for contractors to bid for BOT projects.
- 4.7.2 In August 2020, the Government of India revised the Model Concession Agreement for BOT projects to plug delays by imposing a deadline on the NHAI and incentivising timely work by concessionaires. According to revised norms, the NHAI will have to hand over 90% of the project land (vacant and ready to build) to private developers, thus creating a more market-friendly sector and attracting more private players.



4.7.3 Road Asset Development Models

BOT Toll

o In a BOT toll project, the concessionaire is responsible for designing, building, financing, operating, maintaining, tolling and transferring the project to the relevant authority at the end of the concession period. The concession period is project specific but is usually for 20-25 years. In BOT Toll model, the concessionaire earns revenue primarily in the form of toll revenue which in turns depends on the traffic on the road stretch. Toll rates are regulated by the government through rules.

BOT Annuity

Similar to a BOT Toll projects, in BOT Annuity project, the concessionaire is responsible for designing, building, financing, operating, maintaining, tolling and transferring the project to the relevant authority at the end of the concession period. However, in these projects, the right to collect toll on road stretch lies with the government. The concessionaire earns revenue in the form of pre-determined semi-annual annuity payments.

HAM

Similar to a BOT projects, in HAM project, the concessionaire is responsible for designing, building, financing, operating, maintaining, tolling and transferring the project to the relevant authority at the end of the concession period. However, in these projects, the right to collect toll on road stretch lies with the government. The construction period for HAM projects is project specific and a fixed operation period of 15 years.

4.8 Government Investment in the Sector

- 4.8.1 Under Union Budget 2022-23, the Government of India has allocated Rs. 199,107 crore (US\$ 26.04 billion) to the Ministry of Road Transport and Highways.
- 4.8.2 During 2019-23, NHAI is expected to generate Rs. 1 trillion (US\$ 14.30 billion) annually from toll and other sources.
- 4.8.3 NHAI is planning to raise Rs. 40,000 crore (US\$ 5.72 billion) to monetize its highway assets through Infrastructure Investment Trust (InvIT). Five operational roads with an estimated enterprise value of INR 5,000 crores have been transferred to the NHAI InvIT.

4.9 Growth Drivers

4.9.1 Robust Demand:

Growing domestic trade flows have led to rise in commercial vehicles and freight movement; supported by rise in production of commercial vehicles to 752,022 in FY20 which commands stronger road network in India. Higher individual discretionary spending has led to increased spending on two and four wheelers. Domestic sales of passenger vehicles, three-wheelers and two-wheelers, reached 3,069,499, 260,995, and 13,466,412 units, respectively, in FY22. Road's traffic share of the total traffic in India has grown from 13.8% to 65% in freight traffic and from 32% to 90% in passenger traffic over 1951–2019.

4.9.2 <u>Increasing Investment:</u>

Huge investment have been made in the sector with total investment increasing more than three times from Rs. 51,914 crore (US\$ 7.43 billion) in 2014-15 to Rs. 158,839 crore (US\$ 22.73 billion) in 2018- 19. Between FY16 and FY21, budget outlay for road transport and highways increased at a robust CAGR of 13.10%. In 2019-20. Under the Union Budget 2022-23, the Government of India has allocated Rs. 199,107.71 crore (US\$ 26.04 billion) to the Ministry of Road Transport and Highways.

4.9.3 Policy Support:

100% FDI is allowed under automatic route subject to applicable laws and regulations, standardized process for bidding and tolling. Under Union Budget 2022-23, allocation to the rural roads construction scheme PMGSY raised by 36 per cent to Rs 19,000 crore for the fiscal year 2022-23. Government of India has set up India Infrastructure Finance Company (IIFCL) to provide long-term funding for infrastructure projects.

4.10 Challenges & Issues in the Sector

4.10.1 Land Acquisition Delays & Cost:

- Land acquisition cost has increased more than 30% since 2017, primarily due to enhanced compensation payment requirements as per 'The Right to Fair Compensation and Transparency in Land Acquisition, Rehabilitation and Resettlement Act, 2013'.
- Delay in pre-construction activities (such as land acquisition, relocation) affects project timelines. Land acquisition for road projects involves various stages. Each stage involves a number of stakeholders and regulatory bodies. Thus processes consume considerable time.

4.10.2 Regulatory Approvals & Disputes :

- Road development process requires a number of approvals such as environmental clearance, forest clearance, railways clearance, etc. Each of these activities takes considerable time and non-adherence to timelines result in cost overruns due to delays.
- Claims arising out of disputes between the concessionaire/ contractor and the government authorities are also a significant cost which can lead to large liabilities.

4.10.3 Operational Issues:

- Uncertainty of toll revenue collection and variation of collected toll revenue compared to projected levels as Actual traffic is much less than the anticipated traffic.
- Often unforeseen weather conditions require unplanned O&M, over and above the routine and periodic maintenance activities. This results in enhanced O&M expenses. The increase in O&M costs is also affecting the project returns.

4.10.4 Financing road construction projects:

- In the case of toll motorways, the challenge of financing construction projects is different but still remains. Traditionally, the construction of toll motorways is a profitable investment but in the times of recession, funding may be rare or nonexistent.
- Powerful national economies may be able to efficiently tackle the problem but weaker economies can hardly find the financing sources for road construction projects.

4.10.5 Climate Change

- The road sector is vulnerable to climate change impacts. Climate change and extreme weather
 events pose a significant challenge to the safety, reliability, effectiveness and sustainability of
 road transportation systems. Tsunami waves, wildfires, floods and hurricanes constitute a big
 risk for passengers, vehicles and goods, as well as for the integrity of the transport
 infrastructure.
- Since reliable road transport is an essential driver of economic growth and social wellbeing worldwide, national road authorities and motorway operators must adapt the infrastructure to climate change and increase the resilience of road transport to extreme weather

4.10.6 Economy and cost effectiveness:

- Among all transport modes, road transport occupies a significant place in short- and medium distance travel operations. However, the unit cost of transportation (per ton x km), compared with other modes of transport, remains high and is getting higher and cost-ineffective as the travel distance increases.
- Road transport cost comprises direct costs (fuel, capital depreciation, maintenance, motorway tolls, ferry fares and wages) and external costs (noise, congestion, infrastructure damages, health and environmental issues).

4.11 Recent Initiatives by Government

4.11.5 Bhoomi Rashi – Land Acquisition Portal

The ministry has corroborated with the National Informatics Centre, to create Bhoomirashi, a web portal which digitises the cumbersome land acquisition process, and also helps in processing notifications relating to land acquisition online. Processing time, which was earlier two to three months has come down to one to two weeks now.

4.11.6 FASTag – Electronic Toll Collection

National Electronic Toll Collection (NETC) system, has been implemented on pan India basis in order to remove bottlenecks and ensure seamless movement of traffic and collection of user fee as per the notified rates, using passive Radio Frequency Identification (RFID) technology. India saw a 46 per cent growth in electronic toll collection through FASTags on highways in FY 22 from INR 34,778 Crores in FY 21 to INR 50,855 Crores in FY22. In 2021, the total amount collected through electronic toll was Rs 34,778 crore. Similarly, the number of FASTag transactions also witnessed a growth of around 48 per cent in 2022 as compared to that in 2021. The number of FASTag transactions in 2021 and 2022 was 219 crore and 324 crore, respectively.

4.11.7 Revival of languishing projects

Projects which were languishing for a number of years have been attempted to be revived, with the help of a number of policy measures taken by the government. Some of the policy measures like Premium deferment in stressed projects, extension of concession period for languishing projects to the extent of delay not attributable to concessionaires, One Time Capital Support for physical completion of languishing projects that have achieved at least 50 per cent physical progress, through one time fund infusion by NHAI, subject to adequate due diligence on a case to case basis.

4.11.8 Rural development

Under the Union Budget 2022-23, the Government of India allocated Rs. 19,000 (US\$ 2.37 billion) for Pradhan Mantri Gram Sadak Yojana (PMGSY), a 36% rise over the earlier estimate of INR 15,000 in Union Budget 2021-22. Under the Union Budget 2020-21, the Government of India has allocated Rs. 19,500 crore (US\$ 2.79 billion) for Pradhan Mantri Gram Sadak Yojana (PMGSY).

4.11.9 Improve safety standards

In October 2021, the government announced rules to improve road safety, such as fixed driving hours for commercial truck drivers and a mandate to install sleep detection sensors in commercial vehicles. In October 2020, a memorandum of understanding (MoU) has been signed with the National Highways Authority of India (NHAI) by Guru Nanak Dev University (GNDU) to conduct advanced research on various aspects, including highway architecture, protection and revitalisation. The GNDU will undertake studies on ~137 km length of the National Highways passing through Pathankot, Gurdaspur and Amritsar districts.

4.11.10 Portfolios in roads & highways sector

In October 2020, the National Investment and Infrastructure Fund (NIIF) is making progress towards integrating its road and highway portfolio. The NIIF has acquired Essel Devanahalli Tollway and Essel Dichpally Tollway through the NIIF master fund. These road infra-projects will be supported by Athaang Infrastructure, NIIF's proprietary road network, assisted by a team of established professionals with diverse domain expertise in the transport field.

4.11.11 International Tie-ups

In December 2020, the Ministry of Road Transport and Highways signed an MoU with the Federal Ministry of Climate Action, Environment, Energy, Mobility, Innovation and Technology of the Republic of Austria on technology cooperation in the road infrastructure sector.

4.11.12 Encourage private funding to reduce finance constraints

- From April 2000 to September 2022, the construction sector in India attracted 26 billion U.S. dollars in foreign direct investments (FDI) for construction development. Another 28 billion U.S. dollars went into construction activities. Maif 2 Investments India Pvt. Ltd. became the first-largest foreign investment in Indian roads sector under toll-operate-transfer (TOT) mode worth Rs. 9,681.5 crore (US\$ 1.50 billion).
- In October 2020, the Asian Development Bank (ADB) and the Government of India signed a US\$ 177 million loan to upgrade 450 kms of state highways and major district roads in Maharashtra.
- In January 2021, the Government of India and New Development Bank (NDB) signed two loan agreements for US\$ 646 million for upgrading the state highway and district road networks in Andhra Pradesh.
- In August 2020, the Government of India revised the Model Concession Agreement for BOT projects to plug delays by imposing a deadline on the NHAI and incentivising timely work by concessionaires.
- According to revised norms, the NHAI will have to hand over 90% of the project land (vacant
 and ready to build) to private developers, thus creating a more market-friendly sector and
 attracting more private players.

Sources: IBEF Roads Report, November 2022; KPMG Report - Roads and Highway Sector; website of Ministry of Road Transport and Highways, Government of India.

<<This space is intentionally left blank>>

5. Valuation Methodology and Approach

- 5.1. The present valuation exercise is being undertaken in order to derive the fair EV of the SPVs and the Associates.
- 5.2. The valuation exercise involves selecting a method suitable for the purpose of valuation, by exercise of judgment by the valuers, based on the facts and circumstances as applicable to the business of the company to be valued.
- 5.3. There are three generally accepted approaches to valuation:
 - (a) "Cost" approach
 - (b) "Market" approach
 - (c) "Income" approach

5.4. Cost Approach

The cost approach values the underlying assets of the business to determine the business value. This valuation method carries more weight with respect to holding companies than operating companies. Also, cost value approaches are more relevant to the extent that a significant portion of the assets are of a nature that could be liquidated readily if so desired.

Net Asset Value ("NAV") Method

The NAV Method under Cost Approach considers the assets and liabilities, including intangible assets and contingent liabilities. The Net Assets, after reducing the dues to the preference shareholders, if any, represent the value of a company.

The NAV Method is appropriate in a case where the main strength of the business is its asset backing rather than its capacity or potential to earn profits. This valuation approach is also used in cases where the firm is to be liquidated, i.e. it does not meet the "Going Concern" criteria.

As an indicator of the total value of the entity, the NAV method has the disadvantage of only considering the status of the business at one point in time.

Additionally, NAV does not properly take into account the earning capacity of the business or any intangible assets that have no historical cost. In many aspects, NAV represents the minimum benchmark value of an operating business.

5.5. Market Approach

Under the Market approach, the valuation is based on the market value of the company in case of listed companies, and comparable companies' trading or transaction multiples for unlisted companies. The Market approach generally reflects the investors' perception about the true worth of the company.

Comparable Companies Multiples ("CCM") Method

The value is determined on the basis of multiples derived from valuations of comparable companies, as manifest in the stock market valuations of listed companies. This valuation is based on the principle that market valuations, taking place between informed buyers and informed sellers, incorporate all factors relevant to valuation. Relevant multiples need to be chosen carefully and adjusted for differences between the circumstances.

Comparable Transactions Multiples ("CTM") Method

Under the CTM Method, the value is determined on the basis of multiples derived from valuations of similar transactions in the industry. Relevant multiples need to be chosen carefully and adjusted for differences between the circumstances. Few of such multiples are EV/Earnings before Interest, Taxes, Depreciation & Amortization ("EBITDA") multiple and EV/Revenue multiple.

Market Price Method

Under this method, the market price of an equity share of the company as quoted on a recognized stock exchange is normally considered as the fair value of the equity shares of that company where such quotations are arising from the shares being regularly and freely traded. The market value generally reflects the investors' perception about the true worth of the company.

5.6. Income Approach

The income approach is widely used for valuation under "Going Concern" basis. It focuses on the income generated by the company in the past as well as its future earning capability. The Discounted Cash Flow Method under the income approach seeks to arrive at a valuation based on the strength of future cash flows.

DCF Method

Under DCF Method value of a company can be assessed using the Free Cash Flow to Firm ("FCFF") or Free Cash Flow to Equity Method ("FCFE"). Under the DCF method, the business is valued by discounting its free cash flows for the explicit forecast period and the perpetuity value thereafter. The free cash flows represent the cash available for distribution to both, the owners and creditors of the business. The free cash flows in the explicit period and those in perpetuity are discounted by the WACC. The WACC, based on an optimal vis-à-vis actual capital structure, is an appropriate rate of discount to calculate the present value of future cash flows as it considers equity-debt risk by incorporating debt-equity ratio of the firm.

The perpetuity (terminal) value is calculated based on the business' potential for further growth beyond the explicit forecast period. The "Constant Growth Model" is applied, which implies an expected constant level of growth for perpetuity in the cash flows over the last year of the forecast period.

The discounting factor (rate of discounting the future cash flows) reflects not only the time value of money, but also the risk associated with the business' future operations. The EV (aggregate of the present value of explicit period and terminal period cash flows) so derived, is further reduced by the value of debt, if any, (net of cash and cash equivalents) to arrive at value to the owners of the business.

Conclusion on Valuation Approach

- 5.7. It is pertinent to note that the valuation of any company or its assets is inherently imprecise and is subject to certain uncertainties and contingencies, all of which are difficult to predict and are beyond my control. In performing my analysis, I have made numerous assumptions with respect to industry performance and general business and economic conditions, many of which are beyond the control of the SPVs and the Associates. In addition, this valuation will fluctuate with changes in prevailing market conditions, and prospects, financial and otherwise, of the SPVs and Associates, and other factors which generally influence the valuation of companies and their assets.
- 5.8. The goal in selection of valuation approaches and methods for any business is to find out the most appropriate method under particular circumstances on the basis of available information. No one method is suitable in every possible situation. Before selecting the appropriate valuation approach and method, I have considered various factors, inter-alia, the basis and premise of current valuation exercise, purpose of valuation exercise, respective strengths and weaknesses of the possible valuation approach and methods, availability of adequate inputs or information and its reliability and valuation approach and methods considered by the market participants.

<<This space is intentionally left blank>>

Cost Approach

The existing book value of EV of the SPVs and Associates comprising of the value of its Net fixed assets, Net intangible assets and working capital based on the provisional financial statements as at 31st December 2022 and provisional financial statements as at 31st March 2023 prepared as per Indian Accounting Standards (Ind AS) are as under:

		Book EV (INR Mn)	
Sr. No. SPVs		31-Dec-22	31-March-23
1	DLSHL	8,260	8,690
2	DKZHL	2,908	2,701
3	DYWHL	2,920	2,792
4	DTAHL	2,520	2,673
5	DWBHL	3,064	3,338
6	DMYHL	3,173	3,451
7	DGKHL	3,645	3,854
8	DAAHL	8,598	9,060
9	DBBHL	4,477	4,313
10	DSBHL	4,969	5,355
11	DBCHL*	2,387	2,746
12	DAVTL	408	369
13	DBSTL	1,673	1,706
14	DHDTL	580	537
15	DSSTL	482	411
16	Sitamau	216	186
17	DMSTL	450	463
18	DUNTL	455	541
19	DSBTL	195	201
20	DPRTL	1,593	1,498
21	DTNTL	466	491
22	DNMTL	805	671
23	DBDTL	537	472
24	DJSTL	583	618
25	DMHTL	594	558
26	DHPTL	1,168	1,016
27	DHRTL	724	753
28	JDTL	6,414	6,242
29	SUIPL	157	166
Total	on 28th Enhrunn	64,420	65,871 ecember 2022 has be pr

^{*}The Book EV as on 28th February 2023 instead of 31st December 2022 has be provided.

		Book EV (INR Mn)	
Sr. No.	Associates	28-Feb-23	31-March- 23
1	DCBHL	5,600	6,734
2	DRSHL	3,041	4,384
3	DBNHL	9,004	10,963
Total		17,645	22,081

In the present case, the SPVs and the Associates operate and maintain the project facilities in accordance with the terms and conditions under the relevant concession agreement. During the concession period, the SPVs and the Associates operate and maintain the road asset and earn revenues through annuity fees that are pre-determine or through charges, fees or tolls generated from the asset. The amount of annuity fees are pre-determined and the charges, fees or tolls that they may collect are notified by the relevant government authority, which are usually revised annually as specified in the relevant concessions and toll notifications. In such scenario, the true worth of the business is reflected in its future earning capacity rather than the cost of the project. Accordingly, I have not considered the cost approach for the current valuation exercise.

Market Approach

The present valuation exercise is to undertake fair EV of the SPVs engaged in the road infrastructure projects for a predetermined tenure. Further, the tariff revenue and expenses are very specific to the SPVs depending on the nature of their geographical location, stage of project, terms of profitability. In the absence of any exactly comparable listed companies with characteristics and parameters similar to that of the SPVs, I have not considered CCM method in the present case. In the absence of adequate details about the Comparable Transactions, I was unable to apply the CTM method. Currently, the equity shares of the SPVs are not listed on any recognized stock exchange of India. Hence, I was unable to apply market price method.

Income Approach

Each of the SPVs operates under a BOT or DBFOT concession agreement with the relevant regulatory authorities. Government authorities in India typically award highway infrastructure development projects under BOT concessions, which are characterized by three distinct phases:

- 1. Build: upon successfully securing a project concession through a competitive bid, a concessionaire secures financing for, and completes construction, of a road;
- Operate: during the agreed concession period, the concessionaire operates, manages and maintains the road at its own expense and earns revenues by collecting tolls from vehicles using the road; and
- Transfer: at the end of the agreed concession period, the ownership of the road, the obligation to maintain the road and the right to collect tolls from the vehicles using the road revert to the government entity that granted the concession.

A DBFOT project involves, in addition to the activities required under a BOT project, the provision of engineering design and financing for such project.

Currently, each of the SPVs are completed and are revenue generating SPVs. The revenue of the SPVs is based on tenure, annuity fees, traffic volumes, operations and other factors that are unique to each of the SPVs. The revenue of all the SPVs, except for the Toll SPVs, is mainly derived from the annuity fees and interest income wherever applicable that is defined for a certain period of years under respective Concession Agreement, known as "Concession Period". The annuity fees are typically pre-determined with the relevant government authority and cannot be modified to reflect prevailing circumstances, other than annual adjustments to account for inflation as specified in the concession agreements. The Toll SPVs derive almost all of their revenue from their toll-road operations. Demand for toll roads is primarily dependent on sustained economic development in the regions that they operate in and government policies relating to infrastructure development. The Toll SPVs are substantially dependent on the accuracy of the traffic volume forecasts for their respective projects. The rights in relation to the underlying assets of all the SPVs shall be transferred after the expiry of the Concession Period. Accordingly, since all the SPVs are generating income based on pre-determined agreements / mechanism and since the Investment Manager has provided me with the financial projections of the SPVs for the balance tenor of the concession agreements, DCF Method under the income approach has been considered as the appropriate method for the present valuation exercise.

6. Valuation of the SPVs

6.1. I have estimated the fair EV of the SPVs and the Associates using the DCF Method. While carrying out this engagement, I have relied extensively on the information made available to me by the Investment Manager. I have considered the projected financial statement of the SPVs and the Associates as provided by the Investment Manager.

Valuation

6.2. The key assumptions of the projections provided to us by the Investment Manager are:

Key Assumptions:

6.2.1. Revenue cash flows for NHAI Hybrid Annuity Model SPVs (NHAI HAM SPVs)

The Cash flow for the NHAI SPVs can be divided into two segments:

Payment NHAI during the Construction Period:

Each SPV were eligible to receive 40% of the Bid Project Cost, adjusted for the price index multiple, in 5 equal installments during the construction period. I have been represented by the Investment Manager that all the NHAI HAM SPVs have received the agreed portion of the inflation adjusted bid project cost (of 40%) as per the respective concession agreements. Hence, no further cash flow receipts are attributable towards this segment of cash flows.

Payment by NHAI during the Operation Period: Accordingly, the revenue of each of the NHAI HAM SPVs would mainly consists of the following:

- a. Annuity payments: The Bid Project Cost remaining, adjusted for the price index multiple, to be paid in pursuance of the respective concession agreements is eligible to be received by the respective SPVs by way of specified biannual installments as mentioned in their respective concession agreement for the balance period of operations.
- b. Interest: As per the concession agreements, the SPVs are entitled to receive interest on reducing Balance Completion Cost equal to applicable Bank Rate (as decided by the Monetary Policy Committee and published by the Reserve Bank of India) + 3.00% spread. Such interest is due and payable along with each of the biannual installments as mentioned above; and
- c. **Operations and Maintenance Revenue**: In lieu of O&M expenses to be incurred by SPV, SPVs are eligible for the O&M cost at each biannual installment date duly adjusted for an appropriate inflation rate.

Cash flow for the Associates is also similar.

6.2.2. Revenue cash flows for the State Annuity and Toll Model SPVs (State ATM SPVs)

Under this model, concessionaire is responsible for designing, building, financing, operating, maintaining and transferring the project to the authority at the end of the concession period. The responsibility for tolling is with concessionaire. The concessionaire earns revenue in the following two forms

- a. Annuity Payments: The concessionaire earns a pre-determined biannual annuity
 payment which are made by the government to the concessionaire and are based on
 the amount or mechanism mentioned in the respective concession agreements;
- b. Toll Revenue: In addition to the annuity revenue, each SPV is allowed to levy, demand, collect and appropriate the fees (called as toll fees) from vehicles and persons liable to payment of fees for using their respective road asset. Toll revenues depend on toll receipts, which in turn depend on traffic volumes and toll fees on the toll roads. Based on the representation of the Investment Manager, toll revenue is escalated by 6% per annum throughout the balance project life. The toll revenue is based on the independent third party reports provided to us by the Investment Manager.

6.2.3. Revenue cash flows for the State 100% Annuity Model SPVs (State AM SPVs)

Under this model, concessionaire is responsible for designing, building, financing, operating, maintaining and transferring the project to the authority at the end of the concession period. Under this model, post completion of the road project, the responsibility for tolling is with government. Accordingly, only one mode of revenue is earned by these SPVs that is explained below:

Annuity Payments: The concessionaire earns revenue primarily in form of pre – determined biannual annuity payments which are made by the government to the concessionaire based on the respective concession agreements.

6.2.4. Revenue cash flows for the Toll SPVs:

Under this mode, the Toll SPVs Are responsible for designing, building, financing, operating, maintaining and transferring the project to the authority at the end of the concession period. The responsibility for tolling is with the Toll SPVs. The concessionaire earns revenue primarily in form of toll revenue.

Traffic Volumes

Traffic volumes are directly or indirectly affected by a number of factors, many of which are outside of the control of the Toll SPVs, including: toll fees; fuel prices in India; the frequency of traveler use; the quality, convenience and travel efficiency of alternative routes outside the Toll SPV's network of toll roads; the convenience and extent of a toll road's connections with other parts of the local, state and national highway networks; the availability and cost of alternative means of transportation, including rail networks and air transport; the level of commercial, industrial and residential development in areas served by the Toll SPVs' projects; adverse weather conditions; and seasonal holidays.

Toll Rates

During the concession period, the Toll SPVs operate and maintain the road asset and earn revenues through charges, fees or tolls generated from the asset. The amount of charges, fees or tolls that they may collect are notified by the relevant government authorities, which are usually revised annually as specified in the relevant concessions and toll notifications.

The toll rates for the projected period have been derived in the manner stipulated in the individual concession agreements of the Toll SPVs.

In the present case, the Investment Manager has appointed M/s Ramboll India Private Limited ("RFP") an independent third-party research agency to forecast the traffic volumes and toll revenues for JDTL. As confirmed by the Investment Manager, the traffic volumes and toll revenues for JDTL and other SPVs has been estimated by the traffic consultant after considering overall structure and condition of the projects including analysis of demand and supply and strategic geographical locations of the individual road projects. This was one of the most important input in projecting the toll revenues.

6.2.5. Revenue Sharing with NHAI for JDTL: This is applicable to JDTL only. The target traffic as per RFP of JDTL is deemed to be 27,136 PCUs as on 1st October 2025. Based on the above traffic forecast, the traffic estimated on the project road as the average of the traffic for the three consecutive accounting years (FY25 to FY27) is estimated to be 32,216 PCUs which is higher than the target traffic. As per concession agreement of JDTL, if the Actual Average Traffic shall have fallen short of or exceeded the target traffic by more than 2.5 percent, then there will be an increase or reduction in concession period. Based on the concession agreement of JDTL, if the traffic in PCUs at target date is higher than the target traffic, then for every 1 percent increase, the concession period shall be decreased by 0.75 percent, and no more than 10 per cent of the base concession period. The concession period may, therefore, be subject to a decrease by 2.6 years to 23.4 years. Accordingly the revised concession period arrive at 07 January 2041. In lieu of reduction in concession period, the concessionaire may opt to pay 25 percent of the realizable fee over the remaining period from 7th January 2041 to NHAI for the balance concession period. As represented to us by

the investment manager, JDTL is expected to share 25% of revenue for balance period, and has projected revenue of JDTL on the net of share of revenue basis (i.e. after deducting 25% of revenue to be shared to NHAI). Accordingly, no additional adjustment in relation to share of revenue that belongs to NHAI is required in order to derive the enterprise values of the SPVs.

6.2.6. Operating and Maintenance Expenses:

Since all the SPVs and Associates are operational on the Valuation Date, following are the major costs incurred by the SPV:

Operation and Maintenance Costs (Routine) ("O&M Costs")

These are routine costs incurred every year. These costs are related to normal wear and tear of the road and hence involve repairing the patches damaged mainly due to heavy traffic movement. The primary purpose of these expenses is to maintain the road as per the specifications mentioned in the respective concession agreement.

Major Maintenance and Repairs Costs ("MMR Costs")

MMR cost is typically incurred once in few years. These expenses are primarily related to the construction or re-laying of the top layer of the road. Accordingly such costs includes considerable amounts of materials and labour.

In the present case, all the SPVs along with its immediate holding company have entered into a sub-contracting agreement with DBL for the operations, maintenance and management of the SPVs' road projects. As per the sub-contracting agreement, I understand from the Investment Manager that DBL would be inter-alia responsible for the following:

- a. Operation and maintenance of the road assets (or project) in conformity with the specifications and standards mentioned in the O&M sub-contract agreement, O&M agreement and the concession agreement of the respective SPVs.
- b. Collection of toll fees, if any, from the users of the project as per the provisions of the respective concession agreements
- c. Performing all activities, for ensuring timely release of the annuity (wherever applicable) to the concessionaire in accordance with the provisions of the concession agreement, including coordination with the relevant authority, conducting site visits, undertaking requisite tests at the project site, liaising with relevant officials, submission of test reports;
- d. Performance and fulfilment of all other obligations of the sub-contractor and matters incidental to it

The operating and maintenance expenses that will be incurred by the sub-contractor i.e. DBL shall include:

- a. Cost of salaries and other compensation to employees of the sub-contractor;
- b. Cost of materials, supplies, utilities and other services,
- c. Premium for sub-contractors insurance,
- d. All profit, all license, royalty and other fees, all taxes, duties, cess and fees due and payable for O&M;
- e. All repairs, replacements, reconstruction, reinstatement, improvement, general and major maintenance costs and
- f. All other expenditure required to be incurred under the applicable laws, applicable permits or the concession agreement in connection with the O&M

The obligation of above mentioned activities including incurring major maintenance is with the sub-contractor. The sub-contractor i.e. DBL is expected to incur at its own cost and expenses to undertake the responsibilities of the operation and maintenance of the project including major maintenance and repairs. In lieu of the above services, the SPVs along with its immediate holding company shall be responsible to provide payment to the sub-contractor as per the schedule or mechanism agreed as per the individual concession agreements. I have relied on the details provided by the Investment Manager in relation to the routine

operating and maintenance expenses as well as the major maintenance and repairs expenses for the projected period.

6.2.7. Defect Liability Payments:

As per the respective EPC Agreements between the SPVs and DBL, DBL has provided security deposits to the SPVs in relation to the expected performance guarantee of the Major wear & tear on the project road in relation to the SPVs. This security deposit is expected to be paid back to DBL based on its performance of conducting and incurring the routine O&M and MMR activities for the SPVs. Accordingly, the outflows pertaining to the above security deposits have been considered during the projected period.

- 6.2.8. Depreciation and Amortization: For the purpose of corporate tax calculation, the toll collection rights or the financial rights (intangible assets) of the SPVs are being amortized using straight line method. Under this method, the carrying value of the toll collection rights or the financial rights are amortized in the proportion of balance useful life of the concessionaire period. However for DAAHL, DGKHL, DBSHL, DBBHL, DBCHL, DCBHL, DRSHL and DBNHL I have considered depreciation at the rate of 25% using written down value method as represented by the Investment Manager.
- 6.2.9. Capital Expenditure ("Capex"): As represented by the Investment Manager, regarding the maintenance Capex, the same has already been considered in the Operations & Maintenance expenditure and Major maintenance expenditure for the projected period and regarding the expansion Capex, the SPVs are not expected to incur any capex in the projected period.
- 6.2.10. Taxes: As per the discussions with the Investment Manager, taxes payable by the SPVs for the projected period shall be MAT rates or normal tax rates, whichever is beneficial. While projecting the tax numbers, 80-IA benefits under the Income Tax Act, 1961 has been considered wherever applicable to arrive at tax payable by the SPVs.

As per the discussion with the Investment Manager all the NHAI HAM SPVs except DAAHL, DGKHL, DSBHL, DBBHL, DBCHL, DCBHL, DRSHL are DBNHL are eligible for 80IA considering that the letter of allotment was signed before the sunset clause (i.e. 31st March 2017).

As per the discussions with the Investment Manager, for JDTL the company wish to continue with old tax regime till FY 30 and avail the benefits of additional depreciation, section 115 JB and section 80IA and thereafter shift to the new tax regime (the base tax rate of 22%) for the current valuation exercise.

6.2.11. Working Capital:

The Investment Manager has provided projected financial information on biannual basis for those SPVs and Associates where annuity payments are the material component of the revenue. The biannual period are based on the annuity dates of the respective SPVs and the Associates. The amount of O&M expenses payable to DBL by the SPVs on the basis of their respective O&M Agreements is also due and payable on the basis of the annuity amount and date on which annuities are received. Hence, for all the SPVs where annuity payments are material component of revenue, there are no receivables and payables estimated to be outstanding at their respective annuity dates during the biannually prepared projected period. Other working capital items outstanding as at the Valuation Date mainly represents the advance income tax, GST input tax (and cash) credit, receivable from NHAI/ State and payable to DBL, prepaid expenses, etc. that are separately adjusted in the calculation of the enterprise values of the SPVs. The Investment Manager has provided projected Working Capital information for all the SPVs. I have relied on the same.

For the Toll SPVs or toll revenues, all the routine expenses are expected to be met by the daily toll collections. Accordingly, I understand the working capital is expected to be stable and is not expected to vary drastically over a period of time. Hence, changes in working capital have been considered as an adjustment for its release or payment in the projected cash flows towards the end of the concession period.

6.3. Impact of Ongoing Material Litigation on Valuation

As on 31st March 2023, there are ongoing litigations and tax assessments as shown in Appendix 4A and 4B. As represented by the Investment Manager, the Sponsor would indemnify the Trust and its SPVs against any financial losses suffered or incurred in connection with any pending or threatened claims against the Trust made prior to the transfer of the assets to the Trust, hence no impact has been factored on the valuation of the SPVs.

6.4. Calculation of Weighted Average Cost of Capital for the SPVs

6.4.1. Cost of Equity:

Cost of Equity (CoE) is a discounting factor to calculate the returns expected by the equity holders depending on the perceived level of risk associated with the business and the industry in which the business operates.

For this purpose, I have used the Capital Asset Pricing Model (CAPM), which is a commonly used model to determine the appropriate cost of equity for the SPVs.

K(e) = Rf + [ERP* Beta] + CSRP

Wherein:

K(e) = cost of equity

Rf = risk free rate

ERP = Equity Risk Premium

Beta = a measure of the sensitivity of assets to returns of the overall market

CSRP = Company Specific Risk Premium (In general, an additional company-specific risk premium will be added to the cost of equity calculated pursuant to CAPM).

For valuation exercise, I have arrived at adjusted cost of equity of the SPVs based on the above calculation (Refer Appendix 2).

6.4.2. Risk Free Rate:

I have applied a risk free rate of return of 7.17% on the basis of the zero coupon yield curve as on 31st March 2023 for government securities having a maturity period of 10 years, as quoted on the website of Clearing Corporation of India Limited ("**CCIL**").

6.4.3. Equity Risk Premium ("ERP"):

Equity Risk Premium is a measure of premium that investors require for investing in equity markets rather than bond or debt markets. The equity risk premium is estimated based on consideration of historical realised returns on equity investments over a risk-free rate as represented by 10 year government bonds. Based on the aforementioned, a 7% equity risk premium for India is considered appropriate.

6.4.4. **Beta:**

Beta is a measure of the sensitivity of a company's stock price to the movements of the overall market index. In the present case, I find it appropriate to consider the beta of companies in similar business/ industry to that of the SPVs for an appropriate period.

For the valuation of the NHAI HAM SPVs, State ATM SPVs and State AM SPVs, I find it appropriate to consider the beta of MEP Infrastructure Developers Limited, Bharat Road Network Limited and IRB InvIT Fund for an appropriate period. The beta so arrived, is further adjusted based on advantageous factors of mentioned SPVs like completion of projects, revenue certainty, past collection trend, lack of execution uncertainty etc. to arrive at the adjusted unlevered beta appropriate to the SPV

I have further unlevered the beta of such companies based on market debt-equity of the respective company using the following formula:

Unlevered Beta = Levered Beta / [1 + (Debt / Equity) *(1-T)]

Further I have re-levered it based on debt-equity at 70:30 based on the industry Debt: Equity ratio of annuity based road DBFOT/BOT projects using the following formula:

Re-levered Beta = Unlevered Beta * [1 + (Debt / Equity) *(1-T)]

Accordingly, as per above, I have arrived at re-levered betas of the SPVs. (Refer Appendix 2)

For the valuation of the Toll SPVs, I find it appropriate to consider the beta of Ashoka Buildcon Limited and IRB Infrastructure Developers Limited for an appropriate period.

I have further unlevered the beta of such companies based on market debt-equity of the respective company using the following formula:

Unlevered Beta = Levered Beta / [1 + (Debt / Equity) *(1-T)]

Further I have re-levered it based on debt-equity at 50:50 based on the industry Debt: Equity ratio of a road toll based BOT/DBFOT projects using the following formula:

Re-levered Beta = Unlevered Beta * [1 + (Debt / Equity) *(1-T)]

Accordingly, as per above, I have arrived at re-levered betas of the SPVs. (Refer Appendix 2)

6.4.5. Company Specific Risk Premium ("CSRP"):

Discount Rate is the return expected by a market participant from a particular investment and shall reflect not only the time value of money but also the risk inherent in the asset being valued as well as the risk inherent in achieving the future cash flows. In the present case, considering the counter-party risk for certain SPVs and Associates, considering the length of the explicit period for the Toll SPVs, and basis my discussion with Investment Manager, I found it appropriate to consider the following CSRPs:

Sr. No.	SPV/	CSRP
31. NO.	Associate	CORP
1	DLSHL	0.0%
2	DKZHL	0.0%
3	DYWHL	0.0%
4	DTAHL	0.0%
5	DWBHL	0.0%
6	DMYHL	0.0%
7	DGKHL	0.0%
8	DBBHL	0.0%
9	DAAHL	0.0%
10	DSBHL	0.0%
11	DBCHL	0.0%
12	DCBHL	0.0%
13	DRSHL	0.0%
14	DBNHL	0.0%
15	DAVTL	0.5%
16	DBSTL	0.5%
17	DHDTL	0.5%
18	DSSTL	0.5%
19	Sitamau	0.5%
20	DMSTL	0.5%
21	DUNTL	0.5%
22	DSBTL	0.5%
23	DPRTL	0.5%
24	DTNTL	0.5%
25	DNMTL	0.5%
26	DBDTL	0.5%
27	DJSTL	0.5%
28	DMHTL	0.5%
29	DHPTL	0.5%
30	DHRTL	0.5%
31	JDTL	1.0%
32	SUIPL	1.0%

6.4.6. **Cost of Debt:**

The calculation of Cost of Debt post-tax can be defined as follows:

 $K(d) = K(d) \text{ pre-tax }^* (1 - T)$

Wherein:

K(d) = Cost of debt

T = tax rate as applicable

For the current valuation exercise, pre-tax cost of debt has been considered on the basis of available details and representation provided by the Investment Manager.

Further, the Investment Manager has represented to me that the current cost of debt at the Trust level is not expected to increase significantly even for any change in the Debt: Equity ratio upto the targeted Debt: Equity.

6.4.7. Weighted Average Cost of Capital (WACC):

The discount rate, or the WACC, is the weighted average of the expected return on equity and the cost of debt. The weight of each factor is determined based on the company's optimal capital structure.

Formula for calculation of WACC:

WACC = [K(d) * Debt / (Debt + Equity)] + [K(e) * (1 - Debt / (Debt + Equity))]

Accordingly, as per above, I have arrived the WACC for the explicit period of the SPVs. (Refer Appendix 2 for detailed workings).

6.5. At the end of the agreed concession period, the rights in relation to the underlying assets, its operations, the obligation to maintain the road and the right to collect tolls from the vehicles using the road revert to the government authority that granted the concession by the SPVs. Hence, SPVs are not expected to generate cash flow after the expiry of their respective concession agreements. Accordingly, I found it appropriate not to consider terminal period value, which represents the present value at the end of explicit forecast period of all subsequent cash flows to the end of the life of the asset or into perpetuity if the asset has an indefinite life, in this valuation exercise.

<<This space is intentionally left blank>>

7. Valuation Conclusion

- 7.1. The current valuation has been carried out based on the discussed valuation methodology explained herein earlier. Further, various qualitative factors, the business dynamics and growth potential of the business, having regard to information base, management perceptions, key underlying assumptions and limitations were given due consideration.
- 7.2. I have been represented by the Investment Manager that there is no potential devolvement on account of the contingent liability as of valuation date; hence no impact has been factored in to arrive at fair EV of the SPVs.
- 7.3. Based on the above analysis, the fair EV as on the Valuation Date of the SPVs is as mentioned below:

	Explicit	Projection period	
SPVs	End Date	Balance Period	Fair Enterprise Value (INR Mn)
DLSHL	27 April 2034	~11 Years 1 Months	10,106
DKZHL	19 March 2035	~11 Years 0 Months	3,985
DYWHL	29 July 2034	~11 Years 4 Months	3,791
DTAHL	16 November 2034	~11 Years 8 Months	3,568
DWBHL	18 November 2034	~11 Years 8 Months	4,449
DMYHL	19 May 2035	~12 Years 2 Months	4,861
DGKHL	29 October 2036	~13 Years 7 Months	4,138
DAAHL	17 November 2036	~13 Years 8 Months	9,697
DBBHL	14 July 2034	~11 Years -32 Months	4,699
DSBHL	22 April 2037	~14 Years 1 Months	6,453
DBCHL	13 December 2035	~12 Years -15 Months	3,126
DAVTL	26 July 2027	~4. Years 4 Months	375
DBSTL	12 May 2028	~5. Years 1 Months	1,469
DHDTL	06 March 2030	~6. Years -1 Months	583
DSSTL	25 March 2026	~2. Years 0 Months	480
Sitamau	28 March 2026	~2. Years 0 Months	226
DMSTL	15 May 2026	~3. Years 2 Months	487
DUNTL	15 May 2027	~4. Years 2 Months	673
DSBTL	09 June 2025	~2. Years 2 Months	201
DPRTL	30 March 2030	~7. Years 0 Months	1,797
DTNTL	26 May 2028	~5. Years 2 Months	787
DNMTL	03 July 2026	~3. Years 3 Months	849
DBDTL	30 March 2027	~4 Years 0 Months	528
DJSTL	09 May 2027	~4. Years 1 Months	684
DMHTL	28 September 2026	~3. Years 6 Months	631
DHPTL	28 September 2026	~3. Years 6 Months	1,036
DHRTL	28 September 2026	~3. Years 6 Months	767
JDTL	06 September 2042	~19 Years 5 Months	19,696
SUIPL	30 March 2033	~10 Years 0 Months	274
Total			90,419

7.4. Based on the above analysis, the fair EV as on the Valuation Date of the Associates is as mentioned below:

	Explicit l	Projection period	
Associates	End Date	Balance Period	Fair Enterprise Value (INR Mn)
DCBHL	23 July 2037	~14 Years 4 Months	7,966
DRSHL	09 November 2037	~14 Years 7 Months	6,144
DBNHL	10 December 2037	~14 Years 8 Months	12,429
Total			26,539

(Refer Appendix 1 for detailed workings)

- 7.5. EV is described as the total value of the equity in a business plus the value of its debt and debt related liabilities, minus any cash or cash equivalents to meet those liabilities.
- 7.6. The fair EV of the SPVs and Associates is estimated using DCF method. The valuation requires Investment Manager to make certain assumptions about the model inputs including forecast cash flows, discount rate, and credit risk.
- 7.7. Valuation is based on estimates of future financial performance or opinions, which represent reasonable expectations at a particular point of time, but such information, estimates or opinions are not offered as predictions or as assurances that a particular level of income or profit will be achieved, a particular event will occur or that a particular price will be offered or accepted. Actual results achieved during the period covered by the prospective financial analysis will vary from these estimates and the variations may be material.
- 7.8. Accordingly, I have conducted sensitivity analysis on certain model inputs, the results of which are as indicated below:
 - 1. Weighted Average Cost of Capital (WACC) by increasing / decreasing it by 1.0%;
 - 2. Expenses by increasing / decreasing it by 20%

1. Fair Enterprise Valuation Range based on WACC parameter (1.0%)

							INR Mn
Sr. No.	SPVs	WACC +1.0%	EV	Base WACC	EV	WACC -1.0%	EV
1	DLSHL	8.90%	9,684	7.90%	10,106	6.90%	10,561
2	DKZHL	8.88%	3,812	7.88%	3,985	6.88%	4,171
3	DYWHL	8.94%	3,625	7.94%	3,791	6.94%	3,970
4	DTAHL	8.93%	3,413	7.93%	3,568	6.93%	3,735
5	DWBHL	8.88%	4,264	7.88%	4,449	6.88%	4,649
6	DMYHL	8.90%	4,652	7.90%	4,861	6.90%	5,087
7	DGKHL	8.84%	3,971	7.84%	4,138	6.84%	4,320
8	DAAHL	8.65%	9,297	7.65%	9,697	6.65%	10,129
9	DBBHL	8.81%	4,506	7.81%	4,699	6.81%	4,908
10	DSBHL	8.76%	6,181	7.76%	6,453	6.76%	6,747
11	DBCHL	8.97%	3,002	7.97%	3,126	6.97%	3,259
12	DAVTL	9.41%	368	8.41%	375	7.41%	383
13	DBSTL	9.38%	1,437	8.38%	1,469	7.38%	1,503
14	DHDTL	9.23%	566	8.23%	583	7.23%	601
15	DSSTL	9.33%	472	8.33%	480	7.33%	488
16	Sitamau	9.50%	222	8.50%	226	7.50%	229
17	DMSTL	9.42%	481	8.42%	487	7.42%	494
18	DUNTL	9.43%	661	8.43%	673	7.43%	686
19	DSBTL	9.70%	199	8.70%	201	7.70%	204
20	DPRTL	9.33%	1,740	8.33%	1,797	7.33%	1,857
21	DTNTL	9.39%	770	8.39%	787	7.39%	806
22	DNMTL	9.46%	835	8.46%	849	7.46%	862
23	DBDTL	9.46%	517	8.46%	528	7.46%	539
24	DJSTL	9.53%	672	8.53%	684	7.53%	697
25	DMHTL	9.52%	617	8.52%	631	7.52%	646
26	DHPTL	9.57%	1,014	8.57%	1,036	7.57%	1,058
27	DHRTL	9.53%	750	8.53%	767	7.53%	785
28	JDTL	10.75%	18,189	9.75%	19,696	8.75%	21,396
29	SUIPL	11.02%	262	10.02%	274	9.02%	286
Total	of all SPVs		86,180		90,419		95,060

INR Mn

Sr. No.	Associates	WACC EV Base WACC		EV WAC		EV		
31. NO.	ASSOCIATES	+1.0%	0%		LV	-1.0%		
1	DCBHL	8.83%	7,609	7.83%	7,966	6.83%	8,356	
2	DRSHL	8.86%	5,863	7.86%	6,144	6.86%	6,448	
3	DBNHL	8.91%	11,870	7.91%	12,429	6.91%	13,037	
Total of	all Associates		25,341		26,539		27,841	

2. Fair Enterprise Valuation Range based on Expense parameter (20%)

				INR Mn
Sr. No.	SPVs	EV at Expenses +20.0%	EV at Base	EV at Expenses -20.0%
1	DLSHL	9,748	Expenses 10,106	10,464
2	DKZHL	3,718	3,985	4,251
3	DYWHL	3,388	3,791	4,192
4	DTAHL	3,265	3,568	3,866
5	DWBHL	4,080	4,449	4,818
6	DMYHL	4,453	4,861	5,268
7	DGKHL	4,011	4,138	4,265
8	DAAHL	9,468	9,697	9,925
9	DBBHL	4,545	4,699	4,851
10	DSBHL	6,326	6,453	6,579
11	DBCHL	2,956	3,126	3,296
12	DAVTL	360	375	391
13	DBSTL	1,404	1,469	1,535
14	DHDTL	543	583	623
15	DSSTL	459	480	501
16	Sitamau	216	226	236
17	DMSTL	461	487	513
18	DUNTL	649	673	698
19	DSBTL	189	201	214
20	DPRTL	1,742	1,797	1,852
21	DTNTL	747	787	828
22	DNMTL	809	849	888
23	DBDTL	504	528	552
24	DJSTL	643	684	725
25	DMHTL	538	631	718
26	DHPTL	927	1,036	1,139
27	DHRTL	668	767	860
28	JDTL	18,805	19,696	20,587
29	SUIPL	252	274	295
Total o	f all SPVs	85,874	90,419	94,932

				INR Mn
Sr. No.	SPVs	EV at Expenses +20.0%	EV at Base Expenses	EV at Expenses -20.0%
1	DCBHL	7,755	7,966	8,176
2	DRSHL	5,972	6,144	6,305
3	DBNHL	12,242	12,429	12,615
Total of a	II Associates	25,969	26,539	27,096

The above represents reasonable range of fair enterprise valuation of the SPVs and the Associates.

<<This space is intentionally left blank>>

8. Additional Procedures to be complied with in accordance with InvIT regulations

Scope of Work

8.1. The Schedule V of the SEBI InvIT Regulations prescribes the minimum set of mandatory disclosures to be made in the valuation report. In this reference, the minimum disclosures in valuation report may include following information as well, so as to provide the investors with the adequate information about the valuation and other aspects of the underlying assets of the InvIT.

The additional set of disclosures, as prescribed under Schedule V of InvIT Regulations, to be made in the valuation report of the SPVs are as follows:

- List of one-time sanctions/approvals which are obtained or pending;
- · List of up to date/overdue periodic clearances;
- Statement of assets:
- Estimates of already carried as well as proposed major repairs and improvements along with estimated time of completion;
- Revenue pendencies including local authority taxes associated with SPV/ Associate and compounding charges, if any;
- On-going material litigations including tax disputes in relation to the assets, if any;
- Vulnerability to natural or induced hazards that may not have been covered in town planning/ building control.

Limitations

- 8.2. This Report is based on the information provided by the representatives of the Investment Manager. The exercise has been restricted and kept limited to and based entirely on the documents, records, files, registers and information provided to me. I have not verified the information independently with any other external source.
- 8.3. I have assumed the genuineness of all signatures, the authenticity of all documents submitted to me as original, and the conformity of the copies or extracts submitted to me with that of the original documents.
- 8.4. I have assumed that the documents submitted to me by the representatives of Investment Manager in connection with any particular issue are the only documents related to such issue.
- 8.5. I have reviewed the documents and records from the limited perspective of examining issues noted in the scope of work and I do not express any opinion as to the legal or technical implications of the same.

Analysis of Additional Set of Disclosures for the SPVs

A. List of one-time sanctions/approvals which are obtained or pending:

As informed by the Investment Manager there are no applications for government sanctions/licenses obtained by the SPVs related to the Road for which approval is pending as on 31st March 2023. The list of such sanctions/ approvals obtained by the SPVs till 31st March 2023 is provided in Appendix 3.1 to Appendix 3.24. For 4 SPVs viz. DBL Hassan Periyapatna Tollways Limited, DBL Mundargi Harapanahalli Tollways Limited, DBL Hirekerur Ranibennur Tollways Limited and DBL Kalmath Zarap Highways Limited, I was provided with the supplementary agreements entered with the respective Concessioning authorities, which stated that all listed approvals therein are in place. It is to be noted that I was not provided with documents to verify these approvals. Also, for few SPVs, I was not provided with any / complete set of documents. However, all the SPVs have received PCOD/COD and the SPVs have also started receiving annuity payments.

B. <u>List of up to date/ overdue periodic clearances:</u>

The Investment Manager has confirmed that the SPVs are not required to take any periodic clearances and hence there are no up to date/ overdue periodic clearances as on 31st March 2023.

C. Statement of assets included:

The details of assets of the SPVs as at 31st March 2023 are as mentioned below:

					INR Mn
Sr. No.	SPVs	Net Fixed Assets	Net Intangible Assets	Other Non - Current Assets	Current Assets
1	DLSHL	-	-	7,491	1,787
2	DKZHL	-	-	2,759	481
3	DYWHL	-	-	2,600	693
4	DTAHL	-	-	2,439	758
5	DWBHL	-	-	2,961	927
6	DMYHL	-	-	3,085	906
7	DGKHL	-	-	3,305	752
8	DAAHL	-	-	7,565	1,817
9	DBBHL	1	-	3,780	752
10	DSBHL	-	-	4,483	1,161
11	DBCHL	-	-	2,729	649
12	DAVTL	0	37	317	66
13	DBSTL	-	522	1,142	156
14	DHDTL	-	74	549	66
15	DSSTL	0	28	371	242
16	Sitamau	1	59	140	93
17	DMSTL	-	79	393	113
18	DUNTL	-	40	570	94
19	DSBTL	-	49	145	82
20	DPRTL	-	328	1,313	323
21	DTNTL	-	63	690	94
22	DNMTL	(0)	-	797	241
23	DBDTL	-	-	488	226
24	DJSTL	-	-	696	123
25	DMHTL	-	-	683	186
26	DHPTL	-	-	1,036	320
27	DHRTL	-	-	841	223
28	JDTL	2	6,606	-	163
29	SUIPL	0	176	24	8
	Total	4	8,060	53,393	13,504

Source: Investment Manager

The details of assets of the Associates as at 31st March 2023 are as mentioned below:

					INR Mn
Sr. No.	SPVs	Net Fixed Assets	Net Intangible Assets	Other Non - Current Assets	Current Assets
12	DCBHL	-	-	6,050	1,364
13	DRSHL	-	-	3,690	805
14	DBNHL	1	-	9,359	1,861
	Total	0.58	-	19,099.22	4,029.82

Source: Investment Manager

D. <u>Estimates of already carried as well as proposed major repairs and improvements along with estimated time of completion:</u>

I have been informed that maintenance is regularly carried out by DBL on behalf of the SPVs in order to maintain the working condition of the assets.

Major Maintenance & Repairs to be incurred by the SPVs and Associated (Refer Note 1)

INR Mn

SPVs	FY 23	FY 24	FY 25	FY 26	FY 27	FY 28	FY 29	FY 30	FY 31	FY 32	FY 33	FY 34	FY 35	FY 36	FY 37	FY 38	FY 39	FY 40	FY 41	FY 42	FY 43
DLSHL	-		-	-		-	-	-	-	-	-	-	-	-	-	-	-	-		-	-
DKZHL	_	_	_			_	_	_	_	_	_	_		_	_		_	_	_	_	
DYWHL	-	-	-	-	-	-	-	-	-	-	-	-	-	-	-	-	-	-	-	-	
DTAHL	-	-	-	-	-	-	-	-	-	-	-	-	-	-	-	-	-	-	-	-	-
DWBHL	-	-	-	-	-	-	-	-	-	-	-	-	-	-	-	-	-	-	-	-	-
DMYHL	-	-	-	-	-	-	-	-	-	-	-	-	-	-	-	-	-	-	-	-	-
DGKHL	-	-	-	-	-	-	479	-	-	-	-	-	630	-	-	-	-	-	-	-	-
DAAHL	-	-	-	-	-	-	623	-	-	-	-	-	-	820	-	-	-	-	-	-	-
DBBHL	-	-	-	-	-	-	559	-	-	-	-	-	736	-	-	-	-	-	-	-	-
DSBHL	-	-	-	-	-	-	177	177	-	-	-	-	233	233	-	-	-	-	-	-	-
DBCHL	-	-	-	-	600	-	-	-	-	-	-	789	-	-	-	-	-	-	-	-	-
DCBHL	-	-	-	-	-	571	571	-	-	-	-	-	752	752	-	-	-	-	-	-	-
DRSHL	-	-	-	-	-	-	77	-	-	-	-	-	-	102	-	-	-	-	-	-	-
DBNHL	-	-	-	-	-	-	1,135	-	-	-	-	-	-	1,494	-	-	-	-	-	-	-
DAVTL	-	-	-	-	-	-	-	-	-	-	-	-	-	-	-	-	-	-	-	-	-
DBSTL	-	-	-	-	-	-	-	-	-	-	-	-	-	-	-	-	-	-	-	-	-
DHDTL	-	-	-	-	-	-	-	-	-	-	-	-	-	-	-	-	-	-	-	-	-
DSSTL	-	-	-	-	-	-	-	-	-	-	-	-	-	-	-	-	-	-	-	-	-
Sitamau	-	-	-	-	-	-	-	-	-	-	-	-	-	-	-	-	-	-	-	-	-
DMSTL	-	-	-	-	-	-	-	-	-	-	-	-	-	-	-	-	-	-	-	-	-
DUNTL	-	-	-	-	-	-	-	-	-	-	-	-	-	-	-	-	-	-	-	-	-
DSBTL	-	-	-	-	-	-	-	-	-	-	-	-	-	-	-	-	-	-	-	-	-
DPRTL	-	-	-	-	-	-	-	-	-	-	-	-	-	-	-	-	-	-	-	-	-
DTNTL	-	-	-	-	-	-	-	-	-	-	-	-	-	-	-	-	-	-	-	-	-
DNMTL	-	-	-	-	-	-	-	-	-	-	-	-	-	-	-	-	-	-	-	-	-
DBDTL	-	-	-	-	-	-	-	-	-	-	-	-	-	-	-	-	-	-	-	-	-
DJSTL	-	-	-	-	-	-	-	-	-	-	-	-	-	-	-	-	-	-	-	-	-
DMHTL	90	184	94	-	-	-	-	-	-	-	-	-	-	-	-	-	-	-	-	-	-
DHPTL	98	201	103	-	-	-	-	-	-	-	-	-	-	-	-	-	-	-	-	-	-
DHRTL	95	194	100	-	-	-	-	-	-	-	-	-	-	-	-	-	-	-	-	-	-
JDTL	-	-	-	-	-	-	-	-	-	-	-	-	-	-	-	-	-	-	-	-	-
SUIPL	-	-	-	-	-	-	-	-	-	-	-	-	-	-	-	-	-	-	-	-	-

Source: Investment Manager

Note 1:

In the present case, all the SPVs and the Associates have entered into the O&M agreement with the Project Manager of InvIT and Dilip Buildcon Limited for the operations and maintenance services of the SPVs. As per the O&M Contract, I understand from the Investment Manager that DBL would be interalia responsible for incurring expenses related all repairs, replacements, reconstruction, reinstatement, improvement, general and major maintenance costs and all other expenditure required to be incurred under the applicable laws, applicable permits or the concession agreement in connection with the O&M. Accordingly, the obligation of incurring major maintenance is with the O&M contractor. The contractor i.e. DBL is expected to incur at its own cost and expenses to undertake the responsibilities of the operation and maintenance of the project including major maintenance and repairs.

As represented to us by the Investment Manager, all the SPVs except for DGKHL, DAAHL, DBBHL, DSBHL, DMHTL, DHPTL, DHRTL and JDTL, the amount payable as operating and maintenance (including Major Maintenance) expenses as per the individual schedule of the respective O&M contract, is the only amount payable by the SPVs to the contractor i.e. DBL in relation to the routine O&M costs as well as major maintenance and repairs costs. The amount payable as operating and maintenance expenses as per the individual schedule of the respective O&M agreement have been considered as part of the operating expenses. Accordingly, the costs attributable towards the major maintenance and repairs for all the SPVs except for DGKHL, DAAHL, DBBHL, DSBHL, DMHTL, DHPTL, DHRTL and JDTL is disclosed as Nil.

E. Revenue pendencies including local authority taxes associated with InvIT asset and compounding charges, if any:

Investment Manager has informed me that there are no material dues including local authority taxes (such as Municipal Tax, Property Tax, etc.) pending to be payable to the government authorities with respect to the SPVs (InvIT assets).

F. On-going material litigations including tax disputes in relation to the assets, if any:

As informed by the Investment Manager, the status of arbitration matters and status of tax assessments are updated in Appendix 4A and 4B respectively. I have noted that majority of the cases are filed by the SPVs against various entities:

Particulars	Number of Cases filed by SPVs	Number of Cases filed against SPVs
Litigations	0	0
Arbitrations	15	3

Investment Manager has informed us that it expects majority of the cases to be settled in favour of the SPVs. Further, Investment Manager has informed us that majority of the cases are having low to medium risk and accordingly no material outflow is expected against the litigations. As represented by the Investment Manager, DBL would indemnify the SPVs against any financial losses suffered or incurred in connection with any pending or threatened claims against the SPVs.

G. <u>Vulnerability to natural or induced hazards that may not have been covered in town planning/</u>building control:

Investment Manager has confirmed to me that there are no such natural or induced hazards which have not been considered in town planning/ building control.

9. Sources of Information

For the purpose of undertaking this valuation exercise, I have relied on the following sources of information provided by the Investment Manager:

- 9.1. Audited financial statements of the SPVs/ Associates for year ended 31st March 2019, 31st March 2020, 31st March 2021 and 31st March 2022;
- 9.2. Provisional financial statements of the SPVs/ Associates for period ended 31st March 2023;
- 9.3. Projected financial information for the remaining project life for each of the SPVs and the Associates;
- 9.4. Details of projected Major Maintenance & Repairs (MMR) and Capital Expenditure (Capex);
- 9.5. Traffic Study Projection Report dated 27th January 2021 prepared by M/s Ramboll India Private Limited for JDTL;
- 9.6. Details of brought forward losses and MAT credit (as per Income Tax Act) of the SPVs/ Associates as at 31st March 2023;
- 9.7. Details of Written Down Value (WDV) (as per Income Tax Act) of assets as at 31st March 2023;
- 9.8. Concession Agreement of each of the SPVs/ Associate with respective authority;
- 9.9. Operation & Maintenance Subcontract Agreement entered for each of the SPVs/ Associate with DBL;
- 9.10. List of licenses / approvals, details of tax litigations, civil proceeding and arbitrations of the SPVs/ Associate;
- 9.11. Shareholding pattern as on 31st March 2023 of the SPVs and other entities mentioned in this Report;
- 9.12. Management Representation Letter by the Investment Manager dated 5th May 2023;
- 9.13. Relevant data and information about the SPVs and the Associate provided to us by the Investment Manager either in written or oral form or in the form of soft copy;
- 9.14. Information provided by leading database sources, market research reports and other published data.

The information provided to me by the Investment Manager in relation to the SPVs and the Associate included but not limited to historical financial statements, forecasts/projections, other statements and assumptions about future matters like forward-looking financial information prepared by the Investment Manager. The forecasts and projections as supplied to me are based upon assumptions about events and circumstances which are yet to occur.

I have not tested individual assumptions or attempted to substantiate the veracity or integrity of such assumptions in relation to the forward-looking financial information, however, I have made sufficient enquiries to satisfy myself that such information has been prepared on a reasonable basis.

Notwithstanding anything above, I cannot provide any assurance that the forward looking financial information will be representative of the results which will actually be achieved during the cash flow forecast period.

Further, considering the current crisis in relation to COVID-19 in India and across the globe, I have been informed by the Investment Manager, that the forecasts / projections provided for the valuation exercises are prepared after reasonably evaluating and incorporating the impact of outbreak of COVID-19 pandemic as per prevalent conditions as on date, if any.

10. Exclusions and Limitations

- 10.1. My Report is subject to the limitations detailed hereinafter. This Report is to be read in totality, and not in parts, in conjunction with the relevant documents referred to herein.
- 10.2. Valuation analysis and results are specific to the purpose of valuation and is not intended to represent value at any time other than the valuation date of 31st March 2023 ("Valuation Date") mentioned in the Report and as per agreed terms of my engagement. It may not be valid for any other purpose or as at any other date. Also, it may not be valid if done on behalf of any other entity.
- 10.3. This Report, its contents and the results are specific to (i) the purpose of valuation agreed as per the terms of my engagements; (ii) the Valuation Date and (iii) are based on the financial information of the SPVs/ Associate till 31st March 2023. The Investment Manager has represented that the business activities of the SPVs have been carried out in normal and ordinary course between 31st March 2023 and the Report Date and that no material changes have occurred in the operations and financial position between 31st March 2023 and the Report date.
- 10.4. I have been informed by the Investment Manager, that the forecasts / projections provided for the valuation exercises are prepared after reasonably evaluating and incorporating the impact of outbreak of COVID-19 pandemic as per prevalent conditions as on date, if any. The estimates and judgement made by the Investment Manager, could vary on future developments, including, among other things, any new information concerning the impact created by the COVID-19 pandemic on the economy and consequent effect on the business. The Investment Manager continues to monitor any material changes to future economic conditions, which will be given effect, where relevant, in the respective future period. Accordingly, I would recommend a degree of caution to the values arrived under current circumstances.
- 10.5. I have been informed by the Investment Manager that there will be limited impact of the on-going COVID-19 pandemic outbreak on the operations of the SPVs/ Associates and the projections provided to me are after considering the same. The mitigation in the spread of COVID-19 and commencement of vaccination process has led to relaxation of restrictions and consequent opening up of the economy. Accordingly, the impact assessment of COVID-19 is a continuing process given the uncertainties associated with its nature and durations.
- 10.6. The scope of my assignment did not involve me performing audit tests for the purpose of expressing an opinion on the fairness or accuracy of any financial or analytical information that was provided and used by me during the course of my work. The assignment did not involve me to conduct the financial or technical feasibility study. I have not done any independent technical valuation or appraisal or due diligence of the assets or liabilities of the SPVs or any of other entity mentioned in this Report and have considered them at the value as disclosed by the SPVs in their regulatory filings or in submissions, oral or written, made to me.
- 10.7. In addition, I do not take any responsibility for any changes in the information used by me to arrive at my conclusion as set out herein which may occur subsequent to the date of my Report or by virtue of fact that the details provided to me are incorrect or inaccurate.
- 10.8. I have assumed and relied upon the truth, accuracy and completeness of the information, data and financial terms provided to me or used by me; I have assumed that the same are not misleading and do not assume or accept any liability or responsibility for any independent verification of such information or any independent technical valuation or appraisal of any of the assets, operations or liabilities of the SPVs or any other entity mentioned in the Report. Nothing has come to my knowledge to indicate that the material provided to me was misstated or incorrect or would not afford reasonable grounds upon which to base my Report.

- 10.9. This Report is intended for the sole use in connection with the purpose as set out above. It can however be relied upon and disclosed in connection with any statutory and regulatory filing in connection with the provision of SEBI InvIT Regulations. However, I will not accept any responsibility to any other party to whom this Report may be shown or who may acquire a copy of the Report, without my written consent.
- 10.10. It is clarified that this Report is not a fairness opinion under any of the stock exchange/ listing regulations. In case of any third party having access to this Report, please note this Report is not a substitute for the third party's own due diligence/ appraisal/ enquiries/ independent advice that the third party should undertake for his purpose.
- 10.11. Further, this Report is necessarily based on financial, economic, monetary, market and other conditions as in effect on, and the information made available to me or used by me up to, the date hereof. Subsequent developments in the aforementioned conditions may affect this Report and the assumptions made in preparing this Report and I shall not be obliged to update, revise or reaffirm this Report if information provided to me changes.
- 10.12. This Report is based on the information received from the sources as mentioned in Section 9 of this Report and discussions with the Investment Manager. I have assumed that no information has been withheld that could have influenced the purpose of my Report.
- 10.13. Valuation is not a precise science and the conclusions arrived at in many cases may be subjective and dependent on the exercise of individual judgment. There is, therefore, no indisputable single value. I have arrived at an indicative EV based on my analysis. While I have provided an assessment of the value based on an analysis of information available to me and within the scope of my engagement, others may place a different value on this business.
- 10.14. Any discrepancies in any table / appendix between the total and the sums of the amounts listed are due to rounding-off.
- 10.15. Valuation is based on estimates of future financial performance or opinions, which represent reasonable expectations at a particular point of time, but such information, estimates or opinions are not offered as predictions or as assurances that a particular level of income or profit will be achieved, a particular event will occur or that a particular price will be offered or accepted. Actual results achieved during the period covered by the prospective financial analysis will vary from these estimates and the variations may be material.
- 10.16. I do not carry out any validation procedures or due diligence with respect to the information provided/extracted or carry out any verification of the assets or comment on the achievability and reasonableness of the assumptions underlying the financial forecasts, save for satisfying ourselves to the extent possible that they are consistent with other information provided to me in the course of this engagement.
- 10.17. My conclusion assumes that the assets and liabilities of the SPVs, reflected in their respective latest balance sheets remain intact as of the Report date.
- 10.18. Whilst all reasonable care has been taken to ensure that the factual statements in the Report are accurate, neither myself, nor any of my associates, officers or employees shall in any way be liable or responsible either directly or indirectly for the contents stated herein. Accordingly, I make no representation or warranty, express or implied, in respect of the completeness, authenticity or accuracy of such factual statements. I expressly disclaim any and all liabilities, which may arise based upon the information used in this Report. I am not liable to any third party in relation to the issue of this Report.
- 10.19. The scope of my work has been limited both in terms of the areas of the business & operations which I have reviewed and the extent to which I have reviewed them. There may be matters, other

- than those noted in this Report, which might be relevant in the context of the transaction and which a wider scope might uncover.
- 10.20. For the present valuation exercise, I have also relied on information available in public domain; however the accuracy and timelines of the same has not been independently verified by me.
- 10.21. In the particular circumstances of this case, my liability (in contract or under any statute or otherwise) for any economic loss or damage arising out of or in connection with this engagement, however the loss or damage caused, shall be limited to the amount of fees actually received by me from the Investment Manager, as laid out in the engagement letter for such valuation work.
- 10.22. In rendering this Report, I have not provided any legal, regulatory, tax, accounting or actuarial advice and accordingly I do not assume any responsibility or liability in respect thereof.
- 10.23. This Report does not address the relative merits of investing in InvIT as compared with any other alternative business transaction, or other alternatives, or whether or not such alternatives could be achieved or are available.
- 10.24. I am not an advisor with respect to legal, tax and regulatory matters for the proposed transaction. No investigation of the SPVs' claim to title of assets has been made for the purpose of this Report and the SPVs' claim to such rights have been assumed to be valid. No consideration has been given to liens or encumbrances against the assets, beyond the loans disclosed in the accounts. Therefore, no responsibility is assumed for matters of a legal nature.
- 10.25. I have no present or planned future interest in the Trust, the Investment Manager or the SPVs and the fee for this Report is not contingent upon the values reported herein. My valuation analysis should not be construed as investment advice; specifically, I do not express any opinion on the suitability or otherwise of entering into any financial or other transaction with the Investment Manager or SPVs.
- 10.26. I have submitted the draft valuation report to the Trust and Investment Manager for confirmation of accuracy of the factual data used in my analysis and to prevent any error or inaccuracy in this Report.

10.27. Limitation of Liabilities

- i. It is agreed that, having regard to the RV's interest in limiting the personal liability and exposure to litigation of its personnel, the Sponsor, the Investment Manager and the Trust will not bring any claim in respect of any damage against any of RV personally.
- ii. In no circumstances RV shall be responsible for any consequential, special, direct, indirect, punitive or incidental loss, damages or expenses (including loss of profits, data, business, opportunity cost, goodwill or indemnification) in connection with the performance of the services whether such damages are based on breach of contract, tort, strict liability, breach of warranty, negligence, or otherwise, even if the Investment Manager had contemplated and communicated to RV the likelihood of such damages. Any decision to act upon the deliverables (including this Report) is to be made by the Investment Manager and no communication by RV should be treated as an invitation or inducement to engage the Investment Manager to act upon the deliverable(s).
- iii. It is clarified that the Investment Manager will be solely responsible for any delays, additional costs, or other liabilities caused by or associated with any deficiencies in their responsibilities, misrepresentations, incorrect and incomplete information including information provided to determine the assumptions.
- iv. RV will not be liable if any loss arises due to the provision of false, misleading or incomplete information or documentation by the Investment Manager.

10.28. Further, this Report is necessarily based on financial, economic, monetary, market and other conditions as in effect on, and the information made available to me or used by me up to, the date hereof. Subsequent developments in the aforementioned conditions may affect this Report and the assumptions made in preparing this Report and I shall not be obliged to update, revise or reaffirm this Report if information provided to me changes.

Yours faithfully,

S. Sundararaman

Registered Valuer

IBBI Registration No.: IBBI/RV/06/2018/10238 Asset Class: Securities or Financial Assets

Place: Chennai

UDIN: 23028423BGYWGQ7889

<<This space is intentionally left blank>>

Appendix 1 – Valuation of SPVs and Associates as on 31st March 2023

Abbreviations	Meaning
EBITDA	Operating Earnings Before Interest, Taxes, Depreciation and Amortization
MME	Actual Major Maintenance Expenses incurred during the year
Capex	Capital Expenditure
Wcap	Incremental Working Capital
FCFF	Free Cash Flow to the Firm
CAF	Cash Accrual Factor
DF	Discounting Factor
PVFCFF	Present value of Free Cash Flow to the Firm

<<This space is intentionally left blank>>

Appendix 1.1 - Valuation of DLSHL as on 31st March 2023 under the DCF Method

WACC	7.90%									INR Mn
Annuity Period Ended	Cash Receipt	Cash EBITDA	MMR	Capex	Wcap	Tax	FCFF	CAF	DF	PVFCFF
Apr-23	923	812	-	-	98	(138)	771	0.12	0.99	765
Oct-23	918	746	-	-	95	(119)	723	0.62	0.95	689
Apr-24	911	734	-	-	2	(114)	622	1.12	0.92	571
Oct-24	905	778	-	-	-	(110)	668	1.62	0.88	591
Apr-25	899	774	-	-	-	(105)	669	2.12	0.85	570
Oct-25	893	768	-	-	-	(101)	667	2.62	0.82	547
Apr-26	886	754	-	-	-	(95)	658	3.12	0.79	519
Oct-26	878	746	-	-	-	(91)	656	3.62	0.76	498
Apr-27	872	732	-	-	-	(85)	647	4.12	0.73	473
Oct-27	864	724	-	-	-	(80)	645	4.62	0.70	454
Apr-28	856	708	-	-	-	(73)	635	5.12	0.68	430
Oct-28	849	700	-	-	-	(68)	633	5.62	0.65	413
Apr-29	841	683	-	-	-	(60)	623	6.12	0.63	391
Oct-29	832	674	-	-	-	(55)	620	6.62	0.60	375
Apr-30	823	655	-	-	-	(47)	608	7.12	0.58	354
Oct-30	814	646	-	-	-	(40)	606	7.62	0.56	339
Apr-31	805	626	-	-	-	(32)	594	8.12	0.54	320
Oct-31	788	609	-	-	-	(25)	584	8.62	0.52	303
Apr-32	761	571	-	-	-	(15)	556	9.12	0.50	278
Oct-32	760	570	-	-	-	(8)	562	9.62	0.48	270
Apr-33	768	632	-	-	-	(10)	622	10.12	0.46	288
Oct-33	744	607	-	-	-	(2)	606	10.62	0.45	270
Apr-34	714	466	-	-	465	-	931	11.12	0.43	400
Enterprise Valu	ıe e									10,106

Appendix 1.2 - Valuation of DKZHL as on 31st March 2023 under the DCF Method

WACC	7.88%									INR Mn
Annuity Period Ended	Cash Receipt	Cash EBITDA	MMR	Capex	Wcap	Tax	FCFF	CAF	DF	PVFCFF
Sep-23	437	355	-	-	47	(73)	329	0.51	0.96	316
Mar-24	435	363	-	-	4	(72)	295	1.01	0.93	273
Sep-24	433	349	-	-	-	(60)	289	1.52	0.89	258
Mar-25	430	356	-	-	-	(60)	296	2.01	0.86	254
Sep-25	427	350	-	-	-	(58)	291	2.52	0.83	241
Mar-26	424	342	-	-	-	(53)	289	3.01	0.80	230
Sep-26	421	338	-	-	-	(51)	287	3.52	0.77	220
Mar-27	418	242	-	-	-	(33)	209	4.01	0.74	154
Sep-27	415	239	-	-	-	(31)	208	4.52	0.71	147
Mar-28	412	335	-	-	-	(46)	289	5.01	0.68	198
Sep-28	409	331	-	-	-	(44)	288	5.52	0.66	189
Mar-29	405	323	-	-	-	(40)	282	6.01	0.63	179
Sep-29	402	319	-	-	-	(38)	281	6.52	0.61	171
Mar-30	398	293	-	-	-	(31)	262	7.01	0.59	154
Sep-30	394	288	-	-	-	(28)	260	7.52	0.57	147
Mar-31	390	222	-	-	-	(13)	209	8.01	0.54	114
Sep-31	386	217	-	-	-	(10)	207	8.52	0.52	109
Mar-32	382	277	-	-	-	(18)	259	9.02	0.50	131
Sep-32	374	269	-	-	-	(14)	255	9.52	0.49	124
Mar-33	362	251	-	-	-	(9)	242	10.02	0.47	113
Sep-33	361	250	-	-	-	(5)	245	10.52	0.45	110
Mar-34	365	179	-	-	-	-	179	11.02	0.43	78
Sep-34	354	168	-	-	-	-	168	11.52	0.42	70
Mar-35	340	63	-	-	(49)	-	14	12.02	0.40	6
Enterprise Value	е									3,985

Appendix 1.3 - Valuation of DYWHPL as on 31st March 2023 under the DCF Method

WACC	7.94%									INR Mn
Annuity Period Ended	Cash Receipt	Cash EBITDA	MMR	Capex	Wcap	Tax	FCFF	CAF	DF	PVFCFF
Jul-23	491.87	382	-	-	(5)	(85)	292	0.37	0.97	283
Jan-24	488.95	327	-	-	-	(67)	260	0.87	0.94	243
Jul-24	485.76	307	-	-	-	(62)	245	1.37	0.90	220
Jan-25	482.31	303	-	-	-	(61)	243	1.88	0.87	210
Jul-25	479.29	291	-	-	-	(48)	243	2.37	0.83	203
Jan-26	475.97	291	-	-	-	(47)	244	2.88	0.80	196
Jul-26	472.34	361	-	-	-	(57)	304	3.37	0.77	235
Jan-27	468.42	357	-	-	-	(55)	302	3.88	0.74	225
Jul-27	464.90	279	-	-	-	(40)	239	4.37	0.72	171
Jan-28	461.05	275	-	-	-	(37)	238	4.88	0.69	164
Jul-28	456.86	290	-	-	-	(38)	252	5.38	0.66	167
Jan-29	453.04	286	-	-	-	(35)	252	5.88	0.64	160
Jul-29	448.85	260	-	-	-	(28)	232	6.38	0.61	143
Jan-30	444.29	255	-	-	-	(24)	231	6.88	0.59	137
Jul-30	439.36	289	-	-	-	(27)	262	7.38	0.57	149
Jan-31	434.78	285	-	-	-	(23)	262	7.88	0.55	143
Jul-31	429.78	241	-	-	-	(12)	229	8.38	0.53	121
Jan-32	420.85	232	-	-	-	(7)	225	8.88	0.51	114
Jul-32	406.74	100	-	-	-	-	100	9.38	0.49	49
Jan-33	406.07	100	-	-	-	-	100	9.88	0.47	47
Jul-33	410.41	303	-	-	-	(6)	297	10.38	0.45	134
Jan-34	397.58	290	-	-	-	-	290	10.88	0.44	126
Jul-34	381.79	183	-	-	173	-	357	11.38	0.42	149
Enterprise Value)									3,791

Appendix 1.4 – Valuation of DTAHL as on 31st March 2023 under the DCF Method

WACC	7.93%									INR Mn
Annuity Period Ended	Cash Receipt	Cash EBITDA	MMR	Capex	Wcap	Tax	FCFF	CAF	DF	PVFCFF
May-23	406	329	-	-	44	(69)	304	0.17	0.99	300
Nov-23	400	310	-	-	34	(68)	276	0.67	0.95	262
May-24	392	278	-	-	-	(52)	226	1.17	0.91	207
Nov-24	385	282	-	-	-	(52)	230	1.67	0.88	203
May-25	376	279	-	-	-	(50)	229	2.17	0.85	194
Nov-25	367	232	-	-	-	(41)	191	2.67	0.82	156
May-26	358	229	-	-	-	(39)	190	3.17	0.79	149
Nov-26	348	233	-	-	-	(35)	198	3.67	0.76	150
May-27	337	240	-	-	-	(33)	206	4.17	0.73	150
Nov-27	325	283	-	-	-	(39)	244	4.67	0.70	171
May-28	313	279	-	-	-	(37)	243	5.17	0.67	163
Nov-28	300	284	-	-	-	(36)	248	5.68	0.65	161
May-29	286	281	-	-	-	(34)	247	6.17	0.62	154
Nov-29	271	196	-	-	-	(16)	180	6.68	0.60	108
May-30	255	191	-	-	-	(13)	178	7.17	0.58	103
Nov-30	238	230	-	-	-	(18)	212	7.68	0.56	118
May-31	220	226	-	-	-	(14)	212	8.17	0.54	114
Nov-31	201	213	-	-	-	(10)	203	8.68	0.52	105
May-32	180	205	-	-	-	(6)	199	9.18	0.50	99
Nov-32	159	196	-	-	-	(3)	193	9.68	0.48	92
May-33	137	195	-	-	-	-	195	10.18	0.46	90
Nov-33	113	198	-	-	-	-	198	10.68	0.44	88
May-34	86	187	-	-	-	-	187	11.18	0.43	80
Nov-34	59	174	-	-	199	-	372	11.68	0.41	153
Enterprise Valu	ie									3,568

Appendix 1.5 – Valuation of DWBHL as on 31st March 2023 under the DCF Method

WACC	7.88%									INR Mn
Annuity Period Ended	Cash Receipt	Cash EBITDA	MMR	Capex	Wcap	Tax	FCFF	CAF	DF	PVFCFF
May-23	500	428	-	-	49	(86)	391	0.17	0.99	386
Nov-23	498	413	-	-	-	(84)	329	0.68	0.95	312
May-24	495	401	-	-	-	(70)	331	1.18	0.91	303
Nov-24	492	372	-	-	-	(64)	309	1.68	0.88	272
May-25	488	368	-	-	-	(62)	307	2.18	0.85	260
Nov-25	485	290	-	-	-	(47)	244	2.68	0.82	199
May-26	482	287	-	-	-	(45)	242	3.18	0.79	190
Nov-26	478	369	-	-	-	(57)	312	3.68	0.76	236
May-27	474	365	-	-	-	(55)	310	4.18	0.73	226
Nov-27	470	291	-	-	-	(40)	250	4.68	0.70	176
May-28	467	286	-	-	-	(37)	249	5.18	0.68	168
Nov-28	462	328	-	-	-	(41)	287	5.68	0.65	186
May-29	458	324	-	-	-	(38)	286	6.18	0.63	179
Nov-29	454	273	-	-	-	(27)	247	6.68	0.60	149
May-30	450	268	-	-	-	(23)	245	7.18	0.58	142
Nov-30	445	303	-	-	-	(26)	277	7.68	0.56	155
May-31	440	298	-	-	-	(22)	276	8.18	0.54	148
Nov-31	435	253	-	-	-	(11)	242	8.68	0.52	125
May-32	426	243	-	-	-	(6)	237	9.18	0.50	118
Nov-32	412	99	-	-	-	-	99	9.68	0.48	47
May-33	411	97	-	-	-	-	97	10.18	0.46	45
Nov-33	415	320	-	-	-	(6)	313	10.68	0.44	139
May-34	402	306	-	-	-	(1)	305	11.18	0.43	131
Nov-34	386	212	-	-	168	-	380	11.68	0.41	157
Enterprise Valu	ie									4,449

Appendix 1.6 - Valuation of DMYHL as on 31st March 2023 under the DCF Method

WACC	7.90%									INR Mn
Annuity Period Ended	Cash Receipt	Cash EBITDA	MMR	Capex	Wcap	Tax	FCFF	CAF	DF	PVFCFF
May-23	540	453	-	-	60	(94)	419	0.18	0.99	413
Nov-23	537	449	-	-	58	(92)	415	0.68	0.95	394
May-24	534	418	-	-	6	(91)	333	1.18	0.91	305
Nov-24	531	383	-	-	-	(71)	312	1.68	0.88	274
May-25	527	362	-	-	-	(66)	296	2.18	0.85	251
Nov-25	524	359	-	-	-	(64)	294	2.68	0.82	240
May-26	520	318	-	-	-	(51)	268	3.18	0.79	210
Nov-26	517	316	-	-	-	(48)	267	3.68	0.76	202
May-27	513	398	-	-	-	(61)	337	4.18	0.73	245
Nov-27	508	394	-	-	-	(59)	335	4.68	0.70	235
May-28	505	299	-	-	-	(40)	259	5.18	0.67	175
Nov-28	500	295	-	-	-	(37)	258	5.68	0.65	167
May-29	496	317	-	-	-	(39)	278	6.18	0.62	174
Nov-29	492	312	-	-	-	(35)	277	6.68	0.60	167
May-30	487	288	-	-	-	(28)	260	7.18	0.58	150
Nov-30	482	283	-	-	-	(25)	258	7.68	0.56	144
May-31	477	322	-	-	-	(28)	294	8.18	0.54	158
Nov-31	472	317	-	-	-	(24)	293	8.68	0.52	151
May-32	466	273	-	-	-	(12)	261	9.18	0.50	130
Nov-32	456	263	-	-	-	(7)	256	9.69	0.48	122
May-33	441	128	-	-	-	-	128	10.18	0.46	59
Nov-33	440	127	-	-	-	-	127	10.69	0.44	56
May-34	445	312	-	-	-	(2)	310	11.18	0.43	133
Nov-34	431	298	-	-	-	-	298	11.69	0.41	123
May-35	414	206	-	-	257	-	463	12.18	0.40	183
Enterprise Valu	ie									4,861

Appendix 1.7 – Valuation of DGKHL as on 31st March 2023 under the DCF Method

WACC	7.84%									INR Mn
Annuity Period Ended	Cash Receipt	Cash EBITDA	MMR	Capex	Wcap	Тах	FCFF	CAF	DF	PVFCFF
Apr-23	371	331	-	-	51	(59)	324	0.07	1.00	322
Oct-23	377	338	-	-	68	(59)	346	0.57	0.96	332
Apr-24	374	333	-	-	67	(58)	343	1.07	0.92	316
Oct-24	371	330	-	-	67	(56)	341	1.57	0.89	303
Apr-25	368	325	-	-	51	(55)	322	2.07	0.86	275
Oct-25	365	323	-	-	-	(54)	269	2.57	0.82	222
Apr-26	362	318	-	-	-	(52)	266	3.07	0.79	211
Oct-26	359	315	-	-	-	(50)	264	3.57	0.76	202
Apr-27	356	309	-	-	-	(48)	261	4.07	0.74	192
Oct-27	353	306	-	-	-	(47)	259	4.57	0.71	184
Apr-28	349	301	(239)	-	-	(3)	58	5.07	0.68	40
Oct-28	345	297	(239)	-	-	(1)	57	5.57	0.66	37
Apr-29	342	291	-	-	-	(41)	250	6.07	0.63	158
Oct-29	338	287	-	-	-	(39)	249	6.57	0.61	151
Apr-30	334	281	-	-	-	(36)	245	7.07	0.59	144
Oct-30	330	277	-	-	-	(34)	243	7.57	0.56	137
Apr-31	326	271	-	-	-	(31)	239	8.07	0.54	130
Oct-31	321	266	-	-	-	(29)	238	8.57	0.52	124
Apr-32	317	260	-	-	-	(26)	234	9.07	0.50	118
Oct-32	312	255	-	-	-	(23)	231	9.58	0.49	112
Apr-33	307	247	-	-	-	(55)	192	10.07	0.47	90
Oct-33	302	242	-	-	-	(65)	177	10.58	0.45	80
Apr-34	295	232	-	-	-	(54)	178	11.07	0.43	77
Oct-34	283	221	-	-	-	(52)	169	11.58	0.42	71
Apr-35	281	216	(315)	-	-	-	-99	12.07	0.40	(40)
Oct-35	282	217	(315)	-	-	-	-98	12.58	0.39	(38)
Apr-36	272	204	-	-	-	-	204	13.08	0.37	76
Oct-36	259	254	-	-	98	(40)	312	13.58	0.36	112
Enterprise Valu	ie									4,138

Appendix 1.8 – Valuation of DAAHL as on 31st March 2023 under the DCF Method

WACC	7.65%									INR Mn
Annuity Period	Cash	Cash	MMR	Capex	Wcap	Tax	FCFF	CAF	DF	PVFCFF
Ended	Receipt	EBITDA		Oupex	Woup	I UX		O/Ai		1 11 01 1
May-23	817	744	-	-	146	(125)	765	0.13	0.99	758
Nov-23	833	760	-	-	150	(126)	784	0.63	0.95	748
May-24	826	751	-	-	149	(123)	777	1.13	0.92	715
Nov-24	819	744	-	-	147	(120)	772	1.64	0.89	684
May-25	812	734	-	-	146	(116)	764	2.13	0.85	653
Nov-25	805	727	-	-	96	(113)	711	2.64	0.82	585
May-26	798	717	-	-	-	(109)	608	3.13	0.79	483
Nov-26	790	709	-	-	-	(105)	604	3.64	0.76	462
May-27	782	698	-	-	-	(101)	597	4.13	0.74	440
Nov-27	775	691	-	-	-	(97)	594	4.64	0.71	422
May-28	767	679	(311)	-	-	(38)	330	5.13	0.68	226
Nov-28	758	671	(311)	-	-	(34)	326	5.64	0.66	215
May-29	749	658	-	-	-	(105)	553	6.13	0.64	352
Nov-29	740	649	-	-	-	(140)	509	6.64	0.61	312
May-30	731	637	-	-	-	(140)	497	7.13	0.59	294
Nov-30	721	627	-	-	-	(140)	487	7.64	0.57	277
May-31	712	614	-	-	-	(139)	475	8.13	0.55	261
Nov-31	702	604	-	-	-	(138)	465	8.64	0.53	246
May-32	691	589	-	-	-	(136)	453	9.14	0.51	231
Nov-32	680	577	-	-	-	(135)	443	9.64	0.49	217
May-33	669	562	-	-	-	(132)	430	10.14	0.47	204
Nov-33	657	551	-	-	-	(131)	420	10.64	0.46	192
May-34	639	529	-	-	-	(126)	403	11.14	0.44	177
Nov-34	613	503	-	-	-	(120)	383	11.64	0.42	162
May-35	608	493	(410)	-	-	(16)	68	12.14	0.41	28
Nov-35	610	495	(410)	-	-	(17)	68	12.64	0.39	27
May-36	586	466	-	-	-	(113)	353	13.14	0.38	134
Nov-36	557	532	-	-	122	(130)	524	13.64	0.37	192
Enterprise Valu	ie									9,697

Appendix 1.9 – Valuation of DBBHL as on 31st March 2023 under the DCF Method

WACC	7.81%									INR Mn
Annuity Period	Cash	Cash	MMR	Capex	Wcap	Tax	FCFF	CAF	DF	PVFCFF
Ended	Receipt	EBITDA	IVIIVIIX	Оарсх	vvcap	I UX	1 01 1	OAI .	<u> </u>	1 11 011
Jul-23	443	395	-	-	111	(70)	436	0.27	0.98	427
Jan-24	440	392	-	-	79	(69)	402	0.78	0.94	380
Jul-24	436	387	-	-	79	(67)	398	1.28	0.91	362
Jan-25	433	383	-	-	78	(65)	396	1.78	0.87	346
Jul-25	429	378	-	-	46	(64)	360	2.28	0.84	303
Jan-26	426	374	-	-	-	(62)	312	2.78	0.81	253
Jul-26	422	368	-	-	-	(60)	309	3.28	0.78	241
Jan-27	418	365	-	-	-	(58)	306	3.78	0.75	231
Jul-27	414	358	-	-	-	(56)	302	4.28	0.72	219
Jan-28	411	354	-	-	-	(54)	301	4.78	0.70	210
Jul-28	406	348	(280)	-	-	(2)	66	5.28	0.67	44
Jan-29	402	344	(280)	-	-	(0)	64	5.78	0.65	41
Jul-29	397	337	-	-	-	(47)	290	6.28	0.62	181
Jan-30	393	332	-	-	-	(44)	288	6.78	0.60	173
Jul-30	388	325	-	-	-	(41)	284	7.28	0.58	164
Jan-31	383	320	-	-	-	(39)	282	7.78	0.56	157
Jul-31	379	313	-	-	-	(35)	277	8.28	0.54	149
Jan-32	374	308	-	-	-	(53)	254	8.78	0.52	131
Jul-32	368	299	-	-	-	(70)	230	9.28	0.50	114
Jan-33	362	294	-	-	-	(69)	225	9.78	0.48	108
Jul-33	357	285	-	-	-	(67)	218	10.28	0.46	100
Jan-34	351	279	-	-	-	(66)	213	10.78	0.44	94
Jul-34	342	267	-	-	-	(64)	203	11.28	0.43	87
Jan-35	329	254	-	-	-	(61)	193	11.78	0.41	79
Jul-35	326	248	(368)	-	-	-	-120	12.28	0.40	(48)
Jan-36	327	249	(368)	-	-	-	-119	12.78	0.38	(45)
Jul-36	315	233	-	-	-	-	233	13.28	0.37	86
Jan-37	300	259	-	-	96	(43)	312	13.79	0.35	111
Enterprise Valu	ie									4,699

Appendix 1.10 - Valuation of DSBHL as on 31st March 2023 under the DCF Method

WACC	7.76%									INR Mn
Annuity Period Ended	Cash Receipt	Cash EBITDA	MMR	Capex	Wcap	Тах	FCFF	CAF	DF	PVFCFF
Apr-23	525	487	-	-	118	(88)	517	0.09	0.99	513
Oct-23	522	484	-	-	94	(87)	491	0.59	0.96	470
Apr-24	518	478	-	-	93	(85)	487	1.09	0.92	448
Oct-24	514	475	-	-	93	(83)	484	1.59	0.89	430
Apr-25	510	468	-	-	92	(81)	479	2.09	0.86	410
Oct-25	506	465	-	-	91	(79)	476	2.59	0.82	392
Apr-26	501	458	-	-	(6)	(77)	375	3.09	0.79	298
Oct-26	498	455	-	-	-	(75)	379	3.59	0.76	290
Apr-27	493	448	-	-	-	(73)	375	4.09	0.74	276
Oct-27	488	443	-	-	-	(71)	372	4.59	0.71	264
Apr-28	483	436	-	-	-	(68)	368	5.09	0.68	252
Oct-28	479	432	(177)	-	-	(35)	220	5.59	0.66	145
Apr-29	473	424	(177)	-	-	(32)	215	6.09	0.63	137
Oct-29	468	419	-	-	-	(60)	359	6.59	0.61	219
Apr-30	462	411	-	-	-	(57)	354	7.09	0.59	208
Oct-30	457	406	-	-	-	(54)	352	7.59	0.57	200
Apr-31	451	398	-	-	-	(51)	347	8.09	0.55	189
Oct-31	446	393	-	-	-	(48)	345	8.59	0.53	181
Apr-32	439	384	-	-	-	(44)	340	9.10	0.51	172
Oct-32	433	378	-	-	-	(40)	337	9.60	0.49	165
Apr-33	426	368	-	-	-	(36)	332	10.10	0.47	156
Oct-33	420	362	-	-	-	(78)	284	10.60	0.45	128
Apr-34	412	352	-	-	-	(82)	269	11.10	0.44	117
Oct-34	402	341	-	-	-	(80)	261	11.60	0.42	110
Apr-35	385	322	-	-	-	(76)	246	12.10	0.40	100
Oct-35	383	320	(233)	-	-	(18)	69	12.60	0.39	27
Apr-36	383	318	(233)	-	-	(18)	67	13.10	0.38	25
Oct-36	369	304	-	-	-	(73)	230	13.60	0.36	83
Apr-37	351	343	-	-	(126)	(84)	134	14.10	0.35	47
Enterprise Valu	ie									6,453

Appendix 1.11 – Valuation of DBCHL as on 31st March 2023 under the DCF Method

WACC	7.97%									INR Mn
Annuity Period Ended	Cash Receipt	Cash EBITDA	MMR	Capex	Wcap	Tax	FCFF	CAF	DF	PVFCFF
Jun-23	352	308	-	-	58	(63)	303	0.24	0.98	298
Dec-23	349	305	-	-	58	(62)	301	0.75	0.94	284
Jun-24	346	301	-	-	43	(61)	284	1.25	0.91	258
Dec-24	344	298	-	-	-	(59)	239	1.75	0.87	209
Jun-25	341	294	-	-	-	(58)	236	2.25	0.84	198
Dec-25	338	291	-	-	-	(57)	234	2.75	0.81	189
Jun-26	335	286	-	-	-	(55)	230	3.25	0.78	179
Dec-26	332	283	-	-	-	(54)	229	3.75	0.75	171
Jun-27	329	278	(300)	-	-	(0)	(22)	4.25	0.72	(16)
Dec-27	325	274	(300)	-	-	-	(26)	4.75	0.69	(18)
Jun-28	322	269	-	-	-	(49)	220	5.25	0.67	147
Dec-28	319	265	-	-	-	(47)	218	5.75	0.64	140
Jun-29	315	259	-	-	-	(45)	214	6.25	0.62	133
Dec-29	311	255	-	-	-	(43)	212	6.75	0.60	127
Jun-30	308	250	-	-	-	(41)	209	7.25	0.57	120
Dec-30	304	245	-	-	-	(38)	207	7.75	0.55	114
Jun-31	300	239	-	-	-	(36)	203	8.25	0.53	108
Dec-31	295	234	-	-	-	(33)	201	8.75	0.51	103
Jun-32	291	228	-	-	-	(30)	197	9.25	0.49	97
Dec-32	286	223	-	-	-	(27)	195	9.75	0.47	92
Jun-33	279	213	-	-	-	(24)	189	10.25	0.46	86
Dec-33	269	203	-	-	-	(21)	182	10.75	0.44	80
Jun-34	267	198	(395)	-	(8)	-	(204)	11.25	0.42	(86)
Dec-34	268	199	(395)	-	(8)	-	(204)	11.75	0.41	(83)
Jun-35	259	187	-	-	16	(10)	192	12.25	0.39	75
Dec-35	247	217	-	-	111	(7)	320	12.75	0.38	121
Enterprise	Value									3,126

Appendix 1.12 - Valuation of DCBHL as on 31st March 2023 under the DCF Method

WACC	7.83%									INR Mn
Annuity Period	Cash	Cash	MMR	Capex	Wcap	Tax	FCFF	CAF	DF	PVFCFF
Ended	Receipt	EBITDA		Сирок	Houp	Tux		07 u		1 11 011
Jul-23	737	678	-	-	143	(124)	697	0.33	0.98	679
Jan-24	732	673	-	-	126	(122)	677	0.84	0.94	635
Jul-24	727	666	-	-	125	(120)	671	1.33	0.90	607
Jan-25	721	660	-	-	82	(118)	624	1.84	0.87	544
Jul-25	716	652	-	-	-	(115)	537	2.33	0.84	450
Jan-26	709	646	-	-	-	(112)	533	2.84	0.81	430
Jul-26	704	638	-	-	-	(109)	528	3.33	0.78	411
Jan-27	697	631	-	-	-	(107)	525	3.84	0.75	393
Jul-27	691	623	-	-	-	(103)	519	4.33	0.72	374
Jan-28	684	615	-	-	-	(100)	515	4.84	0.69	358
Jul-28	678	607	(571)	-	-	(97)	(61)	5.34	0.67	(41)
Jan-29	671	599	(571)	-	-	(93)	(65)	5.84	0.64	(42)
Jul-29	664	589	-	-	-	(89)	500	6.34	0.62	310
Jan-30	655	581	-	-	-	(85)	496	6.84	0.60	296
Jul-30	649	571	-	-	-	(81)	490	7.34	0.58	282
Jan-31	640	563	-	-	-	(77)	486	7.84	0.55	269
Jul-31	632	552	-	-	-	(72)	480	8.34	0.53	256
Jan-32	624	543	-	-	-	(67)	476	8.84	0.51	244
Jul-32	616	532	-	-	-	(62)	470	9.34	0.49	232
Jan-33	606	522	-	-	-	(57)	466	9.84	0.48	222
Jul-33	597	510	-	-	-	(51)	459	10.34	0.46	210
Jan-34	587	500	-	-	-	(45)	455	10.84	0.44	201
Jul-34	577	487	-	-	-	(38)	448	11.34	0.43	191
Jan-35	561	471	-	-	-	(32)	439	11.84	0.41	180
Jul-35	540	446	(752)	-	-	(25)	(331)	12.34	0.39	(131)
Jan-36	535	440	(752)	-	-	(18)	(330)	12.84	0.38	(125)
Jul-36	537	439	-	-	-	(10)	429	13.34	0.37	157
Jan-37	516	417	-	-	-	(3)	414	13.85	0.35	146
Jul-37	491	428	-	-	247	(1)	674	14.34	0.34	228
										7,966

Appendix 1.13 - Valuation of DRSHL as on 31st March 2023 under the DCF Method

WACC	7.86%									INR Mn
Annuity Period Ended	Cash Receipt	Cash EBITDA	MMR	Capex	Wcap	Tax	FCFF	CAF	DF	PVFCFF
May-23	497	449	-	-	84	(84)	449	0.15	0.99	444
Nov-23	494	446	-	-	85	(83)	447	0.65	0.95	426
May-24	491	441	-	-	84	(81)	443	1.15	0.92	406
Nov-24	488	437	-	-	83	(80)	441	1.65	0.88	389
May-25	484	432	-	-	82	(78)	436	2.15	0.85	371
Nov-25	480	428	-	-	58	(77)	409	2.65	0.82	335
May-26	476	422	-	-	-	(75)	347	3.15	0.79	274
Nov-26	473	418	-	-	-	(73)	345	3.65	0.76	262
May-27	469	413	-	-	-	(71)	342	4.15	0.73	250
Nov-27	464	408	-	-	-	(69)	339	4.65	0.70	239
May-28	460	402	-	-	-	(67)	335	5.15	0.68	227
Nov-28	456	397	-	-	-	(65)	333	5.66	0.65	217
May-29	452	391	(39)	-	-	(55)	297	6.15	0.63	186
Nov-29	447	386	(39)	-	-	(53)	294	6.66	0.60	178
May-30	442	379	-	-	-	(57)	322	7.15	0.58	187
Nov-30	437	374	-	-	-	(54)	319	7.66	0.56	179
May-31	432	366	-	-	-	(51)	315	8.15	0.54	170
Nov-31	426	361	-	-	-	(48)	313	8.66	0.52	162
May-32	421	353	-	-	-	(45)	308	9.16	0.50	154
Nov-32	416	347	-	-	-	(41)	306	9.66	0.48	147
May-33	410	339	-	-	-	(37)	301	10.16	0.46	140
Nov-33	403	332	-	-	-	(40)	292	10.66	0.45	131
May-34	397	323	-	-	-	(75)	248	11.16	0.43	107
Nov-34	391	317	-	-	-	(74)	243	11.66	0.41	100
May-35	381	304	-	-	-	(72)	232	12.16	0.40	93
Nov-35	366	289	-	-	-	(69)	221	12.66	0.38	85
May-36	364	283	(51)	-	-	(55)	178	13.16	0.37	66
Nov-36	365	285	(51)	-	-	(56)	178	13.66	0.36	63
May-37	351	268	-	-	-	(65)	203	14.16	0.34	70
Nov-37	335	318	-	-	7	(60)	264	14.66	0.33	87
Enterprise Valu	ie									6,144

Appendix 1.14 – Valuation of DBNHL as on 31st March 2023 under the DCF Method

WACC	7.91%									INR Mn
Annuity Period Ended	Cash Receipt	Cash EBITDA	MMR	Capex	Wcap	Tax	FCFF	CAF	DF	PVFCFF
Jun-23	995	945	-	-	172	(175)	942	0.24	0.98	925
Dec-23	989	938	-	-	171	(173)	937	0.74	0.95	886
Jun-24	982	930	-	-	170	(170)	930	1.24	0.91	847
Dec-24	975	923	-	-	169	(167)	925	1.74	0.88	810
Jun-25	968	913	-	-	167	(163)	917	2.24	0.84	773
Dec-25	959	905	-	-	165	(160)	910	2.74	0.81	739
Jun-26	951	895	-	-	164	(157)	902	3.24	0.78	705
Dec-26	943	887	-	-	70	(153)	804	3.74	0.75	605
Jun-27	935	876	-	-	-	(149)	727	4.24	0.72	527
Dec-27	926	867	-	-	-	(145)	722	4.74	0.70	503
Jun-28	917	855	-	-	-	(140)	715	5.24	0.67	480
Dec-28	908	846	-	-	-	(136)	710	5.74	0.65	459
Jun-29	899	834	-	(568)	-	(131)	136	6.24	0.62	84
Dec-29	888	824	-	(568)	-	(126)	130	6.74	0.60	78
Jun-30	878	811	-	-	-	(121)	690	7.24	0.58	398
Dec-30	867	801	-	-	-	(115)	685	7.74	0.55	380
Jun-31	857	787	-	-	-	(109)	678	8.24	0.53	362
Dec-31	845	775	-	-	-	(103)	672	8.74	0.51	346
Jun-32	834	762	-	-	-	(96)	665	9.24	0.49	329
Dec-32	822	750	-	-	-	(90)	660	9.75	0.48	314
Jun-33	810	734	-	-	-	(82)	652	10.24	0.46	299
Dec-33	797	721	-	-	-	(75)	646	10.75	0.44	285
Jun-34	784	705	-	-	-	(67)	638	11.24	0.42	271
Dec-34	770	691	-	-	-	(59)	632	11.75	0.41	259
Jun-35	750	667	-	-	-	(50)	617	12.24	0.39	243
Dec-35	719	637	-	-	-	(41)	596	12.75	0.38	226
Jun-36	713	627	-	(747)	-	(31)	(151)	13.25	0.36	(55)
Dec-36	715	629	-	(747)	-	(22)	(140)	13.75	0.35	(49)
Jun-37	687	597	-	-	-	(10)	587	14.25	0.34	199
Dec-37	653	618	-	-	12	(9)	621	14.75	0.33	202
Enterprise Valu	ie									12,429

Appendix 1.15 - Valuation of DAVTL as on 31st March 2023 under the DCF Method

WACC	8.41%									INR Mn
Annuity Period Ended	Cash Receipt	Cash EBITDA	MMR	Capex	Wcap	Tax	FCFF	CAF	DF	PVFCFF
Jul-23	62.22	53.10	-	-	-	(3.33)	49.76	0.36	0.97	48.33
Jan-24	62.22	53.10	-	-	-	(3.05)	50.05	0.87	0.93	46.67
Jul-24	62.93	53.26	-	-	-	(2.77)	50.49	1.36	0.90	45.22
Jan-25	62.93	53.26	-	-	-	(2.46)	50.81	1.87	0.86	43.69
Jul-25	63.68	53.85	-	-	-	(2.22)	51.63	2.36	0.83	42.65
Jan-26	63.68	53.85	-	-	-	(1.86)	51.98	2.87	0.79	41.23
Jul-26	64.48	53.73	-	-	-	(1.47)	52.26	3.36	0.76	39.83
Jan-27	64.48	53.73	-	-	-	(1.07)	52.65	3.87	0.73	38.53
Jul-27	59.94	42.13	-	-	(0.69)	-	41.44	4.36	0.70	29.13
Enterprise Valu	ie									375

Appendix 1.16 - Valuation of DBSTL as on 31st March 2023 under the DCF Method

WACC	8.38%									INR Mn
Annuity Period Ended	Cash Receipt	Cash EBITDA	MMR	Capex	Wcap	Tax	FCFF	CAF	DF	PVFCFF
May-23	202	171	-	-	-	(10)	161	0.16	0.99	159
Nov-23	202	171	-	-	-	(9)	162	0.66	0.95	153
May-24	205	172	-	-	-	(8)	163	1.16	0.91	149
Nov-24	205	172	-	-	-	(7)	164	1.66	0.87	144
May-25	208	174	-	-	-	(7)	168	2.16	0.84	141
Nov-25	208	174	-	-	-	(6)	169	2.66	0.81	136
May-26	212	174	-	-	-	(4)	170	3.16	0.78	132
Nov-26	212	174	-	-	-	(3)	171	3.66	0.74	127
May-27	215	175	-	-	-	(2)	173	4.16	0.72	124
Nov-27	215	175	-	-	-	(1)	175	4.66	0.69	120
May-28	169	113	-	-	14	-	128	5.16	0.66	84
Enterprise Valu	ie									1,469

Appendix 1.17 - Valuation of DHDTL as on 31st March 2023 under the DCF Method

WACC	8.23%									INR Mn
Annuity Period Ended	Cash Receipt	Cash EBITDA	MMR	Capex	Wcap	Tax	FCFF	CAF	DF	PVFCFF
Sep-23	78	62	-	-	-	(6)	56	0.48	0.96	54
Mar-24	78	62	-	-	-	(6)	56	0.98	0.93	52
Sep-24	79	62	-	-	-	(5)	56	1.48	0.89	50
Mar-25	79	62	-	-	-	(5)	57	1.98	0.86	48
Sep-25	79	62	-	-	-	(5)	57	2.48	0.82	47
Mar-26	79	62	-	-	-	(4)	58	2.98	0.79	45
Sep-26	80	61	-	-	-	(4)	57	3.48	0.76	43
Mar-27	80	61	-	-	-	(3)	58	3.98	0.73	42
Sep-27	81	60	-	-	-	(2)	58	4.48	0.70	40
Mar-28	81	60	-	-	-	(2)	58	4.98	0.67	39
Sep-28	81	65	-	-	-	(5)	60	5.48	0.65	39
Mar-29	81	65	-	-	-	(12)	53	5.98	0.62	33
Sep-29	81	50	-	-	-	(8)	42	6.48	0.60	25
Mar-30	81	53	-	-	(4)	(8)	42	6.98	0.58	24
Enterprise Value										583

Appendix 1.18 – Valuation of DSSTL as on 31st March 2023 under the DCF Method

WACC	8.33%									INR Mn
Annuity Period Ended	Cash Receipt	Cash EBITDA	MMR	Capex	Wcap	Tax	FCFF	CAF	DF	PVFCFF
Sep-23	116	97	-	-	-	(6)	90	0.53	0.96	87
Mar-24	116	97	-	-	-	(6)	91	1.03	0.92	84
Sep-24	117	97	-	-	-	(5)	92	1.53	0.88	82
Mar-25	117	97	-	-	-	(4)	93	2.03	0.85	79
Sep-25	118	96	-	-	-	(3)	93	2.53	0.82	76
Mar-26	118	96	-	-	(1)	(2)	93	3.03	0.78	73
Enterprise Valu	ie									480

Appendix 1.19 - Valuation of Sitamau as on 31st March 2023 under the DCF Method

WACC	8.50%									INR Mn
Annuity Period Ended	Cash Receipt	Cash EBITDA	MMR	Capex	Wcap	Tax	FCFF	CAF	DF	PVFCFF
Sep-23	53	45	-	-	-	(3)	42	0.54	0.96	40
Mar-24	53	45	-	-	-	(3)	42	1.04	0.92	39
Sep-24	54	45	-	-	-	(2)	43	1.54	0.88	38
Mar-25	54	45	-	-	-	(2)	43	2.04	0.85	36
Sep-25	55	45	-	-	-	(2)	43	2.54	0.81	35
Mar-26	55	45	-	-	4	-	49	3.04	0.78	38
Enterprise Valu	ie									226

Appendix 1.20 - Valuation of DMSTL as on 31st March 2023 under the DCF Method

WACC	8.42%									INR Mn
Annuity Period Ended	Cash Receipt	Cash EBITDA	MMR	Capex	Wcap	Tax	FCFF	CAF	DF	PVFCFF
May-23	104	87	-	-	-	(5)	82	0.16	0.99	81
Nov-23	104	87	-	-	-	(4)	82	0.67	0.95	78
May-24	105	87	-	-	-	(4)	83	1.17	0.91	76
Nov-24	105	87	-	-	-	(3)	84	1.67	0.87	73
May-25	106	88	-	-	-	(3)	85	2.17	0.84	72
Nov-25	106	88	-	-	-	(2)	86	2.67	0.81	69
May-26	89	46	-	-	4	-	50	3.17	0.77	39
Enterprise Valu	ie									487

Appendix 1.21 - Valuation of DUNTL as on 31st March 2023 under the DCF Method

WACC	8.43%									INR Mn
Annuity Period Ended	Cash Receipt	Cash EBITDA	MMR	Capex	Wcap	Tax	FCFF	CAF	DF	PVFCFF
May-23	111	96	-	-	-	(9)	87	0.16	0.99	86
Nov-23	111	96	-	-	-	(8)	88	0.67	0.95	83
May-24	112	97	-	-	-	(8)	89	1.17	0.91	81
Nov-24	112	97	-	-	-	(7)	90	1.67	0.87	78
May-25	114	98	-	-	-	(7)	92	2.17	0.84	77
Nov-25	114	98	-	-	-	(6)	92	2.67	0.81	74
May-26	116	99	-	-	-	(5)	94	3.17	0.77	72
Nov-26	116	99	-	-	-	(4)	94	3.67	0.74	70
May-27	93	71	-	-	0	-	71	4.17	0.71	51
Enterprise Valu	ie									673

Appendix 1.22 - Valuation of DSBTL as on 31st March 2023 under the DCF Method

WACC	8.70%									INR Mn
Annuity Period Ended	Cash Receipt	Cash EBITDA	MMR	Capex	Wcap	Tax	FCFF	CAF	DF	PVFCFF
Jun-23	59	48	-	-	-	(1)	47	0.23	0.98	46
Dec-23	59	48	-	-	-	(0)	47	0.73	0.94	45
Jun-24	59	48	-	-	-	(0)	48	1.24	0.90	43
Dec-24	59	48	-	-	-	-	48	1.74	0.87	41
Jun-25	52	27	-	-	5	-	31	2.24	0.83	26
Enterprise Valu	ie									201

Appendix 1.23 - Valuation of DPRTL as on 31st March 2023 under the DCF Method

WACC	8.33%									INR Mn
Annuity Period Ended	Cash Receipt	Cash EBITDA	MMR	Capex	Wcap	Tax	FCFF	CAF	DF	PVFCFF
Sep-23	205	183	-	-	-	(19)	164	0.54	0.96	157
Mar-24	205	183	-	-	-	(18)	164	1.04	0.92	151
Sep-24	207	183	-	-	-	(18)	166	1.55	0.88	146
Mar-25	207	183	-	-	-	(16)	167	2.04	0.85	142
Sep-25	209	185	-	-	-	(15)	170	2.55	0.82	138
Mar-26	209	185	-	-	-	(14)	171	3.04	0.78	134
Sep-26	211	184	-	-	-	(13)	172	3.55	0.75	129
Mar-27	211	184	-	-	-	(11)	173	4.04	0.72	125
Sep-27	213	185	-	-	-	(10)	175	4.55	0.70	122
Mar-28	213	185	-	-	-	(8)	176	5.04	0.67	118
Sep-28	215	193	-	-	-	(8)	185	5.55	0.64	119
Mar-29	215	193	-	-	-	(6)	187	6.04	0.62	115
Sep-29	217	175	-	-	13	(1)	187	6.55	0.59	111
Mar-30	217	180	-	-	-	(21)	159	7.04	0.57	90
Enterprise Valu	е									1,797

Appendix 1.24 – Valuation of DTNTL as on 31st March 2023 under the DCF Method

WACC	8.39%									INR Mn
Annuity Period Ended	Cash Receipt	Cash EBITDA	MMR	Capex	Wcap	Tax	FCFF	CAF	DF	PVFCFF
May-23	113	94	-	-	-	(8)	85	0.19	0.98	84
Nov-23	113	94	-	-	-	(8)	86	0.70	0.95	81
May-24	115	94	-	-	-	(8)	87	1.20	0.91	79
Nov-24	115	94	-	-	-	(7)	87	1.70	0.87	76
May-25	116	95	-	-	-	(7)	89	2.20	0.84	74
Nov-25	116	95	-	-	-	(6)	89	2.70	0.80	72
May-26	118	95	-	-	-	(5)	90	3.20	0.77	69
Nov-26	118	95	-	-	-	(4)	91	3.70	0.74	67
May-27	120	95	-	-	-	(4)	92	4.20	0.71	65
Nov-27	120	95	-	-	-	(3)	93	4.70	0.68	63
May-28	99	59	-	-	26	-	85	5.20	0.66	56
Enterprise Valu	ie									787

Appendix 1.25 – Valuation of DNMTL as on 31st March 2023 under the DCF Method

WACC	8.46%									INR Mn
Annuity Period Ended	Cash Receipt	Cash EBITDA	MMR	Capex	Wcap	Tax	FCFF	CAF	DF	PVFCFF
Jul-23	175	147	-	-	-	(8)	139	0.30	0.98	135
Jan-24	175	147	-	-	-	(7)	140	0.80	0.94	131
Jul-24	175	146	-	-	-	(5)	140	1.30	0.90	126
Jan-25	175	146	-	-	-	(4)	142	1.81	0.86	122
Jul-25	175	145	-	-	-	(2)	143	2.30	0.83	119
Jan-26	175	145	-	-	-	(0)	145	2.81	0.80	115
Jul-26	175	115	-	-	15	-	131	3.30	0.76	100
Enterprise Valu	ie									849

Appendix 1.26 - Valuation of DBDTL as on 31st March 2023 under the DCF Method

WACC	8.46%									INR Mn
Annuity Period Ended	Cash Receipt	Cash EBITDA	MMR	Capex	Wcap	Tax	FCFF	CAF	DF	PVFCFF
Sep-23	99	82	-	-	-	(6)	76	0.54	0.96	73
Mar-24	99	82	-	-	-	(5)	77	1.04	0.92	71
Sep-24	99	81	-	-	-	(4)	77	1.55	0.88	68
Mar-25	99	81	-	-	-	(3)	78	2.04	0.85	66
Sep-25	99	81	-	-	-	(2)	79	2.55	0.81	64
Mar-26	99	81	-	-	-	(1)	80	3.04	0.78	62
Sep-26	99	78	-	-	-	(0)	78	3.55	0.75	59
Mar-27	99	78	-	-	12	-	90	4.04	0.72	65
Enterprise Valu	ie									528

Appendix 1.27 - Valuation of DJSTL as on 31st March 2023 under the DCF Method

WACC	8.53%									INR Mn
Annuity Period Ended	Cash Receipt	Cash EBITDA	MMR	Capex	Wcap	Tax	FCFF	CAF	DF	PVFCFF
May-23	121	98	-	-	-	(8)	90	0.15	0.99	89
Nov-23	121	98	-	-	-	(7)	91	0.65	0.95	86
May-24	121	97	-	-	-	(6)	91	1.15	0.91	83
Nov-24	121	97	-	-	-	(5)	92	1.65	0.87	80
May-25	121	97	-	-	-	(4)	93	2.15	0.84	78
Nov-25	121	97	-	-	-	(3)	94	2.65	0.80	75
May-26	121	94	-	-	-	(1)	93	3.15	0.77	72
Nov-26	121	94	-	-	-	-	94	3.65	0.74	70
May-27	121	63	-	-	9	-	72	4.15	0.71	51
Enterprise Valu	ie									684

Appendix 1.28 - Valuation of DMHTL as on 31st March 2023 under the DCF Method

WACC	8.52%									INR Mn
Annuity Period Ended	Cash Receipt	Cash EBITDA	MMR	Capex	Wcap	Tax	FCFF	CAF	DF	PVFCFF
Sep-23	177	62	-	-	-	(2)	60	0.54	0.96	58
Mar-24	177	62	-	-	-	(0)	62	1.04	0.92	57
Sep-24	177	57	-	-	-	-	57	1.54	0.88	50
Mar-25	177	57	-	-	-	-	57	2.04	0.85	48
Sep-25	177	149	-	-	-	(8)	142	2.54	0.81	115
Mar-26	177	149	-	-	-	(4)	145	3.04	0.78	113
Sep-26	177	153	-	-	102	(1)	255	3.54	0.75	191
Enterprise Valu	е									631

Appendix 1.29 - Valuation of DHPTL as on 31st March 2023 under the DCF Method

WACC	8.57%									INR Mn
Annuity Period Ended	Cash Receipt	Cash EBITDA	MMR	Capex	Wcap	Tax	FCFF	CAF	DF	PVFCFF
Sep-23	263	126	-	-	-	(6)	120	0.54	0.96	115
Mar-24	263	126	-	-	-	(4)	122	1.04	0.92	112
Sep-24	263	119	-	-	-	-	119	1.54	0.88	105
Mar-25	263	119	-	-	-	-	119	2.04	0.85	101
Sep-25	263	220	-	-	-	(9)	211	2.54	0.81	171
Mar-26	263	220	-	-	-	(5)	216	3.04	0.78	168
Sep-26	263	229	-	-	124	(1)	353	3.54	0.75	264
Enterprise Valu	ie									1,036

Appendix 1.30 - Valuation of DHRTL as on 31st March 2023 under the DCF Method

WACC	8.53%									INR Mn
Annuity Period Ended	Cash Receipt	Cash EBITDA	MMR	Capex	Wcap	Tax	FCFF	CAF	DF	PVFCFF
Sep-23	196	73	-	-	-	(2)	71	0.54	0.96	68
Mar-24	196	73	-	-	-	(1)	73	1.04	0.92	67
Sep-24	196	67	-	-	-	-	67	1.54	0.88	59
Mar-25	196	67	-	-	-	-	67	2.04	0.85	57
Sep-25	196	165	-	-	-	(8)	157	2.54	0.81	128
Mar-26	196	165	-	-	-	(4)	161	3.04	0.78	126
Sep-26	196	169	-	-	183	(1)	352	3.54	0.75	263
Enterprise Valu	ie									767

Appendix 1.31 - Valuation of JDTL as on 31st March 2023 under the DCF Method

WACC	9.75%									INR Mn
Annuity Period Ended	Cash Receipt	Cash EBITDA	MMR	Capex	Wcap	Tax	FCFF	CAF	DF	PVFCFF
Mar-24	1,687	1,088	-	-	-	(131)	957	0.50	0.95	914
Mar-25	1,842	1,712	-	-	-	(240)	1,472	1.50	0.87	1,280
Mar-26	2,010	1,872	-	-	-	(268)	1,605	2.50	0.79	1,272
Mar-27	2,192	2,078	-	-	-	(304)	1,774	3.50	0.72	1,281
Mar-28	2,404	2,282	-	-	-	(339)	1,943	4.51	0.66	1,277
Mar-29	2,648	2,484	-	-	-	(388)	2,096	5.51	0.60	1,255
Mar-30	2,898	1,375	-	-	-	(259)	1,116	6.51	0.55	609
Mar-31	3,151	3,004	-	-	-	(669)	2,335	7.51	0.50	1,161
Mar-32	3,462	3,306	-	-	-	(745)	2,561	8.51	0.45	1,160
Mar-33	3,782	3,573	-	-	-	(813)	2,761	9.51	0.41	1,140
Mar-34	4,152	3,930	-	-	-	(903)	3,028	10.51	0.38	1,139
Mar-35	4,542	4,307	-	-	-	(997)	3,310	11.51	0.34	1,134
Mar-36	4,934	2,021	-	-	-	(422)	1,599	12.51	0.31	499
Mar-37	5,321	5,107	-	-	-	(1,199)	3,908	13.51	0.28	1,112
Mar-38	5,796	5,569	-	-	-	(1,315)	4,254	14.51	0.26	1,103
Mar-39	6,283	6,042	-	-	-	(1,434)	4,608	15.51	0.24	1,088
Mar-40	6,474	6,218	-	-	-	(1,478)	4,740	16.51	0.22	1,020
Mar-41	5,580	638	-	-	-	(74)	564	17.52	0.20	111
Mar-42	6,061	5,803	-	-	-	(1,374)	4,429	18.52	0.18	791
Sep-42	2,866	2,739	-	-	18	(652)	2,106	19.23	0.17	352
Enterprise Valu	ie									19,696

Appendix 1.32 – Valuation of SUIPL as on 31st March 2023 under the DCF Method

WACC	10.02%									INR Mn
Annuity Period Ended	Cash Receipt	Cash EBITDA	MMR	Capex	Wcap	Tax	FCFF	CAF	DF	PVFCFF
Mar-24	55	46	-	-	(2)	(5)	40	0.50	0.95	38
Mar-25	58	49	-	-	(3)	(5)	40	1.50	0.87	35
Mar-26	61	52	-	-	(3)	(6)	43	2.50	0.79	34
Mar-27	65	56	-	-	(3)	(6)	46	3.50	0.72	33
Mar-28	69	(14)	-	-	(3)	-	(17)	4.51	0.65	(11)
Mar-29	73	63	-	-	(3)	(8)	52	5.51	0.59	31
Mar-30	77	67	-	-	(3)	(8)	56	6.51	0.54	30
Mar-31	82	72	-	-	(3)	(9)	60	7.51	0.49	29
Mar-32	87	77	-	-	(3)	(10)	64	8.51	0.44	28
Mar-33	92	82	-	-	(6)	(11)	65	9.51	0.40	26
Enterprise Valu	ie									274

Appendix 2.1 – Weighted Average Cost of Capital of the NHAI HAM SPVs as on 31st March 2023

Particulars	DLSHL	DKZHL	DYWHL	DTAHL	DWBHL	DMYHL	Remarks
Risk Free Rate (Rf)	7.17%	7.17%	7.17%	7.17%	7.17%	7.17%	Risk Free Rate has been considered based on zero coupon yield curve as at 31st March 2023 of Government Securities having maturity period of 10 years, as quoted on CCIL's website
Equity Risk Premium (ERP)	7.00%	7.00%	7.00%	7.00%	7.00%	7.00%	Based on historical realized returns on equity investments over a risk free rate represented by 10 years government bonds, a 7% equity risk premium is considered appropriate for India
Beta (relevered)	0.48	0.48	0.48	0.48	0.48	48.03%	Beta has been considered based on the beta of companies operating in the similar kind of business in India
Base Cost of Equity (Ke)	10.54%	10.53%	10.55%	10.55%	10.53%	10.54%	Base Ke = Rf + ERP * β
Company Specific Risk Premium (CSRP)	0.00%	0.00%	0.00%	0.00%	0.00%	0.00%	Based on SPV specific risk(s)
Adjusted Cost of Equity (Ke)	10.54%	10.53%	10.55%	10.55%	10.53%	10.54%	Adjusted Ke = Rf + ERP * β + CSRP
Pre-tax Cost of Debt (Kd)	8.10%	8.10%	8.10%	8.10%	8.10%	8.10%	As represented by the Investment Manager
Tax rate of SPV	16.35%	16.71%	15.75%	15.88%	16.76%	16.38%	Tax Rate Applicable to SPVs is considered
Post-tax Cost of Debt	6.78%	6.75%	6.82%	6.81%	6.74%	6.77%	Post-tax Kd = Pre-tax Kd * (1-Tax rate)
Debt / (Debt + Equity)	70.00%	70.00%	70.00%	70.00%	70.00%	70.00%	Debt : Equity ratio computed as [D/(D+E)] is considered as 70%
WACC	7.90%	7.88%	7.94%	7.93%	7.88%	7.90%	WACC = [Ke * (1 - D/(D+E))] + [Kd * (1-t) * D/(D+E)]

Appendix 2.1 – Weighted Average Cost of Capital of the NHAI HAM SPVs and Associates as on 31st March 2023

Particulars	DGKHL	DAAHL	DBBHL	DSBHL	DBCHL	DCBHL	DRSHL	DBNHL	Remarks
Risk Free Rate (Rf)	7.17%	7.17%	7.17%	7.17%	7.17%	7.17%	7.17%	7.17%	Risk Free Rate has been considered based on zero coupon yield curve as at 31st March 2023 of Government Securities having maturity period of 10 years, as quoted on CCIL's website
Equity Risk Premium (ERP)	7.00%	7.00%	7.00%	7.00%	7.00%	7.00%	7.00%	7.00%	Based on historical realized returns on equity investments over a risk free rate represented by 10 years government bonds, a 7% equity risk premium is considered appropriate for India
Beta (relevered)	0.48	0.47	0.48	0.47	0.48	0.48	0.51	0.51	Beta has been considered based on the beta of companies operating in the similar kind of business in India
Base Cost of Equity (Ke)	10.51%	10.43%	10.50%	10.48%	10.56%	10.51%	10.76%	10.76%	Base Ke = Rf + ERP * β
Company Specific Risk Premium (CSRP)	0.00%	0.00%	0.00%	0.00%	0.00%	0.00%	0.00%	0.00%	Based on SPV specific risk(s)
Adjusted Cost of Equity (Ke)	10.51%	10.43%	10.50%	10.48%	10.56%	10.51%	10.76%	10.76%	Adjusted Ke = Rf + ERP * β + CSRP
Pre-tax Cost of Debt (Kd)	8.10%	8.10%	8.10%	8.10%	8.10%	8.10%	8.10%	8.10%	As represented by the Investment Manager
Tax rate of SPV/ Associate	17.40%	20.25%	17.74%	18.52%	15.39%	17.44%	18.37%	17.45%	Tax Rate Applicable to SPVs is considered
Post-tax Cost of Debt	6.69%	6.46%	6.66%	6.60%	6.85%	6.69%	6.61%	6.69%	Post-tax Kd = Pre-tax Kd * (1-Tax rate)
Debt / (Debt + Equity)	70.00%	70.00%	70.00%	70.00%	70.00%	70.00%	70.00%	70.00%	Debt : Equity ratio computed as [D/(D+E)] is considered as 70%
WACC	7.84%	7.65%	7.81%	7.76%	7.97%	7.83%	7.86%	7.91%	WACC = [Ke * (1 - D/(D+E))] + [Kd * (1-t) * D/(D+E)]

Appendix 2.2 – Weighted Average Cost of Capital of the State ATM SPVs as on 31st March 2023

Particulars	DAVTL	DBSTL	DHDTL	DSSTL	Sitamau	DSBTL	DUNTL	DMSTL	Remarks
Risk Free Rate (Rf)	7.17%	7.17%	7.17%	7.17%	7.17%	7.17%	7.17%	7.17%	Risk Free Rate has been considered based on zero coupon yield curve as at 31st March 2023 of Government Securities having maturity period of 10 years, as quoted on CCIL's website
Equity Risk Premium (ERP)	7.00%	7.00%	7.00%	7.00%	7.00%	7.00%	7.00%	7.00%	Based on historical realized returns on equity investments over a risk free rate represented by 10 years government bonds, a 7% equity risk premium is considered appropriate for India
Beta (relevered)	0.57	0.57	0.56	0.56	0.57	0.59	0.57	0.57	Beta has been considered based on the beta of companies operating in the similar kind of business in India
Base Cost of Equity (Ke)	11.16%	11.15%	11.07%	11.12%	11.20%	11.32%	11.19%	11.19%	Base Ke = Rf + ERP * β
Company Specific Risk Premium (CSRP)	0.50%	0.50%	0.50%	0.50%	0.50%	0.50%	0.50%	0.50%	Based on SPV specific risk(s)
Adjusted Cost of Equity (Ke)	11.66%	11.65%	11.57%	11.62%	11.70%	11.82%	11.69%	11.69%	Adjusted Ke = Rf + ERP * β + CSRP
Pre-tax Cost of Debt (Kd)	8.30%	8.30%	8.30%	8.30%	8.30%	8.30%	8.30%	8.30%	As represented by the Investment Manager
Tax rate of SPV	15.43%	15.86%	18.15%	16.69%	14.18%	11.35%	15.35%	15.50%	Tax Rate Applicable to SPVs is considered
Post-tax Cost of Debt	7.02%	6.98%	6.79%	6.91%	7.12%	7.36%	7.03%	7.01%	Post-tax Kd = Pre-tax Kd * (1-Tax rate)
Debt / (Debt + Equity)	70.00%	70.00%	70.00%	70.00%	70.00%	70.00%	70.00%	70.00%	Debt : Equity ratio computed as [D/(D+E)] is considered as 70%
WACC	8.41%	8.38%	8.23%	8.33%	8.50%	8.70%	8.43%	8.42%	WACC = [Ke * (1 - D/(D+E))] + [Kd * (1-t) * D/(D+E)]

Appendix 2.3 – Weighted Average Cost of Capital of the State AM SPVs as on 31st March 2023

Particulars	DTNTL	DPRTL	DNMTL	DBDTL	DJSTL	DMHTL	DHPTL	DHRTL	Remarks
Risk Free Rate (Rf)	7.17%	7.17%	7.17%	7.17%	7.17%	7.17%	7.17%	7.17%	Risk Free Rate has been considered based on zero coupon yield curve as at 31st March 2023 of Government Securities having maturity period of 10 years, as quoted on CCIL's website
Equity Risk Premium (ERP)	7.00%	7.00%	7.00%	7.00%	7.00%	7.00%	7.00%	7.00%	Based on historical realized returns on equity investments over a risk free rate represented by 10 years government bonds, a 7% equity risk premium is considered appropriate for India
Beta (relevered)	0.57	0.57	0.58	0.58	0.58	0.58	0.58	0.58	Beta has been considered based on the beta of companies operating in the similar kind of business in India
Base Cost of Equity (Ke)	11.17%	11.15%	11.23%	11.23%	11.26%	11.21%	11.23%	11.21%	Base Ke = Rf + ERP * β
Company Specific Risk Premium (CSRP)	0.5%	0.5%	0.5%	0.5%	0.5%	0.5%	0.5%	0.5%	Based on SPV specific risk(s)
Adjusted Cost of Equity (Ke)	11.7%	11.6%	11.7%	11.7%	11.8%	11.7%	11.7%	11.7%	Adjusted Ke = Rf + ERP * β + CSRP
Pre-tax Cost of Debt (Kd)	8.30%	8.30%	8.30%	8.30%	8.30%	8.30%	8.30%	8.30%	As represented by the Investment Manager
Tax rate of SPV	15.91%	16.75%	14.98%	14.95%	13.99%	13.82%	13.13%	13.68%	Tax Rate Applicable to SPVs is considered
Post-tax Cost of Debt	6.98%	6.91%	7.06%	7.06%	7.14%	7.15%	7.21%	7.16%	Post-tax Kd = Pre-tax Kd * (1-Tax rate)
Debt / (Debt + Equity)	70.00%	70.00%	70.00%	70.00%	70.00%	70.00%	70.00%	70.00%	Debt : Equity ratio computed as [D/(D+E)] is considered as 70%
WACC	8.39%	8.33%	8.46%	8.46%	8.53%	8.52%	8.57%	8.53%	WACC = [Ke * (1 - D/(D+E))] + [Kd * (1-t) * D/(D+E)]

Appendix 2.4 – Weighted Average Cost of Capital of the Toll SPVs as on 31st March 2023

Particulars	JDTL	SUIPL	Remarks
Risk Free Rate (Rf)	7.17%	7.17%	Risk Free Rate has been considered based on zero coupon yield curve as at 31st March 2023 of Government Securities having maturity period of 10 years, as quoted on CCIL's website
Equity Risk Premium (ERP)	7.00%	7.00%	Based on historical realized returns on equity investments over a risk free rate represented by 10 years government bonds, a 7% equity risk premium is considered appropriate for India
Beta (relevered)	67.99%	69.83%	Beta has been considered based on the beta of companies operating in the similar kind of business in India
Base Cost of Equity (Ke)	11.93%	12.06%	Base Ke = Rf + ERP * β
Company Specific Risk Premium (CSRP)	1.00%	1.00%	Based on SPV specific risk(s)
Adjusted Cost of Equity (Ke)	12.93%	13.06%	Adjusted Ke = Rf + ERP * β + CSRP
Pre-tax Cost of Debt (Kd)	8.50%	8.50%	As represented by the Investment Manager
Tax rate of SPV	22.73%	17.93%	Tax Rate Applicable to SPVs is considered
Post-tax Cost of Debt	6.57%	6.98%	Post-tax Kd = Pre-tax Kd * (1-Tax rate)
Debt / (Debt + Equity)	50.00%	50.00%	Debt : Equity ratio computed as [D/(D+E)] is considered as 50%
WACC	9.75%	10.02%	WACC = [Ke * (1 - D/(D+E))] + [Kd * (1-t) * D/(D+E)]

Appendix 3.1 – DLSHL: Summary of approval and licences

Sr.				
No.	Approvals	Date of Issue	Validity	Issuing Authority
1	Clearing of Pollution Control Board for Batching Plant			
	Gata 220	21-Mar-17	1 year	Uttar Pradesh Pollution Control Board
	Gata 107	9-Mar-17	2 years	Uttar Pradesh Pollution Control Board
	Gata 81	9-Mar-17	2 years	Uttar Pradesh Pollution Control Board
	Gata 132	9-Mar-17	2 years	Uttar Pradesh Pollution Control Board
	Gata 137, 139	9-Mar-17	2 years	Uttar Pradesh Pollution Control Board
2	Permission of Village Panchayat and Pollution control			
	board for installation of crushers			
	Village Panchayat NOC	2-Sep-15		Gram Panchayat, Lalai
	Pollution control board NOC	1-Dec-16	31-Dec-18	Uttar Pradesh Pollution Control Board
3	Permission of state government for cutting of trees			
	Permission for cutting trees for widening of Lucknow Sultanpur	10-Mar-17	-	Office of Divisional Director, Social Forestry
	Route			Division, Sultanpur
4	Permission for Camp and Stockyard			
	NOC for Camp (Gata 268)			Gram Panchayat - Gotauna
	NOC for Camp (Gata 210,213,211,286,218,267,	-	-	Gram Panchayat - Gotauna
	272,264,266,219,221,253,274,273,276,268,262)			
	NOC for Camp	15-Dec-16	-	Gram Panchayat - Gunnaur
5	<u>Labour License</u>			
	License of Contract Labour (for 300 workers per day)	8-Mar-17	7-Mar-18	GOI, Ministry of Labour and Employment
	License of Contract Labour (for 300 workers per day)	15-Feb-22	6-Jun-23	GOI, Ministry of Labour and Employment
6	Clearing of Pollution Control Board for Plant			
	NOC for Hot Mix Plant	21-Mar-17	1 year	Uttar Pradesh Pollution Control Board

Appendix 3.2 - DKZHL: Summary of approval and licences (1/3)

Sr.				
No.	Approvals	Date of Issue	Validity	Issuing Authority
1	Permission of the State Government for extraction of boulders from			
	quarry			
	Minor Mineral Extraction License for Kanakvali under Maharashtra Minor	1-Aug-17	20-Dec-17	Collector and District Magistrate Office, Sindhudurg
	Mineral Extraction (Development and Regulations) Rules, 2013			
	Minor Mineral Extraction License for Kanakvali under Maharashtra Minor	8-Jan-19	7-Jun-19	Collector and District Magistrate Office, Sindhudurg
	Mineral Extraction (Development and Regulations) Rules, 2013			
	Minor Mineral Extraction License for Kanakvali under Maharashtra Minor	19-Mar-19	-	Collector and District Magistrate Office, Sindhudurg
	Mineral Extraction (Development and Regulations) Rules, 2013			
2	Permission of Village Panchayat and state government for Borrow			
	<u>earth</u>			
	Permission for soil excavation on 20 villagers' land	-	-	Sub treasury Officer Kudal & Kankavli, Maharashtra
	Permission for soil excavation in Salgaon on an area of 2.67 hectare.	22-Feb-19	-	Collector and District Magistrate Office, Sindhudurg
	Permission for soil excavation in Anav on an area of 2.87 hectare. Survey	19-Mar-19	-	Collector and District Magistrate Office, Sindhudurg
	number is 15/1.			
	Permission for soil excavation in Kalsuli on an area of 0.61 hectare. Survey	19-Mar-19	-	Collector and District Magistrate Office, Sindhudurg
	number is 43/8, 43/9 and 43/12.			
	Permission for soil excavation in Kasal on an area of 3.73 hectare.	19-Mar-19	-	Collector and District Magistrate Office, Sindhudurg
	Permission for soil excavation in Pavshi on a total area of 1.94 hectare. The	30-Mar-19	-	Collector and District Magistrate Office, Sindhudurg
	survey number is 35/24 (235).			
	Permission for soil excavation in Zarap on an area of 2.74 hectare.	30-Mar-19	-	Collector and District Magistrate Office, Sindhudurg
	Permission for soil excavation in Kalsuli on an area of 0.61 hectare. Survey	25-Dec-19	-	Collector and District Magistrate Office, Sindhudurg
	Number is 43/15 and 43/17.			
	Permission for soil excavation in Zarap on a total area of 2.09 hectare for	25-Dec-19	-	Collector and District Magistrate Office, Sindhudurg
	survey numbers 2653 B/ 2560 B.			

Appendix 3.2 – DKZHL: Summary of approval and licences (2/3)

Sr. No.	Approvals	Date of Issue	Validity	Issuing Authority
3	Permission of Village Panchayat and Pollution control board for	Date of Issue	validity	issuing Authority
J	installation of crushers			
	NOC from Gram Panchayat for Crusher, stone stocks, RMC Plant, hot mix	11-Apr-17	-	Gram Panchayat Office, Bordave
	plant, staff quarters, office building, way bridge and WM Plant subject to relevant conditions.	·		,
	Permission is granted for setting up of stone crusher with maximum allowed	16-Aug-18	-	Maharashtra Pollution Control Board, Regional Office
	quantity of 2800 metric tonne per day.			Kolhapur
	Consent No.: RO-KOLHAPUR/ CONSENT/ 1808000698/ 705/ 18	16-Aug-18	31-12-2021	Maharashtra Pollution Control Board, Regional Office
	Consent to Operate Stone crusher at Kankavali under the Water Act, Air Act and HW and OW (M and TM) Rules			Kolhapur
	Consent No.: RO-KOLHAPUR/ CONSENT/ 1709000847/ 503/ 17	22-Sep-17	Commissioning of the	Maharashtra Pollution Control Board, Regional Office
	Consent to Establish Stone crusher at Kankavali under the Water Act, Air		unit or 5 years,	Kolhapur
	Act and HW and OW (M and TM) Rules		whichever is earlier	
4	Clearance of Pollution Control Board			
	Consent No.: MPCB/ SRO-RATNAGIRI/ CONSENT/ 1707001094 (95/96)/ 17	26-Jul-17	_	Maharashtra Pollution Control Board, Sub Regional
	Consent to Establish Ready Mix Concrete (RMC) plant at Kudal under the			Office, Ratnagiri
	Water Act, Air Act and HW and OW (M and TM) Rules		whichever is earlier	
	Consent No.: MPCB/ SRO-RATNAGIRI/ CONSENT/ 1711000702 (05/07)/ 17	18-Nov-17	31-12-2020	Maharashtra Pollution Control Board, Sub Regional
	Consent to Operate Ready Mix Concrete (RMC) plant at Kudal under the			Office, Ratnagiri
	Water Act, Air Act and HW and OW (M and TM) Rules			
	Consent No.: MPCB/ SRO-RATNAGIRI/ CONSENT/ 1707001093/ 17	26-Jul-17	Commissioning of the	Maharashtra Pollution Control Board, Sub Regional
	Consent to Establish Dry Lean Concrete (DLC) plant at Kudal under the		unit or 5 years,	Office, Ratnagiri
	Water Act, Air Act and HW and OW (M and TM) Rules		whichever is earlier	
	Consent No.: MPCB/ SRO-RATNAGIRI/ CONSENT/ 1711000706/ 17	18-Nov-17	31-12-2020	Maharashtra Pollution Control Board, Sub Regional
	Consent to Operate Dry Lean Concrete (DLC) plant at Kudal under the Water			Office, Ratnagiri
	Act, Air Act and HW and OW (M and TM) Rules			
	Consent No.: RO-KOLHAPUR/ CONSENT/ 1709000848/ 502/ 17	22-Sep-17	J	Maharashtra Pollution Control Board, Regional Office
	Consent to Establish Hot Mix plant at Kankavali under the Water Act, Air Act		unit or 5 years,	Kolhapur
	and HW and OW (M and TM) Rules	10.4	whichever is earlier	M
	Consent No.: RO-KOLHAPUR/ CONSENT/ 1808000695/ 704/ 18	16-Aug-18	31-12-2021	Maharashtra Pollution Control Board, Regional Offic
	Consent to Operate Hot Mix plant at Kankavali under the Water Act, Air Act			Kolhapur
	and HW and OW (M and TM) Rules			

Appendix 3.2 - DKZHL: Summary of approval and licences (3/3)

Sr.									
No.	Approvals	Date of Issue	Validity	Issuing Authority					
5	Permission of state government for cutting of trees								
	Cutting trees in Rambambuli	7-Dec-17	-	Office of Deputy Conservators of Forest					
	Cutting trees in Oras, Wadihamarmala and Pandur	8-Dec-17	-	Office of Deputy Conservators of Forest					
	Cutting trees in Osargaon	6-Feb-18	-	Office of Deputy Conservators of Forest					
	Cutting trees in Kudal, Sangirde and Kankavali	4-Sep-18	-	Office of Deputy Conservators of Forest					
	Cutting trees in Halwal	6-Dec-18	-	Range Forest Officer (Pvt.) Kudal - Kudal					
	Cutting trees in Wagde	24-Dec-18	-	Range Forest Officer (Pvt.) Kudal - Kudal					
	Cutting trees in Betal Bambarde, Powasi, Borbhati, Belnadi, Guldepur,	28-Dec-18	-	Range Forest Officer (Pvt.) Kudal - Kudal					
	Pinguli, Temdhuri Nagar, Bibwane, Mangaon, Salgaon and Zarap								
6	NOC from Gram Panchayat for Camp								
	Camp 2 September 2018 to August 2019	27-Apr-17	-	Gram Panchayat, Salgaon					
	Camp 1 September 2018 to August 2019	11-May-17	-	Gram Panchayat, Bordave					
	Camp 3 September 2018 to August 2019	26-Jul-17	-	Gram Panchayat, Wagde					
7	<u>Labour License</u>								
	Labour License under Contract Labour (Regulation and Abolition) Act, 1970	05-07-2021	05-07-2024	Ministry of Labour & Employment, GOI					
	and Central Rules, 1971								
	Labour License under Contract Labour (Regulation and Abolition) Act, 1970	05-07-2022	05-07-2023	Ministry of Labour & Employment, GOI					
	and Central Rules, 1971								
	Labour License under Contract Labour (Regulation and Abolition) Act, 1970	5-Jul-22	05-07-2023	Ministry of Labour & Employment, GOI					
	and Central Rules, 1971								

Appendix 3.3 – DYWHL: Summary of approval and licences (1/2)

Sr.			V II II.	
No.	Approvals	Date of Issue	Validity	Issuing Authority
1	Permission of state government for cutting of trees			
	Cutting of trees under Maharashtra Tree Cutting Act 1964	09-Nov-17	-	Forest Range Office, Forest Department, Yavatmal
	Cutting of trees under Maharashtra Tree Cutting Act 1964	03-Nov-17	-	Forest Range Office, Forest Department, Jodmoha
	Cutting of trees under Maharashtra Tree Cutting Act 1964	16-Nov-17	-	Forest Range Office, Forest Department, Wardha
2	Permission for diversion of forest land and non-agricultural use			
	Permission for diversion of forest land for construction purposes (Issued to Forest and Revenue Department, Government of Maharashtra)	19-Feb-18	-	Ministry of Environment, Forests and Climate Change Government of India
3	Permission of Village Panchayat and Pollution control board for installation of crushers			
	Temporary non-agricultural permission for shed construction and storage of construction material	5-Aug-17	-	Sub-Divisional Office, Ralegaon
	Temporary non-agricultural permission for shed construction and storage of construction material	5-Aug-17	-	Sub-Divisional Office, Ralegaon
	Temporary non-agricultural permission / industrial permission - crusher plant, storage of construction material	3-Nov-17	30-Nov-20	Tehsildar, Deoli
4	Clearance from Pollution control board for Wet Mix / DLC, Ready Mix (RMC), Dry Sand, Stone Metals			
	Consent to establish under Water Act, Air Act, Hazardous and Other Waste Rules	29-Jul-17	28-Jul-22	Maharashtra Pollution Control Board
	Consent to operate under Water Act, Air Act, Hazardous and Other Waste Rules	13-Nov-17	31-Aug-19	Maharashtra Pollution Control Board
5	Permission of the State Government for extraction of boulders from quarry			
	Permission for mining	5-Sep-17	-	Office of Gram Panchayat, Wabgaon
	Permission for mining	23-Jul-17	-	Office of Gram Panchayat, Bhidi
	Excavation / Mining of minor minerals	13-Sep-17	13-Nov-17	Mining Office, Wardha

Appendix 3.4 – DTAHL: Summary of approval and licences (1/2)

No.	Approvals	Date of Issue	Validity	Issuing Authority
1	Permission of the State Government for extraction of boulders from quarry			
	Minor Mineral Extraction License for Khandala under Maharashtra Minor Mineral			
	Extraction (Development and Regulations) Rules, 2013	28-Jul-17	27-Oct-17	Minor Mineral Branch, Osmanabad District Office
	(22,000 Brass stones - INR 66 lakh)			
	Minor Mineral Extraction License for Khandala under Maharashtra Minor Mineral			
	Extraction (Development and Regulations) Rules, 2013	8-Nov-17	07-Feb-18	Minor Mineral Branch, Osmanabad District Office
	(25,000 Brass stones - INR 75 lakh)			
	Minor Mineral Extraction License for Karla under Maharashtra Minor Mineral			
	Extraction (Development and Regulations) Rules, 2013	1-Jan-18	31-Mar-18	Minor Mineral Branch, Osmanabad District Office
	(25,000 Brass stones - INR 75 lakh)			
	Minor Mineral Extraction License for Karla under Maharashtra Minor Mineral			
	Extraction (Development and Regulations) Rules, 2013	27-Jun-18	26-Sep-18	Minor Mineral Branch, Osmanabad District Office
	(25,000 Brass stones - INR 75 lakh)			
	Minor Mineral Extraction License for Karla under Maharashtra Minor Mineral			
	Extraction (Development and Regulations) Rules, 2013	30-Oct-18	29-Jan-19	Minor Mineral Branch, Osmanabad District Office
	(25,000 Brass stones - INR 75 lakh)			
	Minor Mineral Extraction License for Belkund under Maharashtra Minor Mineral			
	Extraction (Development and Regulations) Rules, 2013	22-Sep-17	31-Mar-18	Minor Mineral Branch, Latur District Office
	(25,000 Brass stones - INR 1 Crore)			
	Minor Mineral Extraction License for Belkund under Maharashtra Minor Mineral			
	Extraction (Development and Regulations) Rules, 2013	12-Dec-17	31-Mar-18	Minor Mineral Branch, Latur District Office
	(25,000 Brass stones - INR 1 Crore)			
	Minor Mineral Extraction License for Belkund under Maharashtra Minor Mineral			
	Extraction (Development and Regulations) Rules, 2013	28-Feb-18	31-Mar-18	Minor Mineral Branch, Latur District Office
	(25,000 Brass stones - INR 1 Crore)			
	Minor Mineral Extraction License for Belkund under Maharashtra Minor Mineral			
	Extraction (Development and Regulations) Rules, 2013	28-Aug-18	31-Dec-18	Minor Mineral Branch, Latur District Office
	(25,000 Brass stones - INR 1 Crore)			
	Minor Mineral Extraction License for Belkund under Maharashtra Minor Mineral			
	Extraction (Development and Regulations) Rules, 2013	28-Nov-18	30-Apr-19	Minor Mineral Branch, Latur District Office
	(25,000 Brass stones - INR 1 Crore)			

Appendix 3.4 - DTAHL: Summary of approval and licences (2/2)

Sr. No.	Approvals	Date of Issue	Validity	Issuing Authority
2	License for use of explosives			
	License for Possession for Use of Explosives	18-Mar-13	31-Mar-16	Petroleum and Explosives Safety Organisation, GOI
	(Issued to M/s Mewara Explosives)	10-IVIAI-13	31-Wai-10	retioleum and Explosives Salety Organisation, GOI
	License to transport explosives in a road van	11-Feb-16	31-Mar-20	Petroleum and Explosives Safety Organisation, GOI
	(Issued to Prithviraj Mewara)	11-1 60-10	31-Wai-20	retroleum and Explosives Salety Organisation, GOI
	License to transport explosives in a road van	25-Jan-16	31-Mar-21	Petroleum and Explosives Safety Organisation, GOI
	(Issued to Prithviraj Mewara)	25 5411 10	31 Mai 21	T cholediti and Explosives Galety Organisation, GOI
	Certificate of competency to carry out blasting	2-Jul-10	5	Petroleum and Explosives Safety Organisation, GOI
	(Issued to Vikas Mewara and Ramdev Gujar)	2 Jul 10		r choleum and Explosives Galety Organisation, GOI
	Certificate of competency to carry out blasting	30-Aug-11	5	Petroleum and Explosives Safety Organisation, GOI
	(Issued to Chandrakant Kadam)	30 / tug 11		r choleum and Explosives Galety Organisation, GOI
3	Permission of state government for cutting of trees			
	Tree cutting permission	15-Sep-17		Range Forest Officer and Tree Officer, Latur
	Tree cutting permission	25-Sep-17		Range Forest Officer and Tree Officer, Tuljapur
4	Clearance of Pollution Control Board			
	Consent No.: RO-Aurangabad/Consent/1910000149			
	Consent to Operate RMC plant and Aggregate (Hot mix) plant at Belkund under the	3-Oct-19	31-Jul-21	Maharashtra Pollution Control Board
	Water Act, Air Act and HW and OW (M and TM) Rules			
	Consent No.: SRO-Latur/Consent/1909001169			
	Consent to Operate RMC plant and Wet mix plant at Khandala under Water Act,	27-Sep-19	31-Jul-22	Maharashtra Pollution Control Board
	Air Act and H&OW (M&TM) Rules			
5	<u>Labour License</u>			
	Labour License under Contract Labour (Regulation and Abolition) Act, 1970 and	8-Aug-17	07-Aug-20	Ministry of Labour & Employment, GOI
	Central Rules, 1971	0-Aug-17	07-Aug-20	Willistry of Labour & Employment, Gor
	Labour License under Contract Labour (Regulation and Abolition) Act, 1970 and	26-Apr-21	25-Apr-22	Ministry of Labour & Employment, GOI
	Central Rules, 1971	20-Apr-21	20-Apr-22	with stry of Labour & Employment, GOI

Appendix 3.5 – DWBHL: Summary of approval and licences (1/2)

Sr. No.	Approvals	Date of Issue	Validity	Issuing Authority
1	Permission of the State Government for extraction of boulders from quarry			
	Mining Licence for extraction in Selu under Maharashtra Minor Mineral Extraction	26-Jul-17	25-Sep-17	District Mining Office, Wardha
	(Development and Regulations) Rules, 2013		·	-
	Order for Extension of Mining Licence for extraction in Selu under Maharashtra Minor Mineral	28-Sep-17	25-Nov-17	Upper District Collector, Wardha
	Extraction (Development and Regulations) Rules, 2013			
	Mining Licence for extraction in Wardha under Maharashtra Minor Mineral Extraction	22-Aug-17	21-Nov-17	District Mining Office, Wardha
	(Development and Regulations) Rules, 2013			
	Mining Licence for extraction in Deoli under Maharashtra Minor Mineral Extraction	13-Sep-17	13-Nov-17	District Mining Office, Wardha
	(Development and Regulations) Rules, 2013			
	Mining Licence for extraction in Wardha under Maharashtra Minor Mineral Extraction	15-Sep-17	13-Nov-17	District Mining Office, Wardha
	(Development and Regulations) Rules, 2013	13-3-6р-17		
	Order for Extension of Mining Licence for extraction in Wardha under Maharashtra Minor	16-Nov-17	15-Jan-18	Upper District Collector, Wardha
	Mineral Extraction (Development and Regulations) Rules, 2013	10 1404 17		
2	Clearing of Pollution control board (Kelzar and Umari)			
	Consent No.: MPCB/1711000400 and Consent No.: MPCB/1711000401	9-Nov-17	31-Aug-19	Maharashtra Pollution Control Board
	Consent to Operate under the Water Act, Air Act and HW and OW (M and TM) Rules			
	Consent No.: MPCB/1707001282 and Consent No.: MPCB/1707001283	29-Jul-17	Commissioning of the	Maharashtra Pollution Control Board
	Consent to Establish under the Water Act, Air Act and HW and OW (M and TM) Rules		Unit or 5 years whichever	
			is earlier	
3	Clearance of Village Panchayats for Asphalt plant			
	NOC for laying machinery, Asphalt Plant / RMC Plant / Crusher / WMM Plant / Diesel Pipe /	20-Jun-17	-	Office of Gram Panchayat, Kelzar
	Electrical Diesel Machine on Land for construction of Butibori to Wardha Road (NH-361).			
	NOC for laying machinery, Asphalt Plant / RMC Plant / Crusher / WMM Plant / Diesel Pipe /	11-Jul-17	3 years	Office of Gram Panchayat, Umari
	Electrical Diesel Machine on Land (Survey No. 184/1, 185) for construction of Butibori to			
	Wardha Road (NH-361).			
	NOC for laying machinery, Asphalt Plant / RMC Plant / Crusher / WMM Plant / Diesel Pipe /	11-Jul-17	3 years	Office of Gram Panchayat, Umari
	Electrical Diesel Machine on Land (Survey No. 269/2) for construction of Butibori to Wardha			
	Road (NH-361).			
	NOC for laying machinery, Asphalt Plant / RMC Plant / Crusher / WMM Plant / Diesel Pipe /	27-Oct-17	-	Office of Gram Panchayat, Ashola
	Electrical Diesel Machine on Land for construction of Butibori to Wardha Road (NH-361).			
	NOC for laying machinery, Asphalt Plant / RMC Plant / Crusher / WMM Plant / Diesel Pipe /	23-Jun-17	_	Office of Gram Panchayat, Bhidi
	Electrical Diesel Machine on Land for construction of Butibori to Wardha Road (NH-361).	20 0dii 17		Omoc of Orall Fationayat, Dilla

Appendix 3.5 – DWBHL: Summary of approval and licences (2/2)

Sr. No.	Approvals	Date of Issue	Validity	Issuing Authority
4	Permission of state government for cutting of trees			
	Tree cutting permission for upgradation of Wardha-Butibori section of NH-361	24-Oct-17	-	Forest Range Officer, Butibori
	Tree cutting permission for upgradation of Wardha-Butibori section of NH-361	16-Nov-17	-	Forest Range Officer, Wardha
	Tree cutting permission for upgradation of Wardha-Butibori section of NH-361	15-Nov-17	-	Forest Range Officer, Hingi
5	Permission of Village Panchayat and Pollution control board for installation of			
	<u>crushers</u>			
	Permission for temporary non-agricultural use for construction of shed for storage purposes	14-Jun-17	30-Jun-18	Tehsildar, Kankavli
	Permission for temporary non-agricultural use for lying Crusher Plant, RMC Plant, Workshop, storage for construction materials, etc.	28-Aug-17	16-May-20	Tehsildar, Selu
6	<u>Labour License</u>			
	Certificate of Registration (ALCN-42/R/72/2017-BOCW) under The Building & Other Construction Workers Act, 1996 & Central Rules, 1998 for the execution of contract work of Wardha to Butibori section of NH-361.	11-Jul-17	04-May-20	Ministry of Labour and Employment Office
	License (ALCN/46/L/127/2017-CL) under The Contract Labour (Regulation & Abolition) Act, 1970 & Central Rules, 1971 for the execution of contract work of Wardha to Butibori section of NH-361.	11-Jul-17	10-Jul-17	Ministry of Labour Office
	License (CLRA/ALCNAGPUR/2020/L-196) under The Contract Labour (Regulation & Abolition) Central Rules,1971 for the execution of contract work of Wardha to Butibori section of NH-361.	19-Nov-20	18-Nov-21	Office of the Licensing Officer
	License (CLRA/ALCNAGPUR/2020/L-196) under The Contract Labour (Regulation & Abolition) Central Rules,1971 for the execution of contract work of Wardha to Butibori section of NH-361.	26-Nov-21	18-Nov-22	Office of the Licensing Officer
7	Permission for laying extra pipes			
	Permission to lay pipes along the canal side for Butibori to Wardha quadrangle road (NH-361)	5-Jul-17	-	Sub-Divisional Engineer, Irrigation Subdivision, Selu.

Appendix 3.6 –DMYHL: Summary of approval and licences (1/2)

Sr. No.	Approvals	Date of Issue	Validity	Issuing Authority
1	Other permits / clearances			
	Environment Health & Safety Manual, Environment Management Plan,	-	-	National Highway Authority of India
	Traffic Management and Safety plan			
2	Permission for power supply			
	Load sanction for power supply new temporary HT consumer	16-Mar-18	6 months	Maharashtra State Distribution Co.Ltd. O.&M. Circle, Yavatma
	Load sanction for power supply new temporary HT consumer	16-Mar-18	6 months	Maharashtra State Distribution Co.Ltd. O.&M. Circle, Yavatma
3	Clearing of Pollution control board for Stone Crusher, DLC, RMC			
	and Sand Classifier (Mhasola and Sukali)			
	Consent to establish under Water Act, Air Act, Hazardous and Other	9-Aug-17	08-Aug-22	Maharashtra Pollution Control Board
	Waste Rules			
	Consent to operate under Water Act, Air Act, Hazardous and Other	7-Dec-17	31-Oct-19	Maharashtra Pollution Control Board
	Waste Rules			
4	Permission of Village Panchayat and Pollution control board for			
	installation of crushers			
	No Objection Certificate, Mhasola	23-Jun-17	-	Gram Panchayat, Mhasola
	No Objection Certificate, Sukali	10-Jul-17	-	Gram Panchayat, Sukali
	No Objection Certificate, Sukali	14-Jul-17	-	Gram Panchayat, Sukali
5	Diesel Storage			
	No objection certificate for HS Diesel Storage Tank, Mhasola	18-Dec-17	-	Office of Sub-Divisional Officer and Magistrate, Yavatmal
	No objection certificate for HS Diesel Storage Tank, Sukali	18-Dec-17	-	Office of Sub-Divisional Officer and Magistrate, Yavatmal

Appendix 3.6 – DMYHL: Summary of approval and licences (2/2)

Sr. No.	Approvals	Date of Issue	Validity	Issuing Authority
6	Labour License			
	Issue of registration certificate under Contract Labour Act	31-Jul-17	-	GOI, Ministry of Labour and Employment
	Contract labour - Issuance of and renewal licence (No ALCH 46(L)/54/2017)	31-Jul-17	30-Jul-21	GOI, Ministry of Labour and Employment
	Issue of registration certificate under Building and Other Construction Workers Act	31-Jul-17	-	GOI, Ministry of Labour and Employment
	Contract labour - Issue of licence (No ALCH 42('R)/4/2017)	31-Jul-17	30-Jul-18	GOI, Ministry of Labour and Employment
	Contract labour - Issuance of and renewal licence (No ALCH 46(L)/54/201	27-Nov-21	26-Nov-22	GOI, Ministry of Labour and Employment
7	Permission of state government for cutting of trees			
	Tree cutting permission for 80.195 km under NHDP phase-IV	27-Oct-17	-	Forest Range Officer, Kali
	Tree cutting permission for 80.195 km under NHDP phase-IV	3-Nov-17	-	Forest Range Officer, South Arni
	Tree cutting permission for 80.195 km under NHDP phase-IV	8-Nov-17	-	Forest Range Officer, Hiwari
	Permission for diversion of forest land for non-agricultural use			
	Diversion of 34.9831 ha of forest land in favour of NHAI	19-Feb-18	-	Ministry of Environment, Forests and climate change
8	<u>License for use of explosives</u>			
	Licence for nitrate mixture, safety fuse and electric and/or Ordinary detonators	5-Feb-02	31-Mar-03	Controller of explosives
	Blasting Permission Letter	2-Nov-17	-	Swapnil Su, Tagade, Sub Divisional Magistrate's Office, Yavatma
	Blasting Permission Letter	2-Nov-17	-	Swapnil Su, Tagade, Sub Divisional Magistrate's Office, Yavatma
9	Permission of the State Government for extraction of boulders			
	from quarry			
	Mhasola boulder permission	6-Nov-18	1 month	Collectorate Yavatmal
	Sukli Boulder permission	27-Feb-19	3 months	Collectorate Yavatmal
	Stone Quarry	27-Feb-19	3 months	Collectorate Yavatmal

Appendix 3.7 - DGKHL: Summary of approval and licences

Sr. No.	Approvals	Date of Issue	Validity	Issuing Authority
1	Permission of Village Panchayat for installation of crushers, RMC, HMP,			
1	Weigh Bridge, camp, etc			
	NOC from Village Panchayat	17-Jul-18	3 years	Gram Panchayat - Atka Village
	NOC from Village Panchayat	19-Jul-18	3 years	Gram Panchayat - Ghujhadih Village
2	Permission for Camp and Stockyard		-	· · · · · ·
	Certificate of dealer registration	4-Dec-18		Gram Panchayat - Sontyam Village
3	License to work a factory			
	License of Inspector of factories or other competent authority for setting up Plant		21 Dec 10	Inappartor of factories, Cividle
	at Atka		31-Dec-19	Inspector of factories, Giridh
	License of Inspector of factories or other competent authority for setting up Plant		21 Dec 10	Inapparent of factories, Cividle
	at Ghujadih		31-Dec-19	Inspector of factories, Giridh
4	Clearing of Pollution Control Board			
	Consent to establish ready mix concrete in Atkadih	9-Jan-19	6 months	Jharkhand State Pollution control board
	Consent to operate ready mix concrete in Atkadih	27-Dec-19	31-Dec-21	Jharkhand State Pollution control board
	Consent to establish ready mix concrete in Ghujadih	24-Jan-19	6 months	Jharkhand State Pollution control board
	Consent to operate ready mix concrete in Ghujadih	31-Dec-19	31-Dec-21	Jharkhand State Pollution control board
5	Permission from Department of Mines & Geology			
	Temporary permission for excavation of stone at Ghujadih	16-May-19		Department of Mines & Geology
	Temporary permission for excavation of stone at Atkadih	16-May-19		Department of Mines & Geology
6	Permission for cutting trees			
	Tree felling permission	3-Jan-19		
	Tree felling permission	10-May-19		
	Tree felling permission	2-Jul-19		
7	Labour License			
	License of Contract Labour (for 300 workers per day)	20-Oct-21	9-Oct-22	GOI, Ministry of Labour and Employment
8	Certificate of registration for employer			
	Certificate of registration for employer (Under Rule 24(1) of the Building and Other			
	Construction Workers (Regulation of Employment and Conditions of Service)	05-Mar-20		GOI, Registering Officer
	Central Rules, 1998)			
9	Permission for diversion of forest land and non-agricultural use			
	Permission for diversion of forest land for construction purposes	19-Feb-18	-	Ministry of Environment, Forests and Climate Change - Government of India
10	Handing over site land			
	Handing over of the area of the quarry lease to excavate the boulders	17-Oct-17	16-Oct-27	Permission from private land owner
	Handing over of the area of the quarry lease to excavate the boulders	12-Mar-11	5-Mar-20	Permission from private land owner
	Handing over of the area of the quarry lease to excavate the boulders	22-Oct-19	3 years	Department of Mines & Geology
	Handing over of the area of the quarry lease to excavate the boulders	22-Oct-19	3 years	Department of Mines & Geology
	Handing over of the area for removal of sand at Giridih	28-Nov-19	,	Permission from private land owner

Appendix 3.8 – DAAHL: Summary of approval and licences

Sr. No.	Approvals	Date of Issue	Validity	Issuing Authority
1	Permission of Village Panchayat for installation of crushers, RMC, HMP,			
1	Weigh Bridge, camp, etc			
	NOC from Village Panchayat	23-Jul-18	-	Gram Panchayat - Sontyam Village
	NOC from Village Panchayat	15-Mar-18	-	Gram Panchayat - Mogalipuram Village
2	Handing over site land			
	Handing over of the area of the quarry lease to excavate the boulders	21-Aug-18	4 years	Permission from private land owner
3	License for use of explosives	-	•	
	License is granted to M/s Dilip Buildcon Ltd. which is valid for petroleum	7.5-1-40		Patralaura and Fundaciona Orfoto Oppositation Oct.
	consumer pump	7-Feb-19		Petroleum and Explosives Safety Organisation, Govt. of India
4	Permission for Camp and Stockyard			
	NOC for Proposed Own Consumer outlet facitlities to meet the diesel	4 D 40		Once Bank and Ocations Village
	requirements	4-Dec-18		Gram Panchayat - Sontyam Village
5	Permission for land conversion from Revenue Divisional Officer			
	Conversion of agricultural land into non agricultural land	23-Nov-18		Revenue Divisional Officer
6	Electricity			
	Extension of HT temporary supply to Jawadi Nagendra Kumar	22-Apr-19		Executive Engineer operation : zone III : Vishakhapatnam
	Provisional Approval of drawings- electrical installation exceeding 650V	20-Apr-19	1 year	Govt of Andhra Pradesh : Directorate of electrical safety
	Provisional Approval of drawings- electrical installation exceeding 650V	3-May-19	1 year	Govt of Andhra Pradesh : Directorate of electrical safety
7	Clearing of Pollution Control Board		,	,
	Consent for establishment of stone crusher at sontyam village	27-Aug-18		Andhra Pradesh Pollution control board
	Consent for establishment of ready mix concrete under Water Act, Air Act	30-Oct-18	3 years	Andhra Pradesh Pollution control board
	Consent to operate the industrial plant under Water Act, Air Act to discharge the	40 1 40		A D
	effluents from the outlets and Emissions from the chimney's at Anakapalli	18-Jan-19	31-Dec-21	Andhra Pradesh Pollution control board
	Consent to operate the industrial plant under Water Act, Air Act to discharge the			
	effluents from the outlets and Emissions from the chimney's at Vavilapadu	27-Dec-18	31-Oct-21	Andhra Pradesh Pollution control board
8	Permission from Department of Mines & Geology			
	Temporary permission for excavation of 1000 cubic meter of gravel in survey no.	00 1 10		A 14 4 E 4 4 D 4 4 4 ME 00 L
	108 of Gorinta Village.	23-Jan-19		Assistant director of Department of Mines & Geology
	Temporary permission for excavation of 2000 cubic meter of gravel in survey no.			
	258 of Gidijala Village.	11-Nov-19		Assistant director of Department of Mines & Geology
	Temporary permission for excavation of 3000 cubic meter of gravel in survey no.	40.11 40		A 14 4 E 4 4 D 4 4 4 ME 00 L
	258 of Gidijala Village.	13-Nov-19		Assistant director of Department of Mines & Geology
9	Permission for cutting trees			
	Tree felling permission	31-Aug-18		Ministry of road transport & highways
10	Labour License			, ,
	License of Contract Labour (for 200 workers per day)	18-May-22	7-Jun-23	GOI, Ministry of Labour and Employment
11	License to work a factory	•		• •
	License of Inspector of factories for setting up Plant at Sontayam	1-Jun-19		Inspector of factories, Vishakhapatnam
	License of Inspector of factories for setting up Plant at Sontayam	12-Apr-19		Inspector of factories, Vishakhapatnam
	License of Inspector of factories for setting up Plant at Koduru	20-Jun-18		Inspector of factories, Vishakhapatnam
	License of Inspector of factories for setting up Plant at Mogalipuram	4-Jul-19		Inspector of factories, Vishakhapatnam
_	and the state of t			

Appendix 3.9 – DBBHL: Summary of approval and licences

Sr. No.	Approvals	Date of Issue	Validity	Issuing Authority
1	Permission of Village Panchayat for installation of crushers, HMP, WMM			
'	Plant, Workshop, Laboratory etc			
	NOC from Village Panchayat	28-Jul-18	-	Gram Panchayat - Hirehal Village
2	Clearing of Pollution Control Board			
	Consent for operation of commercial production activity under Water Act, Air Act	11-May-21	29-Jun-21	Andhra Pradesh Pollution control board
	Consent to operate the industrial plant under Water Act, Air Act to discharge the			
	effluents from the outlets and the quantity of Emissions per hour from the chimney's at Madanhalli	4-Jul-20	28-Feb-21	Andhra Pradesh Pollution control board
	Consent to operate the industrial plant under Water Act, Air Act to discharge the			
	effluents from the outlets and the quantity of Emissions per hour from the chimney's at Madanhalli	19-Mar-19	28-Feb-21	Andhra Pradesh Pollution control board
	Consent for establishment of stone crusher at Madanhalli	5-Feb-19	7 years	Andhra Pradesh Pollution control board
3	Permission for land conversion from Revenue Divisional Officer		,	
	Conversion of agricultural land into non agricultural land	27-Aug-21	26-Aug-21	Revenue Divisional Officer
4	Electricity		- J	
	Power supply for Hirehal operation sub division	4-Dec-19		Southern Power distribution company of A.P. Ltd.
	Power Supply & temporary HT installation for Molakalmuru Sub Division	20-Jan-20		Bangalore Electricity Supply Company Limted
5	Permission from Department of Mines & Geology			<u> </u>
	Temporary permission for road metal & building stone	28-Nov-18	10 years	Deputy director of Department of Mines & Geology
6	Permission for cutting trees		•	
	Permission for cutting of road side trees	28-Dec-18		Deputy Conservator of forest Chitradurga Division
7	Labour License			
	License of Contract Labour	21-Feb-19	20-Feb-23	GOI, Ministry of Labour and Employment
8	Certificate of registration for employer			<u>'</u>
	Certificate of registration for employer (Under Rule 24(1) of the Building and Other			
	Construction Workers (Regulation of Employment and Conditions of Service)	03-Jun-20		GOI, Registering Officer
	Central Rules, 1998)			
9	Handing over site land			
	NOC for 2 Acres land - Survey No. 9-3, Jajarkal Village, Hirehal Taluka,	2 May 24		Demoissing from what land arms
	Anantapuram District	3-Mar-21		Permission from private land owner
	NOC for 3.29 Acres land - Nagasamudra Village, Molakalamuru, Chitradurga	21-Jul-20		Permission from private land owner
	NOC for 3.13 Acres land - Gowrasamudra Village, Molakalamuru, Chitradurga	21-Jul-20		Permission from private land owner

Appendix 3.10 - DSBHL: Summary of approval and licences

Sr. No.	Approvals	Date of Issue	Validity	Issuing Authority
1	Explosive Permission			
	No Objection certificate	27-Dec-18	31-Mar-22	Office of the District Collector and District Magistrate, sangli
2	Clearing of Pollution Control Board			
	Consent to establish under Section 25 of the Water (Prevention and control of	1-Nov-18	30-Nov-23	Maharaahtra Ballutian Cantral Board Basianal Office Kalhanur
	Pollution) Act, 1947	1-NOV-10	30-1100-23	Maharashtra Pollution Control Board, Regional Office, Kolhapur
3	Permission for Cutting of Trees			
	Approval of Tree Cutting Permission	19-Jul-18		National Highway Authority of India
	Consent for Tree cutting Sangli	4-Jul-18		National Highway Authority of India
4	Weigh Bridge Certificate			
	Certificate of Verification	9-Dec-19		Food, Civil Supply and Consumer Protection Department Legal
	Certificate of Verification	9-Dec-19		Metrology Department
	Certificate of Verification	31-Jan-20		Food, Civil Supply and Consumer Protection Department Legal
	Certificate of Verification	31-Jan-20		Metrology Department
5	<u>Labour License</u>			
	CERTIFICATE OF REGISTRATION FOR EMPLOYER	8-Apr-19		
	License under contract labour Act, 1970	9-Jul-22	09-Jul-22	Ministry of labour & Employement

Appendix 3.11 – DBCHL: Summary of approval and licences

Sr. No.	Approvals	Date of Issue	Validity	Issuing Authority
1	Permission of State Govt. for extraction of boulders from quarry			
	Quarrying of Building Stone	26-May-17		District Level Environment Impact Assesment Authority
	Quarrying Licence	24-Jan-18		
2	Permission of village panchayat & Pollution control board for installation			
2	of Crushers			
	Consent for blasting operations	26-May-16		
3	Clearance of Pollutin control board for setting up batching plant			
	Combined consent for discharge of effluents under water & emission under air,	12-Nov-19	26-Apr-22	Karnataka Pollution Control Board
	Monnekote	12-1101-19	20-Apr-22	Namataka i oliution control board
	Combined consent for discharge of effluents under water & emission under air,	25-Sep-19	26-Apr-22	Karnataka Pollution Control Board
	Chitradurga	20-0cp-10	20-Api-22	Namataka i dilution dontroi board
4	Permission of village panchayat & state govt. for borrow earth			
	Permission of lifting of soil (silt) from zp tank	27-Aug-19		P.R.E.sub-division, Challakere
5	Permission of State Govt. for cutting trees			
	Tree felling permission	26-Nov-18		Ministry of Road Transport & Highways
	Tree felling permission	21-Feb-19		Ministry of Environment, Forests & Climate Change
6	Any other permits & clearances as per applicable laws			
	Electrical Installation Drawing Approval	17-Jul-19		Electrical Inspectorate, Government of Karnataka
	Electrical Installation Drawing Approval	3-Oct-19		Electrical Inspectorate, Government of Karnataka
^				

Appendix 3.12 - DCBHL: Summary of approval and licences

r. No.	Approvals	Date of Issue	Validity	Issuing Authority
1	Permission of State Govt. for extraction of boulders from quarry			
	Consent to operate in Rahadpur	5-Dec-18	1.5 years	State Pollution Control Board, Odisha
	Consent to operate for new operation of mines	19-Mar-18	4 years	State Pollution Control Board, Odisha
	Consent to operate for new operation of mines	8-Mar-18	4 years	State Pollution Control Board, Odisha
2	Clearing of Pollution Control Board for installation of crushers			
	Consent for instalaltion of crushers in Dankari	26-Sep-18	3 Years	State Pollution Control Board, Odisha
	No Objection certificate	24-Sep-18	28-Feb-21	Gram Panchayat - BAYANBANAPUR
	Consent for discharge of sewage and trade effluent under Water Act	21-Dec-18	31-Mar-21	State Pollution Control Board, Odisha
	No Objection certificate for Nuelpur	30-Jul-18	3 Years	State Pollution Control Board, Odisha
	Environmental Clearance	27-Jul-17		State Environment Assesment Authority, Odisha
3	Explosive Permission			
	No objection Certificate	24-Aug-18		Revenue Divisional Officer
4	Clearing of Pollution Control Board for setting up batching plant			
	No objection Certificate for setting up crusher plant	10-May-18		Gram Panchayat - Gelpur
	Consent for discharge of sewage and trade effluent under Water Act	25-Mar-21		State Pollution Control Board, Odisha
	No Objection certificate	24-Sep-18		Gram Panchayat - BAYANBANAPUR
5	Clearing of Pollution Control Board for setting up Asphalt plant			
	Consent for discharge of sewage and trade effluent under Water Act	25-Mar-21		State Pollution Control Board, Odisha
	Consent to establish commercial operations	26-Mar-19		State Pollution Control Board, Odisha
6	Permission for Borrowing Earth			
	Grant of Quarry Permit	26-Mar-19	15 days	Office of the Tehsildar, Maitapur
7	Permission for cutting trees			
	Permission for cutting of road side trees	25-Apr-19	1 month	Office of the Divisional Forest Officer, Ghatakula, Nuapada
	Permission for cutting of road side trees	4-Feb-19		National Highways Authority of India
8	HSD Pump License			
	Petrol Pump Permission	25-Oct-18		District Office, Bhadrak
` - · · ·	v. In rotmont Monogor			

Appendix 3.13 – DRSHL: Summary of approval and licences

Approvals	Date of Issue	Validity	Issuing Authority
Permission of State Govt. for extraction of boulders from quarry			
Stockyard Permission	12-Jun-19	2 Years	Office of the District Collector, Sidhi, Madhya Pradesh
Stockyard Permission	24-Aug-19	2 Years	Office of the District Collector, Sidhi, Madhya Pradesh
Mining and Royalty Rates	1-Jan-20		Madhya Pradesh State Government
Stone Transportation Permission	8-May-19		Office of the District Collector, Rewa, Madhya Pradesh
Permission of Village Panchayat for installation of crushers			
NOC from Village Panchayat	5-Jun-18		Gram Panchayat - Barsaita Village
Explosive Permission			
No Objection certificate	10-Oct-18		Gram Panchayat - Sidhi Village
Permission for drawing water from rivers			
No Objection certificate	30-Mar-19		Gram Panchayat - Rewa
Permission for setting up batching plants			
No Objection certificate	5-Jun-18		Gram Panchayat - Barsaita Village
Clearing of Pollution Control Board			
No Objection certificate			
Permission for Borrowing Earth			
No Objection certificate	8-Jul-18		Gram Panchayat - Raipur
Permission for cutting trees			
Permission for outting of road side trace / Forget Permission	24 Apr 10		GOI, Ministry of Environment, forest and climate change Regional
remission of calling of load side flees / Folest Femission	24-Api-10		Office, Bhopal
Electricity Connection Permission/ HSD Pump License			
No Objection certificate	8-May-18		Gram Panchayat - Koshta Kotar
No Objection certificate	5-Jun-18		Gram Panchayat - Barsaita Village
No Objection certificate	4-Aug-18		Gram Panchayat - Mohaniya
	Permission of State Govt. for extraction of boulders from quarry Stockyard Permission Stockyard Permission Mining and Royalty Rates Stone Transportation Permission Permission of Village Panchayat for installation of crushers NOC from Village Panchayat Explosive Permission No Objection certificate Permission for drawing water from rivers No Objection certificate Permission for setting up batching plants No Objection certificate Clearing of Pollution Control Board No Objection certificate Permission for Borrowing Earth No Objection certificate Permission for cutting trees Permission for cutting of road side trees / Forest Permission Electricity Connection Permission/ HSD Pump License No Objection certificate	Permission of State Govt. for extraction of boulders from quarry	Permission of State Govt. for extraction of boulders from quarryStockyard Permission12-Jun-192 YearsStockyard Permission24-Aug-192 YearsMining and Royalty Rates1-Jan-20Stone Transportation Permission8-May-19Permission of Village Panchayat for installation of crushersNOC from Village Panchayat5-Jun-18Explosive PermissionNo Objection certificate10-Oct-18Permission for drawing water from riversNo Objection certificate30-Mar-19Permission for setting up batching plantsNo Objection certificate5-Jun-18Clearing of Pollution Control BoardNo Objection certificate8-Jul-18Permission for Borrowing EarthNo Objection certificate8-Jul-18Permission for cutting treesPermission for cutting of road side trees / Forest Permission24-Apr-18Electricity Connection Permission/ HSD Pump LicenseNo Objection certificate8-May-18No Objection certificate5-Jun-18

Appendix 3.14 - DBNHL: Summary of approval and licences

Sr. No.	Approvals	Date of Issue	Validity	Issuing Authority
1	Permission of State Govt. for extraction of boulders from quarry			
	Agreement for carriage, drilling & blating operation	19-Aug-18		
	Environment Clearance	2-Mar-20	2 years	State Level Impact Assesment Authority - Karnataka
	Quarrying Licence	8-Aug-18		Sub-Registrar of Ramanagara District
2	Permission of village panchayat & Pollution control board for installation of Crushers			
	Crusher Licence	22-Apr-19		Gopahali Gram Panchayat
	No Objection Certificate, Ramanahali Village	3-Dec-18		Gopahali Gram Panchayat
	Consent for discharge of emissions under the air	13-Mar-19	1.5 years	Karnataka Pollution Control Board
	Consent for Operation, Bilagumba Village	24-May-21	30-Sep-23	Karnataka Pollution Control Board
3	<u>License for use of explosives</u>			
	Bypass Blasting Permission	15-Mar-19		District Magistrate, Ramangara district
	Quarry Vlasting No Objection Certificate	13-Feb-19		District Magistrate, Ramangara district
4	Permission of state Govt. for drawing water from rivers (or reservoirs)			
	Minor Irrigation Permission	29-Oct-18		
5	Licence from Inspector of Factories or other competent authority for setting up batching plants			
	Licence to Work a Factory, Vishakapatnam	25-Mar-19		
6	Clearance of Pollution Control Board for setting up batching plant			
	Consent for discharge of emissions under the air & affluents under the water, Bilagumb Village	17-Feb-19	31-Dec-28	Karnataka Pollution Control Board
	Consent for discharge of emissions under the air & affluents under the water, Bairapatna Village	17-Feb-19	31-Dec-28	Karnataka Pollution Control Board
	Consent for discharge of emissions under the air & affluents under the water, Belakere Village	20-May-19	31-Dec-28	Karnataka Pollution Control Board
7	Clearance of village panchayat & Pollution control board for Asphalt Plant			
	Consent for discharge of emissions under the air & affluents under the water, Belakere Village	29-Jul-19	9-Oct-22	Karnataka Pollution Control Board
8	Permission of State Govt. for cutting trees			
	Tree Felling Permission of Bangalore South Taluk-Reg	05-Jul-18		Ministry of Road Transport & Highways
9	Any other permits & clearances as per applicable laws			
	Electricity Connection Permission, Vishakapatnam	22-Apr-19	-	Eastern Distribution Company of A.P. Ltd

Source: Investment Manager

Appendix 3.15 – DAVTL: Summary of approval and licences

I have not been provided with any documents for this SPV. However, SPV has received PCOD/COD and has also started receiving annuity payments.

Appendix 3.16 - DBSTL: Summary of approval and licences (1/3)

r. No.	Approvals	Date of Issue	Validity	Issuing Authority
1	Permission for diversion of forest land			
	Permission granted for diversion of 12.026 hectare of Reserved, Protected and Revenue forest land for construction of Betul-Parasia road, State Highway no. 43.	26-Feb-18	-	Ministry of Environment, Forest and Climate Change, Western Region, Bhopal, Government of India
	Permission granted for diversion of forest land for widening and upgradation of Betul project road passing through Satpura-Pench corridor	5-May-17	-	State Chief Wildlife Wardens Office, Madhya Pradesh
	Permission granted for diversion of 19.653 hectare of Reserved, Protected and Revenue forest land for construction of Betul-Parasia road, State Highway no. 43 in Chhindwara District of MP.	10-Nov-15	-	Office of Forest Divisional Officer, West Chhindwara Forest Division
	NoC from Gram Panchayat for carrying out road construction work of Betul- Parasia, National Highway 43 on forest land of the village.	3-Oct-13	-	Gram Panchayat, Kumhartek
	NoC from Gram Panchayat for carrying out road construction work of Betul- Parasia, National Highway 43 on forest land of the village.	5-Oct-13	-	Gram Panchayat, Maramjhiri
	Certicate for land diversion of 33.660 hectares of forest land	24-Mar-14	-	Office of Collector, Betul
	Permission granted for diversion of forest land for widening and upgradation of Betul zone.	11-Feb-14	-	Office of deputy forest officer, Betul
	Proposal for diversion of Affected forest land	17-Jan-14	-	Office of Forest Zone Officer Sarni

Appendix 3.16 – DBSTL: Summary of approval and licences (2/3)

Sr. No.	Approvals	Date of Issue	Validity	Issuing Authority
2	Permission for Commercial use of land			
	Land measuring upto 0.809 hectare in Ghoradogri taken on lease for	2-Apr-14	FY 2013-14 and	Court, Sub-Divisional Officer (Revenue), Shahpu
	setting up plant and construction of temporary office / camp for storage of		FY 2014-15	Distt. Betul
	materials and machinery which will be used for construction of road.			
	Land measuring upto 0.405 hectare in Ghoradogri, taken on lease for	2-Apr-14		Court, Sub-Divisional Officer (Revenue), Shahpu
	construction of temporary office / camp for storage of materials and		FY 2014-15	Distt. Betul
	machinery which will be used for construction of road.		= >/ 22/2 // 1	
	Land measuring upto 0.405 hectare in Ghoradogri, taken on lease for	2-Apr-14		Court, Sub-Divisional Officer (Revenue), Shahpu
	construction of temporary office / camp for storage of materials and		FY 2014-15	Distt. Betul
	machinery which will be used for construction of road.	F Com 12		Cross Danahayat Office Charadagri Datul
	Permission for setting up temporary office / camp in Ghoradogri, Betul for facilitating construction of road.	5-Sep-13	-	Gram Panchayat Office, Ghoradogri, Betul
	lacilitating construction of load.			
3	Permission for Extraction Work and Setting-up plant			
	Permission for extraction of stone from 0.959 hectares of land.	4-Oct-13	-	Gram Panchayat Office, Ghogri Rayat
	Permission granted for extraction of 2000 mm Muram and 25000 mm stone	3-Oct-13	-	Office Colletor (Mineral Branch), Betul
	from area of 1.250 hectares out of total 1.805 hectares and 500 mm Muram			
	and 5000 mm stone from area of 0.250 hectares out of total 1.505			
	hectares.			
	NoC for establishment of stone crusher on 0.765 hectares of land.	27-Jan-14	-	Gram Panchayat Office, Ghogri Rayat and Janpad Panchayat, Parrasia, Chindwara M.P.
	Permission granted for setting-up RMC plant and DG Set on 1.892 acre of	27-Jan-14	-	Gram Panchayat Office, Ghogri Rayat and
	land.			Janpad Panchayat, Parrasia, Chindwara M.P.
	Permission for setting-up DVM plant on 2.10 acre land.	27-Jan-14	-	Gram Panchayat Office, Ghogri Rayat and
				Janpad Panchayat, Parrasia, Chindwara M.P.
	Permission for setting-up WMM plant on 2.02 acre land.	27-Jan-14	-	Gram Panchayat Office, Ghogri Rayat and
				Janpad Panchayat, Parrasia, Chindwara M.P.
4	Approval of Drawings			
	Drawings for development and operation of Betul Sarni Parasia road on BOT basis.	10-Mar-14	-	Theme Engineering Services Pvt. Ltd.

Appendix 3.16 – DBSTL: Summary of approval and licences (3/3)

Sr. No.	Approvals	Date of Issue	Validity	Issuing Authority		
5	Permission of state government for cutting of trees					
	Permission greanted for Cutting trees for widening and contruction of two-	4-Mar-14	-	Offiice of Forest Officer, North Betul Forest		
	lane road stated in order dated 8-5-12			Division		
	Letter for permission regarding felling of trees in Betul, Sarani, Tika Dhana,	8-May-12	-	Court Collector, Betul		
	Junnadev and Parasia					
	Promissory note	3-Mar-14	-	Madhya Pradesh road development Corporation		
				limited		
	Permission greanted for Cutting trees for widening and contruction of two-	6-Mar-14	-	Offiice of Forest Officer, North Betul Forest		
	lane road stated in order dated 8-5-12			Division		
0	Provided on for Land Planatan					
6	Permission for Land Diversion Const Ombor Surger No. 25 . 0.4 hosteres	2 Apr 14	2	Cub Divisional Officer (Devenue) Derecia		
	Gopal Omkar - Survey No. 36 - 0.4 hectares	2-Apr-14	2 years	Sub-Divisional Officer (Revenue), Parasia		
	Ramdas Ramkrishna - Survey No. 34/1, 34/2, 34/3 - 0.757 hectares	2-Apr-14	2 years	Sub-Divisional Officer (Revenue), Parasia		
	Joheb Hasan - Survey No. 12/1 - 1 hectare	2-Apr-14	2 years	Sub-Divisional Officer (Revenue), Parasia Sub-Divisional Officer (Revenue), Parasia		
	Baikundth Rai - Survey No. 33 - 0.765 hectares	2-Apr-14	2 years	, , ,		
	Nawnit - Survey No. 40 - 0.279 hectares	2-Apr-14	2 years	Sub-Divisional Officer (Revenue), Parasia		
7	Permission for construction of pond					
	Consent for construction of pond in 2 acres of land in Junnardeo Village	4-Mar-14	-	Office of the Collector (Mining Branch),		
				Chhindwara		
8	Permission of the State Government for extraction of boulders from					
	quarry					
	Temporary permit for excavation and transportation of mineral stone/ ballast	25-Oct-13	23-Oct-14	Office of the Collector (Mining Branch),		
				Chhindwara		
9	Clearance of Pollution Control Board					
	For Hot Mix and WMM Plant	21-Mar-14	31-Dec-14	M.P. Pollution Control Board		
	For RMC Mix and Stone Chips	21-Mar-14	31-Dec-14	M.P. Pollution Control Board		

Appendix 3.17 - DHDTL: Summary of approval and licences

Sr. No. 1		Date of Issue	Validity	Issuing Authority
	Handing /taking over the land for the development of Hata-Darguan (SH 48) road section.	9-Nov-15	-	MP Road Development Corporation Ltd.

Source: Investment Manager

Appendix 3.18 - DSSTL: Summary of approval and licences

I have not been provided with any documents for this SPV. However, SPV has received PCOD/COD and has also started receiving annuity payments.

Appendix 3.19 –Sitamau: Summary of approval and licences

Sr. No.	Approvals	Date of Issue	Validity	Issuing Authority
1	Handing over site land			
	Handing over the right to access over the site - 112.218 hectares (99.80% of the total land propose)	03-May-12	-	Madhya Pradesh Road Development Corporation Ltd

Appendix 3.20 - DMSTL: Summary of approval and licences

r. No.	Approvals	Date of Issue	Validity	Issuing Authority
1	Annual safety report	22-Aug-16	-	Madhya Pradesh Road Development Corporation Limited
2	Permission of state government for cutting of trees			
	Permission for cutting trees for Upgradation work of the route passing through the forest area	7-Aug-13	-	General Forest Division, Khandwa
	Permission for cutting trees obstructing in upgrading/widening of roads	30-Jun-12	-	Sub divisional Officer, Khandwa
3	Permission of the State Government for extraction of boulders from quarry			
	Permission for extraction of Stone Boulder and Murum Quarry in Village Cheerakhan, Khandwa	26-Feb-13	-	State Environment Impact Assessment Authority, MF
	Permission for extraction of Stone Boulder and Murum Quarry in Village Udaipur Raiyyat, Khandwa	27-Feb-13	-	State Environment Impact Assessment Authority, MF
	Granting permission for excavation of minerals	11-Sep-13	-	Office of Collector (Mineral), District Khandwa
	Permission for setting up a temporary stone crusher and hard mix plant for extraction of minerals	19-Mar-12	-	Office of Collector (Mineral), District Khandwa

Source: Investment Manager

Appendix 3.21 - DUNTL: Summary of approval and licences

I have not been provided with any documents for this SPV. However, SPV has received PCOD/COD and has also started receiving annuity payments.

Appendix 3.22 - DSBTL: Summary of approval and licences

Sr. No.	Approvals	Date of Issue	Validity	Issuing Authority
1	Handing over site land			
	Handing over of site for pre-construction / construction activities	14-Sep-11	-	Madhya Pradesh Road Development Corporation Ltd

Source: Investment Manager

Appendix 3.23 – DPRTL: Summary of approval and licences

Sr. No.	Approvals	Date of Issue	Validity	Issuing Authority
1	Handing over site land			
	Permission for handing over of "Right of access to the site" for	28-Oct-15	-	Madhya Pradesh Road Development
	development of Patan - Tendukheda- Rehli Road			Corporation Limited
2	Permission of state government for cutting of trees			
	Permission to upgradation of road which comes under Nauradehi	12-Jan-17	-	Office of the Forest Officer, Nauradehi
	Sanctuary			

Source: Investment Manager

Appendix 3.24 – DTNTL: Summary of approval and licences

Sr. No.	Approvals	Date of Issue	Validity	Issuing Authority
	Handing over site land			
1	Handing over of road for development work - 14,60,800 sq. meter	13-Aug-14	-	Madhya Pradesh Road Development Corporation Ltd

Appendix 3.25 - DNMTL: Summary of approval and licences

Sr. No.	Approvals	Date of Issue	Validity	Issuing Authority		
1	Permission of state government for cutting of trees			-		
	Diversion of 39.69 hectare protected forest land in Kheda	18-May-12	-	Forest and Environment Department, Govt. of Gujra		
	District of Gujrat					
	Diversion of 39.69 hectare protected forest land in Kheda	15-Feb-12	-	Ministry of Environment and Forests, Govt. of India		
	District of Gujrat					
	Diversion of 39.06 hectare protected forest land in	23-Jul-12	-	Ministry of Environment and Forests, Govt. of India		
	Sabarkantha District of Gujrat					
	Diversion of 39.06 hectare protected forest land in	27-Jul-12	-	Forest and Environment Department, Govt. of Gujra		
	Sabarkantha District of Gujrat					
2	Clearance of Pollution Control Board					
	Consent No.: GPCB/ CTE-KH/ 559169	16-Mar-20	17-Feb-27	Gujrat Pollution Control Board, Gandhinagar		
	Consent to Establish Asphalt Concrete plant at Kheda under					
	the Water Act, Air Act and HW and OW (M and TM) Rules					
3	Setting up industrial unit for operation of plant or carrying out industrial activity	1-Sep-20	9-Aug-25	Gujrat Pollution Control Board, Nadiad		
4	Workmen's Compensation Policy	18-Feb-20	30-Jan-21	The New India Assurance Company Limited		
5	Workmen's Compensation Policy	30-Jan-22	30-Jan-23	Reliance General Insurance Co Ltd		
6	Project Insurance Policy	27-Mar-20	1 year	National Insurance Company Limited		
7	Industrial All Risk Policy	28-Mar-22	1 year	The Oriental Insurance Company Limited		
8	Oriental Bharat Laghu Udyam Suraksha Policy	28-Mar-22	1 year	The Oriental Insurance Company Limited		

Appendix 3.26 - DBDTL: Summary of approval and licences

Sr. No.	Approvals	Date of Issue	Validity	Issuing Authority
1	Handing over site land			
	Handing over of Bankhalfata-Dogawa site for development of road measuring total length of 65.40 kms.	26-Mar-13	-	Madhya Pradesh Road Development Corporation limited
2	Permission for upgradation of route			
	NOC for upgradation of route from Mandla to Seldamal and NOC from Forest Officer	30-Nov-12	-	NHDC Limited, Govt. of Madhya Pradesh

Source: Investment Manager

Appendix 3.27 - DJSTL: Summary of approval and licences

Sr. No.	Approvals	Date of Issue	Validity	Issuing Authority
1	Handing over site land			
	Permission for handing over of "Right of access to the site" for development of Road	14-May-13	-	Madhya Pradesh Road Development Corporation Limited
2	Permission of state government for cutting of trees			
	Permission for cutting tress for obstruction in the widening of the route	6-Jun-13	-	Collector, Ratlam

Appendix 3.28 - DMHTL: Summary of approval and licences (1/3)

I have been provided with the supplementary agreement entered with the Governor of Karnataka, which stated that all listed approvals therein are in place. It is to be noted that I was provided with only few documents (like NOC from Tehsildar and NOC from Gram Panchayat for installation of crusher plant) to verify this permit status. However, SPV has received PCOD/COD and has also started receiving annuity payments.

Sr. No.	Approvals	Permit Status	Management Comments
1	Permission for new quarries from Department of Mines and Geology, State Pollution Control Board, land conversion from State Revenue Department and District Administration. If mining area comes under forest land, permission from State Forest Department	Conditionally fulfilled	Concessionaire has identified 2 quarries for the project, i.e. (i) Devanagere district (government quarry); (ii) Koyilagaratti (private quarry). Permission from Department of Mines & Geology, PCB and land conversion permission for development of quarry is pending with the District Commissioner. NOC form the Village Panchayat have been received. Conditionally, accepted based on submission of all applicable permits to KRDCL before carrying out quarrying operations.
2	Permission of Village Panchayat and Pollution Control Board for and installation of crushers	Conditionally fulfilled	Concessionaire is installing new crushers at Devanagere district and Koyilagaratti. PCB Permission for operation & establishment of crusher is pending. Supporting documents for crushers includes: NOC from Village Panchayat. Conditionally accepted based on submission of all applicable permits to KRDCL before carrying out crushing operations.
3	License for use of explosive from the office of Explosives controller	Conditionally Fulfilled	Valid license to possess explosives, transport explosives and carry out blasting operations is pending. According to the concessionaire, application can be made after the approval of quarry license. Conditionally accepted based on submission of all applicable permits to KRDCL before using explosives.
4	Permission for drawing water from bore well / pond / river from Village Panchayat / Irrigation Department as applicable	Conditionally Fulfilled	Permission for drawing water from bore well from Village Panchayat and agreement with private land owner to supply the water from his own borewell is pending. Conditionally fulfilled subject to submission of such permits to KRDCL before drawing of water from any bore well/ pond for the project.
5	License for Inspector of factories or other competent authority for setting up Batching Plant	Conditionally Fulfilled	Permission from Village Panchayat and PCB have been received. Permission from Dept of Factory and Boiler is pending. Conditionally fulfilled subject to submission of such permits to KRDCL before the operations of Batching Plants.
6	Consent for Establishment and Operation of Asphalt Plant, WMM Plant and Concrete Batching Plant from State Pollution Control Board	Conditionally Fulfilled	Permission from Village Panchayat and PCB for establishment of Asphalt plant, WMM Plant and Concrete Batching Plant have been received. PCB permission for establishment of Asphalt plant, WMM Plant and Concrete Batching Plant is pending. Conditionally fulfilled subject to submission of Village Panchayat permission to KRDCL before the operations of Asphalt plant and WMM plant.

Appendix 3.28 - DMHTL: Summary of approval and licences (2/3)

Sr. No.	Approvals	Permit Status	Management Comments
7	Borrow Earth		
	i) Permission required from Village Panchayat and	Conditionally	Permission from Village Panchayat & Private land owner is pending.
	owner of the land in case of private land;	Fulfilled	Alternatively, concessionaire has applied for permission to tahsildar for sand quarry from the nearby
	·		canal area.
			Conditionally accepted; subject to submission of applicable permits before using the borrow area.
	ii) Permission from Local Municipalities and	Fulfilled	Concessionaire has obtained permission from Taluk Executive Magistrate, Received from Office of
	Development Authorities;		Tahsildar, Arakalgud Taluk.
			Accepted based on rationale provided by concessionaire, but subject to periodic verification by IE.
8	Permission of State Forest Department for cutting of	Fulfilled	Accepted; The same is responsibility of Authority subject to provision of clause 11.4 of CA.
9	trees, if any Ministry of Finance / RBI		
9	i) Approval for foreign investment and foreign loans, if	Fulfilled	Concessionaire has represented that there is no foreign investment in this project and no foreign
	required;	ruillieu	currency loans are proposed at this stage. In view of this no approval has been sought from RBI as none is
			required at this stage. We will seek approval of RBI if at all an external commercial borrowing is
			proposed in the future. Conditionally accepted, based on the rationale provided by the concessionaire.
			However, concessionaire shall have the responsibility of informing Authority and IE, and submitting
			required permits if foreign investments /foreign currency loan is proposed at any stage during
			concession period.
	ii) Approval for import of equipment and machinery for	Fulfilled	Concessionaire has represented that separate request for specific approval shall be obtained as and
	construction and operation, if required;		when machinery is actually purchased. Accepted; subject to periodic verification of the same by IE.
	iii) Exemption of Excise Duty on construction	Fulfilled	The concessionaire has requested for exemption of Excise duty . Conditionally Accepted, subject to
	materials, if required;		verification and certification of quantities & legitimacy by IE in due course.
10	Department of Telecommunication		
	i) Permission / clearance for setting up of wireless	Fulfilled	Concessionaire has represented that they don't propose to use wireless system. Hence, permission &
	system, if required;		clearance is not required. Accepted based on rationale provided by concessionaire. However,
			concessionaire shall have the sole responsibility of informing the Authority and submitting such permits
			if such systems are envisaged at any stage during concession period.
	ii) Clearance / permission for the use of optical fibre	Fulfilled	Concessionaire has represented that they don't propose to use optical fibre cables. Hence, permission
	cables of Department of Telecommunication, if		& clearance is not required. Accepted based on rationale provided by concessionaire. However,
	required;		concessionaire shall have the sole responsibility of informing the Authority and submitting such permits
			if such systems are envisaged
			at any stage during concession period.

Appendix 3.28 - DMHTL: Summary of approval and licences (3/3)

Sr. No.	Approvals	Permit Status	Management Comments
11	<u>Electricity</u>		
	i) Permission required from State Electricity Board	Conditionally	Permission from State Pollution Control Board and Permission from State Electricity Board (SEB) is
	(SEB) and Consent from State Pollution Control Board	Fulfilled	pending.
	for installation of Diesel Generator (DG);		Conditionally subject to submission of such permits to KRDCL before the installation of DG.
	ii) Permission for electrical connection, if power source	Fulfilled	Concessionaire has proposed that they will be using DG set.
	is available;		Accepted subject to periodic verification by IE on actual ground conditions during construction.
12	Sewage Lines and Water Mains		
	i) Permission from local Municipalities and	Fulfilled	Concessionaire has obtained permission from Taluk Executive Magistrate, Received from Office of
	Development Authorities		Tahsildar, Arakalgud Taluk.
			Accepted based on rationale provided by concessionaire, but subject to periodic verification by IE.
13	Any other permits or clearances required under	Fulfilled	Accepted subject to periodic verification by IE on actual ground conditions during construction.
	Applicable Laws		
14	Applicable Permits, as required, relating to	Fulfilled	Accepted subject to periodic verification by IE on actual ground conditions during construction.
	environmental protection and conservation shall have		
	been procured by the Authority as a Condition		
	Precedent.		

Appendix 3.29 - DHPTL: Summary of approval and licences (1/3)

I have been provided with the supplementary agreement entered with the Governor of Karnataka, which stated that all listed approvals therein are in place. It is to be noted that I was provided with only few documents (like NOC from Gram Panchayat for installation of crusher plant, mining of minor minerals establishment of camp and shed) to verify this permit status. However, SPV has received PCOD/COD and has also started receiving annuity payments.

Sr. No.	. Approvals	Permit Status	Comments
1	Permission for new quarries from Department of Mines and Geology, State Pollution Control Board, land conversion from State Revenue Department and District Administration. If mining area comes under forest land, permission from State Forest Department	Conditionally fulfilled	Concessionaire has identified two quarries for the project, i.e. (i) Hassan district (private quarry); (ii) Mysore district (government quarry). For Quarry 1 - Permission from Department of Mines & Geology and land conversion permission for development of quarry is pending with the District Commissioner. For Quarry 2 - Permission from Department of Mines & Geology for development of quarry is pending. Supporting documents so far received includes; Quarry 1 — NOC form the Village Panchayat, NOC obtained from the DCFO of Hassan. Quarry 2 — NOC from the Village Panchayat, NOC obtained from DCFO. Conditionally, accepted based on submission of all applicable permits to KRDCL before carrying out quarrying operations.
2	Permission of Village Panchayat and Pollution Control Board for and installation of crushers	Conditionally fulfilled	Concessionaire is installing new crushers in (i) Hassan district (private quarry); (ii) Mysore district (government quarry). Crusher 1 & 2: Permission from PCB is pending. Supporting documents for crusher 1 & 2 includes: NOC from Village Panchayat. Conditionally accepted based on submission of all applicable permits to KRDCL before carrying out crushing operations.
3	License for use of explosive from the office of Explosives controller	Conditionally Fulfilled	Valid license to possess explosives is pending Supporting documents so far received includes; License to transport explosives and Licensee to carry out blasting operations. Conditionally accepted based on submission of all applicable permits to KRDCL before using explosives.
4	Permission for drawing water from bore well / pond / river from Village Panchayat / Irrigation Department as applicable	Conditionally Fulfilled	Permission for drawing water from bore well from Village Panchayat and agreement with private land owner to supply the water from his own borewell is pending. Conditionally fulfilled subject to submission of such permits to KRDCL before drawing of water from any bore well/ pond for the project.
5	License for Inspector of factories or other competent authority for setting up Batching Plant	Conditionally Fulfilled	Permission from PCB, Permission from Village Panchayat, and Permission from Dept of Factory and Boiler are pending. Conditionally fulfilled subject to submission of such permits to KRDCL before the operations of Batching Plants.
6	Consent for Establishment and Operation of Asphalt Plant, WMM Plant and Concrete Batching Plant from State Pollution Control Board	Conditionally Fulfilled	Permission from PCB and Village Panchayat is pending for establishment and operations of Asphalt plant, WMM Plant and Concrete Batching Plant. Conditionally fulfilled subject to submission of Village Panchayat permission to KRDCL before the operations of Asphalt plant and WMM plant.

Appendix 3.29 - DHPTL: Summary of approval and licences (2/3)

Sr. No.	Approvals	Permit Status	Comments
7	Borrow Earth		
	i) Permission required from Village Panchayat and owner of the	Conditionally	Permission from Village Panchayat & Private land owner is pending.
	land in case of private land;	Fulfilled	Alternatively, concessionaire has applied for permission to tahsildar for sand quarry from the nearby canal area.
			Conditionally accepted; subject to submission of applicable permits before using the borrow area.
	ii) Permission from Local Municipalities and Development Authorities;	Fulfilled	Concessionaire has obtained permission from Taluk Executive Magistrate, Received from Office of Tahsildar, Arakalgud Taluk.
			Accepted based on rationale provided by concessionaire, but subject to periodic verification by IE.
8	Permission of State Forest Department for cutting of trees, if any	Fulfilled	Accepted; The same is responsibility of Authority subject to provision of clause 11.4 of CA.
9	Ministry of Finance / RBI		
	i) Approval for foreign investment and foreign loans, if required;	Fulfilled	Concessionaire has represented that there is no foreign investment in this project and no foreign currency loans are proposed at this stage. In view of this no approval has been sought from RBI as none is
			required at this stage. We will seek approval of RBI if at all an external commercial borrowing is proposed in the future. Conditionally accepted, based on the rationale provided by the concessionaire. However, concessionaire shall have the responsibility of informing Authority and IE, and submitting required permits if foreign investments /foreign currency loan is proposed at any stage during concession period.
	 ii) Approval for import of equipment and machinery for construction and operation, if required; 	Fulfilled	Concessionaire has represented that separate request for specific approval shall be obtained as and when machinery is actually purchased. Accepted; subject to periodic verification of the same by IE.
	iii) Exemption of Excise Duty on construction materials, if required;	Fulfilled	The concessionaire has requested for exemption of Excise duty. Conditionally Accepted, subject to verification and certification of quantities & legitimacy by IE in due course.
10	Department of Telecommunication		
	 i) Permission / clearance for setting up of wireless system, if required; 	Fulfilled	Concessionaire has represented that they don't propose to use wireless system. Hence, permission & clearance is not required. Accepted based on rationale provided by concessionaire. However, concessionaire shall have the sole responsibility of informing the Authority and submitting such permits if such systems are envisaged at any stage during concession period.
	ii) Clearance / permission for the use of optical fibre cables of Department of Telecommunication, if required;	Fulfilled	Concessionaire has represented that they don't propose to use optical fibre cables. Hence, permission & clearance is not required. Accepted based on rationale provided by concessionaire. However, concessionaire shall have the sole responsibility of informing the Authority and submitting such permits if such systems are envisaged at any stage during concession period.

Appendix 3.29 - DHPTL: Summary of approval and licences (3/3)

Sr. No.	Approvals	Permit Status	Comments			
11	<u>Electricity</u>					
	i) Permission required from State Electricity Board (SEB) and	Conditionally	Permission from State Electricity Board (SEB) and Consent from			
	Consent from State Pollution Control Board for installation of	Fulfilled	State Pollution Control Board for installation of Diesel Generator is pending.			
	Diesel Generator (DG);		Conditionally subject to submission of such permits to KRDCL before the installation of DG.			
	ii) Permission for electrical connection, if power source is	Fulfilled	Concessionaire has proposed that they will be using DG set.			
	available;		Accepted subject to periodic verification by IE on actual ground conditions during construction.			
12	Sewage Lines and Water Mains					
	i) Permission from local Municipalities and Development	Fulfilled	Concessionaire has obtained permission from Taluk Executive Magistrate, Received from Office of			
	Authorities		Tahsildar, Arakalgud Taluk.			
			Accepted based on rationale provided by concessionaire, but subject to periodic verification by IE.			
13	Any other permits or clearances required under Applicable Laws	Fulfilled	Accepted subject to periodic verification by IE on actual ground conditions during construction.			
14	Applicable Permits, as required, relating to environmental protection and conservation shall have been procured by the Authority as a Condition Precedent.	Fulfilled	Accepted subject to periodic verification by IE on actual ground conditions during construction.			

Appendix 3.30 - DHRTL: Summary of approval and licences (1/3)

I have been provided with the supplementary agreement entered with the Governor of Karnataka, which stated that all listed approvals therein are in place. It is to be noted that I was provided with only few documents (like NOC from Tehsildar, NOC from Gram Panchayat for installation of crusher plant, permission from KSPCB for construction of temporary camp and shed) to verify this permit status. However, SPV has received PCOD/COD and has also started receiving annuity payments.

Sr. No.	Approvals	Permit Status	Comments		
1	Permission for new quarries from Department of Mines and Geology, State Pollution Control Board, land conversion from State Revenue Department and District Administration. If mining area comes under forest land, permission from State Forest Department	Conditionally fulfilled	Concessionaire has identified 3 quarries for the project, i.e. (i) Hirebudihal (governme quarry); (ii) Hamsabhavi (private quarry); (iii) Kusagar (private quarry). Permission from Department of Mines & Geology and land conversion permission for development of quarry is pending with the District Commissioner. NOC form the Village Panchayat have been received, permission from PCB havering been received for Hamsabhavi quarry. Conditionally, accepted based on submission of all applicable permits to KRDCL before carrying out quarrying operations.		
2	Permission of Village Panchayat and Pollution Control Board for and installation of crushers	Conditionally fulfilled	Concessionaire is installing new crusher and a mobile crusher near Hamsabhavi. Permission from PCB is pending. Supporting documents for crusher 1 & 2 includes: NOC from Village Panchayat. Conditionally accepted based on submission of all applicable permits to KRDCL before carrying out crushing operations.		
3	License for use of explosive from the office of Explosives controller	Conditionally Fulfilled	Valid license to possess explosives, transport explosives and carry out blasting operations is pending. Conditionally accepted based on submission of all applicable permits to KRDCL before using explosives.		
4	Permission for drawing water from bore well / pond / river from Village Panchayat / Irrigation Department as applicable	Fulfilled	Agreement with private land owner to supply the water from his own borewell is received.		
5	License for Inspector of factories or other competent authority for setting up Batching Plant	Conditionally Fulfilled	Permission from PCB and Village Panchayat is received. Permission from Dept of Factory and Boiler is pending. Conditionally fulfilled subject to submission of such permits to KRDCL before the operations of Batching Plants.		
6	Consent for Establishment and Operation of Asphalt Plant, WMM Plant and Concrete Batching Plant from State Pollution Control Board	Fulfilled	Permission from PCB and Village Panchayat for establishment and operations of Asphalt plant, WMM Plant and Concrete Batching Plant have been received.		

Appendix 3.30 - DHRTL: Summary of approval and licences (2/3)

Sr. No.	Approvals	Permit Status	Comments
7	Borrow Earth		
	i) Permission required from Village Panchayat and owner of the land in case of private land;	Conditionally Fulfilled	Permission from Village Panchayat & Private land owner is pending. Alternatively, concessionaire has applied for permission to tahsildar for sand quarry from the nearby canal area. Conditionally accepted; subject to submission of applicable permits before using the borrow area.
	ii) Permission from Local Municipalities and Development Authorities;	Fulfilled	Concessionaire has obtained permission from Taluk Executive Magistrate, Received from Office of Tahsildar, Arakalgud Taluk. Accepted based on rationale provided by concessionaire, but subject to periodic verification by IE.
8	Permission of State Forest Department for cutting of trees, if any	Fulfilled	Accepted; The same is responsibility of Authority subject to provision of clause 11.4 of CA.
9	Ministry of Finance / RBI		
	i) Approval for foreign investment and foreign loans, if required;	Fulfilled	Concessionaire has represented that there is no foreign investment in this project and no foreign currency loans are proposed at this stage. In view of this no approval has been sought from RBI as none is required at this stage. We will seek approval of RBI if at all an external commercial borrowing is proposed in the future. Conditionally accepted, based on the rationale provided by the concessionaire. However, concessionaire shall have the responsibility of informing Authority and IE, and submitting required permits if foreign investments /foreign currency loan is proposed at any stage during concession period.
	ii) Approval for import of equipment and machinery for construction and operation, if required;	Fulfilled	Concessionaire has represented that separate request for specific approval shall be obtained as and when machinery is actually purchased. Accepted; subject to periodic verification of the same by IE.
	iii) Exemption of Excise Duty on construction materials, if required;	Fulfilled	The concessionaire has requested for exemption of Excise duty. Conditionally Accepted, subject to verification and certification of quantities & legitimacy by IE in due course.
10	Department of Telecommunication		
	 i) Permission / clearance for setting up of wireless system, if required; 	Fulfilled	Concessionaire has represented that they don't propose to use wireless system. Hence, permission & clearance is not required. Accepted based on rationale provided by concessionaire. However, concessionaire shall have the sole responsibility of informing the Authority and submitting such permits if such systems are envisaged at any stage during concession period.
	ii) Clearance / permission for the use of optical fibre cables of Department of Telecommunication, if required;	Fulfilled	Concessionaire has represented that they don't propose to use optical fibre cables. Hence, permission & clearance is not required. Accepted based on rationale provided by concessionaire. However, concessionaire shall have the sole responsibility of informing the Authority and submitting such permits if such systems are envisaged at any stage during concession period.

Appendix 3.30 - DHRTL: Summary of approval and licences (3/3)

Sr. No.	Approvals	Permit Status	Comments
11	Electricity		
	i) Permission required from State Electricity Board	Conditionally	Permission from State Pollution Control Board for installation of Diesel Generator is
	(SEB) and Consent from State Pollution Control	Fulfilled	received.
	Board for installation of Diesel Generator (DG);		Permission from State Electricity Board (SEB) is pending.
			Conditionally subject to submission of such permits to KRDCL before the installation of DG.
	ii) Permission for electrical connection, if power	Fulfilled	Concessionaire has proposed that they will be using DG set.
	source is available;		Accepted subject to periodic verification by IE on actual ground conditions during construction.
12	Sewage Lines and Water Mains		
	 i) Permission from local Municipalities and Development Authorities 	Fulfilled	Concessionaire has obtained permission from Taluk Executive Magistrate, Received from Office of Tahsildar, Arakalgud Taluk.
			Accepted based on rationale provided by concessionaire, but subject to periodic verification by IE.
13	Any other permits or clearances required under Applicable Laws	Fulfilled	Accepted subject to periodic verification by IE on actual ground conditions during construction.
14	Applicable Permits, as required, relating to environmental protection and conservation shall have been procured by the Authority as a	Fulfilled	Accepted subject to periodic verification by IE on actual ground conditions during construction.
	Condition Precedent.		

Appendix 3.31 – JDTL: Summary of approval and licences (1/2)

Sr. No.	Approvals	Date of Issue	Validity	Issuing Authority
1	Other permits / clearances			
	Temporary permit and environmental clearance for soil excavation - Awan	9-Mar-17	-	District Environment Impact Assessment Authority
	Temporary permit and environmental clearance for soil excavation - Ladpur	9-Mar-17	-	District Environment Impact Assessment Authority
	Temporary permit and environmental clearance for soil excavation - Pagara	15-Jun-17	-	District Environment Impact Assessment Authority
2	Permission of State government for drawing water from river/reservoir			
	Water Permission	10-Jun-16	09-Jun-18	Office of Executive Engineer, Water Resource Division, Raghogarh
				Guna
3	Clearing of Pollution control board for Stone Crusher, DLC, RMC			
	Consent to Establish - setting up of industrial plant/activities at village Gader	3-Jun-16	2-Jun-21	M.P. Pollution Control Board - Guna
	Consent to operate - Stone Boulder	14-Feb-17	21-Apr-18	M.P. Pollution Control Board - Guna
	Consent to operate - RMC, Hot Mix, Stone Gitti, WMM	26-Sep-16	31-Jul-17	M.P. Pollution Control Board - Guna
4	Permission of Village Panchayat and Pollution control board for			
	installation of crushers, shed and camp			
	NOC from Village Panchayat	16-Apr-16	-	Gram Panchayat - Khejda Kalan
	NOC from Village Panchayat	28-Jan-17	-	Gram Panchayat - Raghogarh
5	Labour License			
	Labour License (400 workers)	11-Jul-16	10-Jul-17	GOI, Ministry of Labour and Employment

Appendix 3.31 – JDTL: Summary of approval and licences (2/2)

No.	. Approvals	Date of Issue	Validity	Issuing Authority
	Permission of the State Government for extraction of boulders from			
	<u>quarry</u>			
	Approval for temporary excavation of stone	22-Apr-16	-	Office of the Collector (Minerals), Guna District
	Temporary license for Stone/Ballast Excavation - Awan	20-Apr-17	-	Office of the Collector (Minerals), Guna District
	Temporary license for Stone/Ballast Excavation - Borkheda	20-Apr-17	-	Office of the Collector (Minerals), Guna District
	Temporary license for Stone/Ballast Excavation - Khejda	20-Apr-17	-	Office of the Collector (Minerals), Guna District
	Temporary license for Stone/Ballast Excavation - Ladpur	20-Apr-17	-	Office of the Collector (Minerals), Guna District
	Temporary license for Stone/Ballast Excavation - Pagara	16-Jun-17	-	Office of the Collector (Minerals), Guna District
	Temporary license for Stone/Ballast Excavation - Ramdi	16-Jun-17	-	Office of the Collector (Minerals), Guna District
	NOC for soil excavation	24-May-17	-	Office of the Collector (Minerals), Guna District
	NOC for soil excavation	26-Jan-17	-	Gram Panchayat, Awan
	NOC for stone quarrying	-	-	Gram Panchayat, Panj
	Transportation Permission of stone and soil - Raghogarh	26-Jan-17	-	Gram Panchayat - Raghogarh
	Transportation Permission of stone - Panj	26-Jan-17	-	Gram Panchayat - Panj
	Transportation Permission of stone - Hazratpur	3-May-17	2 months	Office of the Collector (Minerals), Guna District
	Transportation Permission of stone - Borkheda	24-May-17	2 months	Office of the Collector (Minerals), Guna District
	Transportation Permission of stone - Awan	13-Feb-17	2 months	Office of the Collector (Minerals), Guna District
	Transportation Permission of stone - Soti	13-Feb-17	2 months	Office of the Collector (Minerals), Guna District
	Transportation Permission of stone - Borkheda	30-Mar-17	2 months	Office of the Collector (Minerals), Guna District
	Transportation Permission of stone - Sujal Garh	22-Apr-17	2 months	Office of the Collector (Minerals), Guna District
7	License for use of explosives			
	Blasters certificate of competency to Rajbeer Singh restricting to mines having opencast workings only.	1-May-15	-	Board of Mining Examinations, govt. of India
	License is granted to M/s Pitambra Explosive which is valid for nitrate mixture, safety fuse, detonating fuse, detonators.	1-Jan-14	31-Mar-19	Petroleum and Explosives Safety Organisation, Govt. of India
	License is granted to M/s Pitambra Explosive which is valid for nitrate mixture, safety fuse, detonating fuse, detonators.	15-Jan-14	31-Mar-18	Petroleum and Explosives Safety Organisation, Govt. of India
	License is granted to M/s Pitambra Explosive which is valid for nitrate mixture, safety fuse, detonating fuse, detonators.	7-Apr-16	31-Mar-21	Petroleum and Explosives Safety Organisation, Govt. of India

Appendix 3.32 – SUIPL: Summary of approval and licences

Sr. No.	Approvals	Date of Issue	Validity	Issuing Authority
1	Permission of state government for cutting of			
	<u>trees</u>			
	Permission for cutting tress for obstruction in the	3-Jan-08	-	Additional Collector, Mansaur
	widening of the route			

Appendix 4A – Summary of Arbitration Matters (1/4)

Sr. No	SPV	Initiated by	Against	Pending Before	Details of the case	Amount Involved (INR Million)
1	DHPTL	DBL Hassan Periyapatna Toll ways Limited	Karnataka Road Development Corporation Limited	Dispute Resolution Board (DRB)	Background of the case: Notice of invoking Arbitration under clause 44.1.1 of the Concession Agreement dated 16 December 2015 was sent by the SPV on 17 September 2019 for adjudication of the dispute due to numerous/delays/omissions/breaches on part of Authority such as Authority's failure in handing over of encumbrance free ROW, delay in release of performance security, withholding of and deductions from annuity payments, withholding from lump sump payment, deduction of labour welfare fund from Annuity Payment, delay in payment of bonus, damages for occurrence of unusual floods, restoration charges of damages caused by external agencies for laying new utility and others losses were inflicted on the Concessionaire.	
					<u>Current Status:</u> DBL Hassan Periyapatna Tollways Limited (Claimant) has submitted Statement of Rejoinder before DRB on 05.04.2022	
2	DHRTL	DBL Hirekerur Ranibenur Toll ways Limited	Karnataka Road Development Corporation Limited	Dispute Resolution Board (DRB)	Background of the case: Notice of invoking Arbitration under clause 44.1 of the Concession Agreement dated 16 December 2015 was sent by the SPV on 18 August 2020 for adjudication of the dispute due to numerous/delays/omissions/breaches on part of Authority such as Authority's failure in handing over of encumbrance free ROW, delay in release of performance security, withholding of and deductions from annuity payments, withholding from lump sump payment, deduction of labour welfare fund from Annuity Payment, delay in payment of bonus, damages for occurrence of unusual floods, restoration charges of damages caused by external agencies for laying new utility and others losses were inflicted on the Concessionaire.	
					<u>Current Status:</u> DBL Hirekerur Ranibenur Tollways Limited (Claimant) has submitted Statement of Rejoinder before DRB on 05-02-2022	
3	DMHTL	DBL Mundargi Harpanhalli Toll ways Limited	Karnataka Road Development Corporation Limited	Dispute Resolution Board (DRB)	Background of the case: Notice of invoking Arbitration under clause 44.1 of the Concession Agreement dated 16 December 2015 was sent by the SPV on 18 August 2020 for adjudication of the dispute due to numerous/delays/omissions/breaches on part of Authority such as Authority's failure in handing over of encumbrance free ROW, delay in release of performance security, withholding of and deductions from annuity payments, withholding from lump sump payment, deduction of labour welfare fund from Annuity Payment, delay in payment of bonus, damages for occurrence of unusual floods, restoration charges of damages caused by external agencies for laying new utility and others losses were inflicted on the Concessionaire.	70.5
					Current Status: synopsis of oral arguments of claim is submitted by the Claimant to the DRB on 05.04.2022.	

Appendix 4A – Summary of Arbitration Matters (2/4)

r. No	SPV	Initiated by	Against	Pending Before	Details of the case	Amount Involved (INR Million)
4	DLSHL	DBL Lucknow- Sultanpur Highways Limited	National Highway Authority of India	Mediator/Conciliator	Background of the case: Notice of Dispute dated 23 June 2016 was sent by the SPV under clause 38.1 of the Concession Agreement dated 24 October 2016 and request to initiate the Conciliation procedure in accordance with the procedure laid down under clause 38.2 in respect of the claims due to delay in execution of Concession Agreement and declaration of Appointed Date, delay in fulfilment of conditions precedent, failure of Authority to provide encumbrance free ROW, delay in payment of Annuity, Bonus and Milestone payments, claim under change in law due to GST, claims due to Change of Scope and deductions from MPC's.	103.40
					Current Status: Settlement Agreement signed on 01.09.2022 (copy attached).	
5	DTAHL	DBL Tuljapur-Ausa Highways Limited	National Highway Authority of India	Mediator/Conciliator	Background of the case: Notice of Dispute under Clause 38.1 of the Concession Agreement dated 01 May 2017 was sent by the SPV on 18 March 2020 and request to initiate the Conciliation procedure in accordance with the procedure laid down under Clause 38.2 for claims was made due to delay in execution of Concession Agreement and declaration of Appointed Date, failure of Authority to provide encumbrance free ROW, Payment of Annuity, Bonus and Milestone payments as per revised bid Project cost, delay in release of milestone payment, delay in release of bonus payment, arbitrary de-scoping of avenue plantation work, Change of Scope, Arbitrary deductions made from Annuity payments.	1191.60
					<u>Current Status:</u> The Concessionaire is intending to invoke Arbitration as per the provisions of Article-38 of Concession Agreement approximately by the second week of May-2023.	
6	JDTL	Jalpa Devi Toll ways Limited	National Highway Authority of India	Mediator/Conciliator	Background of the case: Notice of Dispute under Clause 44.1.1 of the Concession Agreement dated 21 September 2015 was sent by the SPV on 28 November 2020 and request to initiate the procedure in accordance with the procedure laid down under Clause 44.2 for claims was made due to delay in execution of Concession Agreement, delay in providing encumbrance free ROW, Change of Scope, Change in Law and imposition of GST.	447.10
					Current Status: Settlement talks are continuing with NHAI.	
7	DMSTL	Madhya Pradesh Road Development Corporation	M/s DBL Mundi-Sanawad Tollways Ltd.	District & Sessions Court Bhopal	Background of the case: Concessionaire has claimed that there was an incorrect declaration of the appointed date by the Authority which resulted into revised payment of bonus and accordingly, damages under Clause. 4.2,10.3.2 and Clause 10.3.4, payment of damages due to non handing over of ROW i.e. claim for idling of resources. The Award was issued on 13 November 2015. Filed an application for Execution of Award in the District Court on 29 March 2016.	
					Current Status: The proceedings are pending in the court and the next hearing date is 04 July 2023.	
8	DMYHPL	DBL Mahagaon Yavatmal Highways Private Limited	National Highway Authority of India	Mediator/Conciliator	Background of the case: Notice of Dispute under Clause 38.1 of the concession agreement dated 09.06.2017 and request to initiate the Conciliation procedure in accordance with the procedure laid down under Clause 38.2 claims due to Delay in execution of concession agreement and declaration of appointed date, failure of Authority to provide encumbrance free ROW, Pyament of Annuity, Bonus and Milestone payments as per revised bid Project cost.	1440
					<u>Current Status</u> : The Concessionaire is intending to invoke Arbitration as per the provisions of Article-38 of Concession Agreement approximately by the second week of May-2023.	

Appendix 4A – Summary of Arbitration Matters (3/4)

Sr. No	SPV	Initiated by	Against	Pending Before	Details of the case	Amount Involved (INR Million)
9	DYWHPL	DBL Yavatmal Wardha Highways Private Limited	National Highway Authority of India	Mediator/Conciliator	Background of the case: Notice of Dispute under Clause 38.1 of the concession agreement dated 09.06.2017 and request to initiate the Conciliation procedure in accordance with the procedure laid down under Clause 38.2 claims due to Delay in execution of concession agreement and declaration of appointed date, failure of Authority to provide encumbrance free ROW, Pyament of Annuity, Bonus and Milestone payments as per revised bid Project cost.	620.50
					<u>Current Status:</u> The Concessionaire is intending to invoke Arbitration as per the provisions of Article-38 of Concession Agreement approximately by the second week of May-2023.	
10	DWBHPL	DBL Wardha Butibori Highways Private Limited	National Highway Authority of India	Mediator/Conciliator	Background of the case: Notice of Dispute under Clause 38.1 of the concession agreement dated 09.06.2017 and request to initiate the Conciliation procedure in accordance with the procedure laid down under Clause 38.2 claims due to Delay in execution of concession agreement and declaration of appointed date, failure of Authority to provide encumbrance free ROW, Pyament of Annuity, Bonus and Milestone payments as per revised bid Project.	443.40
					<u>Current Status:</u> The Concessionaire is intending to invoke Arbitration as per the provisions of Article-38 of Concession Agreement approximately by the second week of May-2023.	
11	Sitamau	DBL Sitamau- Suwasara Tollways Ltd	Madhya Pradesh Road Development Corporation	District & Sessions Court Bhopal	Background of the case: The Claimant submitted its claim for the loss of revenue due to shifting of Toll Plaza from KM 19+600 to KM 4+500 KM and another claim on account of cost of construction of new Toll Plaza at the location KM 4+500KM. With regard to Claim 1, the Respondent submitted that the claim is overvalued and is not maintainable because the Respondent never stopped toll collection at KM 4+500. The issues in the Arbitration were as follows: 1) Whether the Claimant is entitled to decide the location of Toll Plaza as per Concession Agreement? 2) & 3) Whether the shifting of Toll Plaza, as envisaged by the Claimant, is permissible as per the provisions of Concession Agreement? and whether the Claimant is entitled to shift the Toll Plaza from KM 4+500 to KM 19+600? In the light of the above issues, the Award by Arbitrators was issued on 20 March 2015 wherein the Arbitrator concluded that the claims submitted by the Claimant are baseless, on wrong assumptions, not supported by any conclusive documents and against the provisions of Concession Agreement and hence, all the claims are rejected except the avoidable expenditure incurred by the Claimant to some extent for construction of two Toll Plazas instead of one. Also, the Arbitrators allowed the Claimant to collect Toll for an extended period of 180 days over and above the period to which he is already entitled to collect but no clarified that no annuity shall be payable on account of extension in the period of Toll Collection. The Claimant not satisfied with the decision of the Arbitration filed an appeal to challenge the award in District Court on 17 June.2015.	
					Current Status: The matter is currently pending and the next hearing date is 07 July 2023.	
12	Sitamau	Madhya Pradesh Road Development Corporation		District & Sessions Court Bhopal	Background of the case: With regards to the above mentioned stand taken by the Arbitrators wherein the Respondent (i.e. DBL Sitamau-Suwasara Tollways Ltd.) is entitled for compensation of cost of construction of new Toll and also for collection of Toll for the extended period of 180 days was challenged by the Petitioner (i.e. Madhya Pradesh Road Development Corporation) by an application. The Petitioner said that once the Learned Arbitral Tribunal accepted that the Respondent had no right to shift the Plaza then the cost of construction expanded by the Respondent became illegal and hence right to get compensation of illegal act is against the law of the land and public policy of India. Also the Petitioner said that as per the Concession Agreement, the extension of toll collection period can be provided only in case of any force majeure subsist and by which the Concessionaire is unable to collect the fee which is not the case in this plea. Hence award for extension of 180 days is against the provisions of Concession Agreement. Therefore, the Petitioner prayed that the portion of the award by which period of toll is extended by 180 days is liable to be quashed with cost throughout.	
					Current Status: The matter is currently pending and the next hearing date is 07 July 2023.	

Appendix 4A – Summary of Arbitration Matters (4/4)

Sr. No	SPV	Initiated by	Against	Pending Before	Details of the case
13	DMSTL	M/s DBL Mundi Sanawad Toll ways Ltd	M.P.Road Development Corporation Ltd.	Distrit Court	Background of the case: DBL filed the claim amounting to Rs 7.21 Cr on account of Appointed Date declared by the Authority without fulfilling the condition precedents as envisaged in Clause 4.1.2., damages due delay in handing over of vacant ROW within stipulated time and idling of manpower and machinery. Arbitral Tribunal passed the award in favour of DBL amounting to Rs. 5.22 Cr + interest. Application for execution of award is filed by the DBL.
					<u>Current Status:</u> Currently pending for payment of stamp duty. Next Date of hearing 05th July 2023
14	DUNTL	M.P.Road Development Corporation Ltd.	M/s DBL Uchera Naagod Toll ways	Distrit Court	Background of the case: DBL filed claims pertaining to non handing of vacant ROW, Maintenance cost during development period, COS, delay in fulfilment of condition precedent amounting to Rs 13.85. Award issued by the tribunal in favour of DBL amounting to Rs. 7.88 Cr. Application challenging award in favour of DBL was filed by the MPRDC.
					<u>Current Status:</u> Currently there is no development in the case, only court hearings are pursuing. Next date of hearing 03rd July 2023
15	DUNTL	M/s DBL Uchera Naagod Toll ways Limited	M.P.Road Development Corporation Ltd.	Distrit Court	<u>Background</u> of the <u>case</u> : DBL filed claims pertaining to non handing of vacant ROW, Maintenance cost during development period, COS, delay in fulfilment of condition precedent amounting to Rs 13.85. Award issued by the tribunal in favour of DBL amounting to Rs. 7.88 Cr. Application for execution is filed in the District Court.
					<u>Current Status:</u> Currently there is no development in the case, only court hearings are pursuing. Next date of hearing 03rd July 2023
16	DSSTL	M/s DBL Silwani Sultanganj Toll ways Ltd.	M.P.Road Development Corporation Ltd.	Distrit Court	Background of the case: DBL filed the claim of Rs. 15.81 Cr.regarding payment of Bonus and Annuity Payment from 1st COD. Arbitration Tribunal rejected the claims of DBL and passed the Award issued on 10.8.2016 which was in favour of MPRDC. Challenge of award filed by DBL on 9.12.2016 in District Court.
					<u>Current Status:</u> Currently there is no development in the case, only court hearings are pursuing.
17	DBSTL	M/s DBL Betul Sarni Toll ways Limited	M.P.Road Development Corporation Ltd.	Madhyastham Adhikaran	<u>Background of the case:</u> Non availability of working ROW, non fulfillment of Condition Precedent, discrepancy in payment of Annuty and Bonus, discrepancy in payment of IE remuneration and change in composition of Pavement crust from CTB layer conventional method and interest. DBL claim 67.71 Cr.
					Current Status: Submission of Affidavit. Next date of hearing 12th May 2023
18	STNTL	M/s DBL Tikamgarh Nowgaon Toll ways	M.P.Road Development Corporation Ltd.	Madhyastham Adhikaran	Background of the case: Change of composition of pavement crust from CTB layer to conventional method and interest. DBL claim amount 13.95 Cr.
		Limited			<u>Current Status:</u> For consideration of the petitioners (DBL) affidavit to prove the remaining denied documents. Next date of hearing 18th May 2023

Appendix 4B - Summary of Tax Assessments

The Investment Manager informed us that all the below open matters are pending at Assessing Officer level. None of the matters are pending at CIT (A), ITAT, High Court or Supreme Court level. The Investment Manager also informed us that as per SASHA, DBL would indemnify the SPVs against any financial losses suffered or incurred in connection with any pending or threatened claims against the SPVs for eight (8) years.

Sr. No.	SPV Name	AY	Current Status	Date of document submitted to IT Authority
1	DBL Kalmath Zarap Highways Limited	2020-21	Reply u/s 143-2, 142-1 Submitted & 92CA-2	18/08/2021,25/01/2022 & 25/02/2022
2	DBL Tuljapur Ausa Highways Limited	2020-21	Reply u/s 143-2, 142-1 Submitted & 92CA-2	13/08/2021,15/01/2022 ,28/02/2022 & 23/08/2022

<<End of Report>>